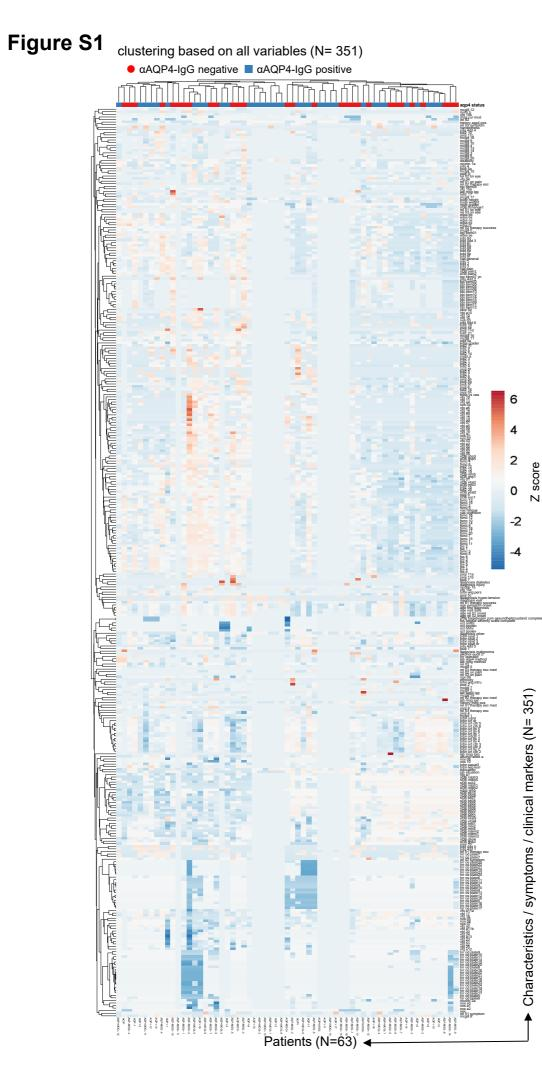
# SUPPLEMENTAL MATERIAL

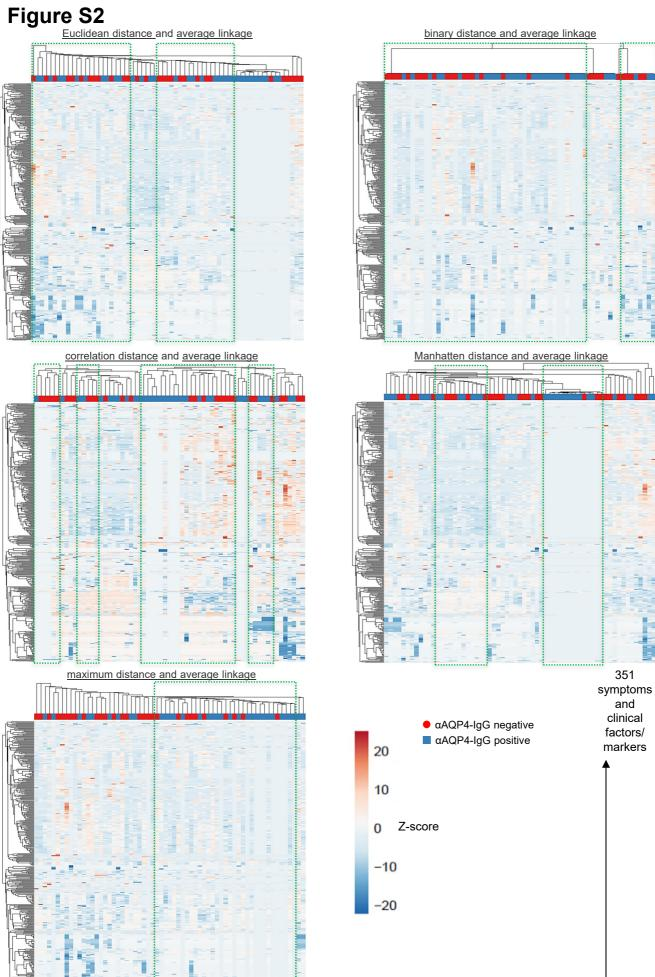


# Figure S1. The anti-aquaporin 4 (AQP4)-IgG status does not define a subgroup that would be detectable in heatmap-based clustering analyses.

The same data sets as in Figure 1B and 2B were used to perform calculations based on phylogenetic clustering analyses using a heatmap, but all variables were named on the Y-axis.

Patients with Neuromyelitis optica spectrum disorder (NMOSD; N=63; X-axis) were clustered in columns using <u>correlation distance</u> and <u>average linkage</u> based on up to 351 symptoms and clinical markers (in rows, presented on the Y-axis). <u>Unit variance scaling</u> is applied to the symptoms and the clinical markers. On top of the rows, anti-AQP4 status is shown.

As before, no difference based on anti-AQP4-IgG status were identifiable.



patients 🗲

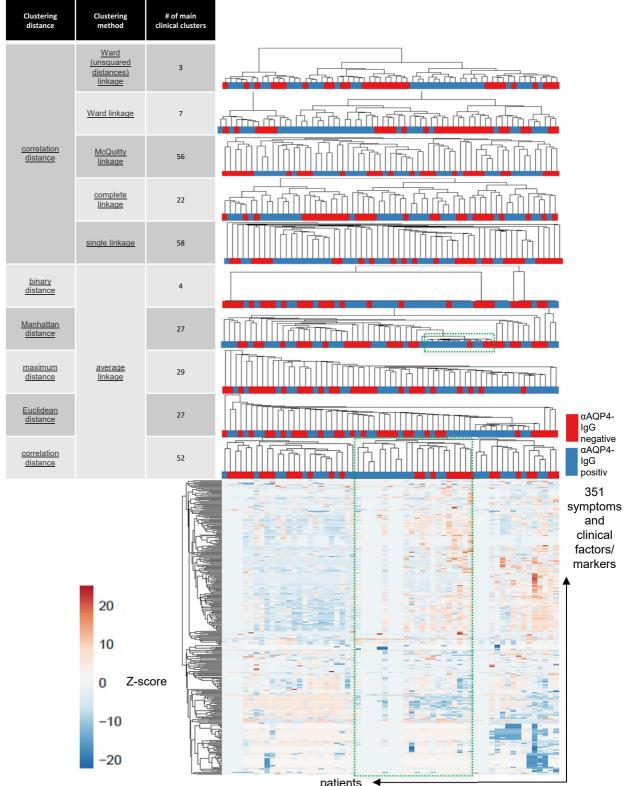
Figure S2. The anti-aquaporin 4 (AQP4)-IgG status does not define a subgroup that would be detectable in heatmap-based clustering analyses independent of clustering method.

The same data sets as in Figure 1B, 2B and S1 were used to perform calculations based on phylogenetic clustering analyses using a heatmap.

Patients with Neuromyelitis optica spectrum disorder (NMOSD; N=63; X-axis) were clustered in columns using <u>average linkage</u> based on up to 351 symptoms and clinical markers (in rows, presented on the Y-axis), but five <u>different distance</u> settings (Euclidean, binary, correlation, Manhattan and maximum distance) were tested. <u>Unit variance scaling</u> is again applied to the symptoms and the clinical markers. On top of the rows, anti-AQP4 status is shown.

As before, no difference based on anti-AQP4-IgG status were identifiable.

# Figure S3



patients

Figure S3. The anti-aquaporin 4 (AQP4)-IgG status does not define a subgroup that would be detectable in heatmap-based clustering analyses independent of clustering method.

We used the same data as in Fig S2, but in addition to <u>different distance</u> settings, we now also tested <u>different linkage</u> settings and show the respective cladograms on top of a heatmap, generated with correlation distance and average linkage settings. We again used our full set of 351 symptoms and clinical markers (in rows, presented on the Y-axis) and clustered our patients with Neuromyelitis optica spectrum disorder (NMOSD; N=63; X-axis).

Below each cladogram, anti-AQP4 status is shown. As before, no difference based on anti-AQP4-IgG status were identifiable.

# Figure S4

Clustering distance	Clustering method	# of main clinical clusters	
	<u>Ward</u> (unsquared distances) linkage	3	
	Ward linkage	6	
correlation distance	<u>McQuitty</u> linkage	57	
	<u>complete</u> <u>linkage</u>	21	
	single linkage	61	
binary distance		2	
Canberra distance		not possible	
<u>Manhattan</u> distance	average	40	
<u>maximum</u> distance	linkage	19	
<u>Euclidean</u> <u>distance</u>		52	
correlation distance		40	
20 10	-score 47 symptom and clinical factors/ markers	, [	
patients			

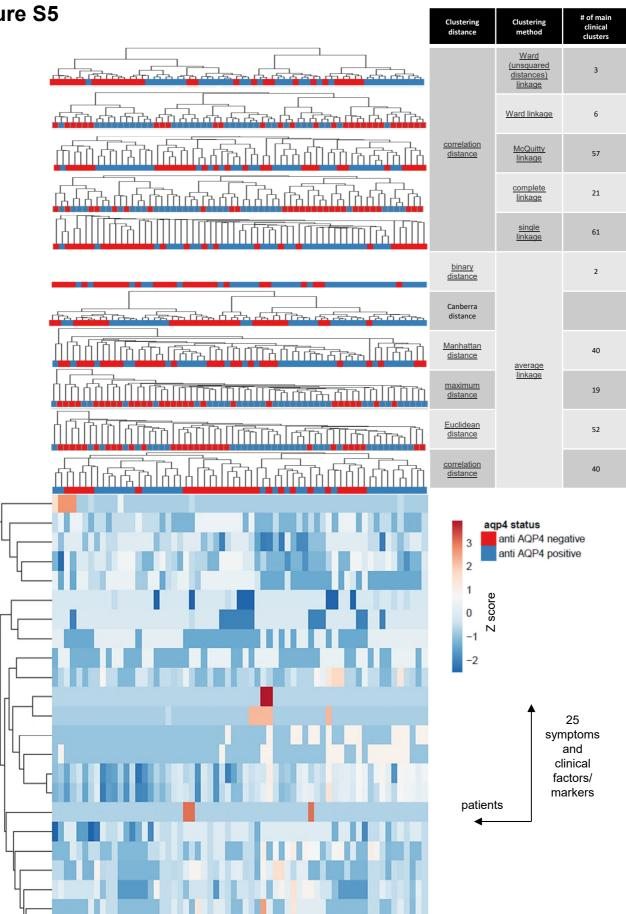
Figure S4. The anti-aquaporin 4 (AQP4)-IgG status does not define a subgroup that would be detectable in heatmap-based clustering analyses using a reduced number of variables and independent of clustering method.

We used a reduced data set of 47 key variables, which was generated by removing the more extensive clinical score details that deeply investigated single symptom areas (such as eye, psyche, detailed characteristics of pain etc.). These remaining 47 variables contained the most important measurements about disease severity, relapse rate, disability, EDSS score etc.

As in Fig S3 we tested again <u>different distance</u> and <u>different linkage</u> settings, the respective cladograms are shown on top of a heatmap, generated with correlation distance and average linkage settings based on the 47 variables (in rows, presented on the Y-axis).

Below each cladogram, anti-AQP4 status is shown. As before, no clear clustering based on anti-AQP4-IgG status were identifiable.

# Figure S5



#### Figure S5. The anti-aquaporin 4 (AQP4)-IgG status does not define a subgroup that would be detectable in heatmap-based clustering analyses using a reduced number of variables and independent of clustering method.

We used a further reduced data set of 25 key variables as in Fig. S4 by removing variables dealing with the relapses of the patients. These remaining 25 variables therefore contained the most important measurements about disease severity, disability, EDSS score etc. at the first clinical visit, the baseline status of the patients. As in Fig S4 we tested again <u>different distance</u> and <u>different linkage</u> settings, the respective cladograms are again shown on top of a heatmap, generated with correlation distance and average linkage settings based on the 25 variables (in rows, presented on the Y-axis).

Below each cladogram, anti-AQP4 status is shown. As before, no clear clustering based on anti-AQP4-IgG status were identifiable.

# Figure S6

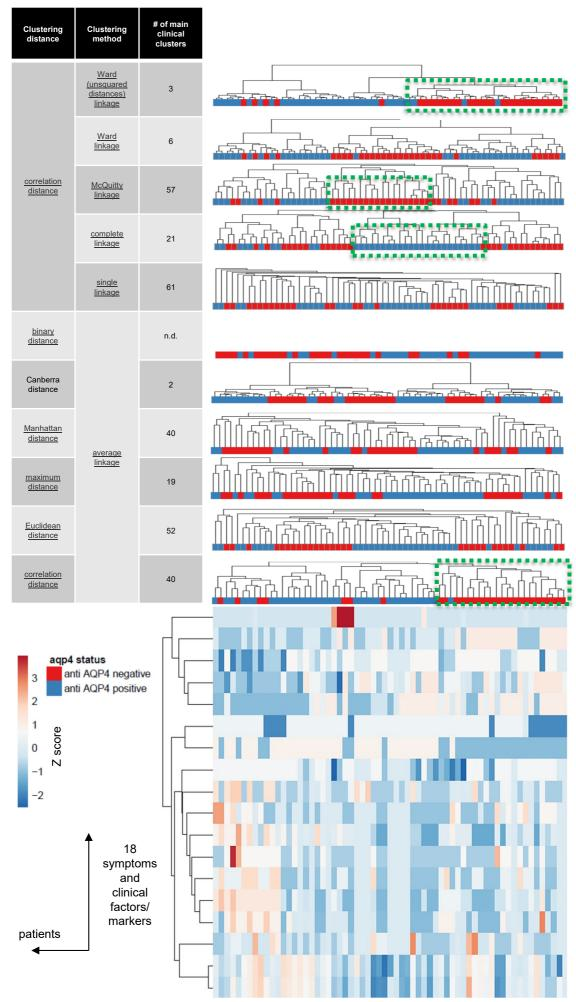


Figure S6. The anti-aquaporin 4 (AQP4)-IgG status does not define a subgroup that would be detectable in heatmap-based clustering analyses using a minimal number of variables and independent of clustering method.

We used a further reduced data set of 18 key variables as in Fig. S5 by further removing variables dealing with additional other diagnosis of the patients. These remaining 18 variables therefore contained only some measurements about disease severity, disability, EDSS score etc. at the first clinical visit only (the baseline status) of the patients and consist mainly of biographic information.

As in Fig S5 we tested again <u>different distance</u> and <u>different linkage</u> settings, the respective cladograms are again shown on top of a heatmap, generated with correlation distance and average linkage settings based on the 18 variables (in rows, presented on the Y-axis).

Below each cladogram, anti-AQP4 status is shown. As before, no clear clustering based on anti-AQP4-IgG status were identifiable. However, a certain degree of subgroups correlating with anti-AQP4 status are formed now with certain settings. Such as in the lowest cladogram where anti-AQP4 negative patients form a subgroup on the right side of the heatmap, the positives on the left side.

However, this clustering is mainly based on biographic variables and the previous history of anti-MOG-IgG.

Those patients with a higher education level, a better job situation such as full-time employment and with previously singular positive reports of anti-MOG-IgG are clustered on the right, the anti-AQP4 negative side. Therefore, these results seem to be an artificial finding due to a selection bias which got impact if the number of variables, especially disease relevant markers, is reduced too far.

The more severely ill patients (here N=12) with high EDSS subscores are clustered on the very left and have still mixed anti-AQP4 status.

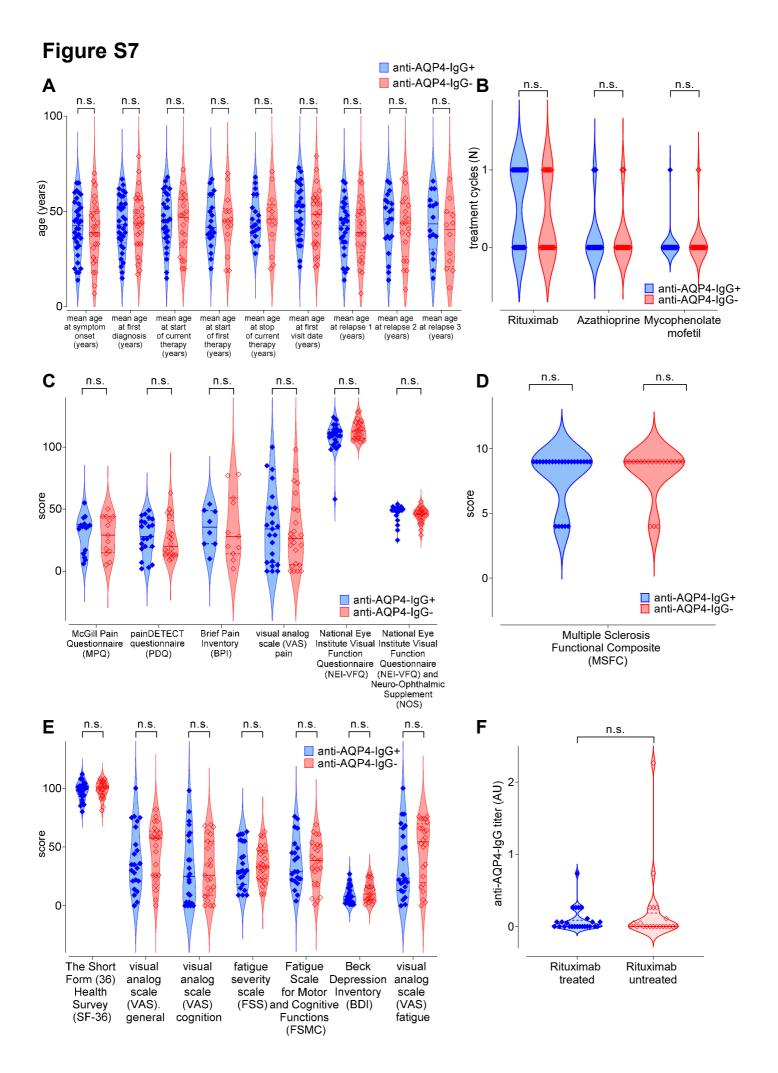


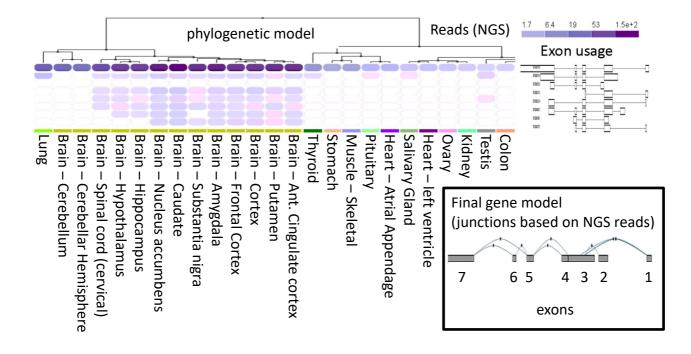
Figure S7. A positive anti-aquaporin 4 (AQP4)-IgG status is not associated with disease history, age at relapses, treatment plans, nor with pain or with visual function, functional, fatigue and psychometric score results. Rituximab treatment does not alter anti-AQP4-IgG titer.

Anti-aquaporin 4 (AQP4)-IgG status did not correlate with age of symptom onset, diagnosis, treatment trial start and stop ages nor did it correlate with the age at the first three relapses (A). Anti-aquaporin 4 (AQP4)-IgG status also did not correlate with the usage of immunomodulatory therapy (B).

There were no detectable differences related to the anti-aquaporin 4 (AQP4)-IgG status in scores assesing pain and visual function (C), nor in the major functional score MSFC testing disability (D) or in general health and psychometric scores (E).

The Anti-aquaporin 4 (AQP4)-IgG titer (determined with the second and third visit) of the patients did also not change after patients have been treated with the B cell targeting drug rituximab during their initial, first major episode of disease activity (F). The second and third visit was approx. one and two years after the baseline visit and patients had mostly received a full treatment regime with rituximab for six months or longer. The majority of patients had a clear clinical benefit from the treatment, which also did not correlate with anti-aquaporin 4 (AQP4)-IgG status (not shown).

# Figure S8



# Figure S8. Expression data for all AQP4 isoforms shows a broad expression of the main transcript outside the CNS.

There are eight known transcripts of AQP4 which represent different isoforms on the protein level. Here the expression strength of the all eight manuscripts is shown, the first one is highest expressed also in lung (higher as in the CNS on protein level due to longer half-life, not shown), the whole CNS including SC as well as in the thyroid, GI system and other organs. There are CNS specific transcripts 4-8 which have a different exon usage and should lead to different encoding, likely junk proteins (only transcripts 5 and 6 could be functional). Several antisense RNAs are expressed outside of the main gene (not shown). The final model of exon usage is shown in the insert on the lower right. Exon expression from GTEx Analysis Release V8 (dbGaP Accession phs000424.v8.p2) is shown based on expression data of AQP4:

ENSG00000171885.13 from HGNC. (https://www.gtexportal.org/home/gene/AQP4; Accession: HGNC: 637).

Abbreviations: GTEx: Genotype-Tissue Expression; dbGaP: database of Genotypes and Phenotypes.

Abbreviation: NGS: next generation sequencing

#### Table S1. A list of all 1232 variables assessed for this study with explanation is shown.

A maximum of 1232 variables was collected for each patient and each of their visits. However, only 351 of these variables could finally be used in our study.

We used any variable which resulted in a numeric, non-descriptive value or those which could be turned into a numeric result and for which we had a reasonable number of tested subjects. One limitation was that, due to time and other reasons, sometimes only a fraction of the tests could be performed on each patient. More extensive tests could only be carried out for a few patients and could therefore not be included in our analysis.

variable code record id redcap\_event\_name redcap\_survey\_identifier id\_master kknms id croctino\_id noir\_id studien\_ids\_complete birth\_date sex body\_height body weight handedness education job\_situation disability ethnicity ethnicity other mother\_tongue stammdaten complete incl\_age incl nmosd excl\_diseases excl mri excl\_consent\_able excl\_pregnancy einschlusskriterien\_und\_ausschlusskriterien\_complete symptom\_onset first diagnosis diagnosis\_inclusion diagnosis\_inclusion\_other history\_aqp4 history\_aqp4\_pos history\_mog history\_mog\_pos csf csf date csf\_consent diagnose complete criteria\_nmo2015 criteria\_nmo2015\_aqp\_negdd criteria\_mog diagnosekriterien\_complete diagnosis\_thyroiditis diagnosis sle diagnosis\_myasthenia diagnosis\_sjoegren diagnosis\_paraneoplastic diagnosis\_immune\_other diagnosis\_immune\_other\_details diagnosis\_eye diagnosis\_eye\_od\_details diagnosis\_eye\_os\_details diagnosis\_diabetes diaagnosis\_hypertension diagnosis\_malignoma diagnosis\_injury diagnosis\_other diagnosis\_other\_details vorerkrankungen\_complete drug\_cur\_mod drug cur mod name drug\_cur\_mod\_start drug cur mod dosis drug\_cur\_mod\_freq drug cur mod app drug\_cur\_psycho drug\_cur\_neuro drug\_cur\_neuro\_comments drug\_cur\_other drug\_cur\_other\_comment aktuelle\_medikation\_und\_therapie\_complete drug\_hist\_mod drug\_hist\_mod\_name drug\_hist\_mod\_start drug\_hist\_mod\_stop drug\_hist\_mod\_freq drug\_hist\_mod\_app drug\_hist\_mod\_comment drug\_hist\_mod\_more drug\_hist\_mod\_more\_comments vorherige\_immunmodulatorische\_oder\_suppressive\_med\_complete visit\_date visit\_comments visit\_complete anamn\_rr\_systolic anamn\_rr\_diastolic anamn hf anamnese\_und\_vitalparameter\_complete

rel\_01\_symptom

Explanation basal ID information-NMO patient ID (NMO-XXXX) basal ID information-Event name basal ID information-Survey Identifier basal ID information-Master ID basal ID information-KKNMS ID basal ID information-CROCTINO ID basal ID information-CIRCLES ID basal ID information-Complete? general patient characteristic-base data-Date of birth general patient characteristic-base data-gender general patient characteristic-base data-height general patient characteristic-base data-body weight general patient characteristic-base data-Writing hand general patient characteristic-base data-Highest degree general patient characteristic-base data-Gainful employment general patient characteristic-base data-Degree of disability general patient characteristic-base data-Ethnicity general patient characteristic-base data-Ethnicity (other) general patient characteristic-base data-native language general patient characteristic-base data-Complete? general patient characteristic-inclusion criteria-Age between 18 and 70 years general patient characteristic-inclusion criteria-Presence of a disease from the Neuromyelitis Optica spectrum (see below) general patient characteristic-inclusion criteria-Are there any clinically relevant comorbidities that the investigator believes would prevent participation in the study? (e.g. arterial hypertension that is not controlled by medication, severe diabetes mellitus, alcohol or drug abuse, chronic infectious diseases such as HIV or hepatitis) general patient characteristic-inclusion criteria-Are there any contraindications to having an MRI? (e.g. pacemaker, cochlear implant, metal in or on the body, contrast medium intolerance) general patient characteristic-inclusion criteria-Is the patient restricted by medical / psychiatric or other causes from understanding the patient information, giving informed consent, following the rules of the protocol and completing the study? general patient characteristic-inclusion criteria-There is a pregnancy general patient characteristic-inclusion criteria-Complete? ient history-diagnostic criteria-Date of first manifestati ient history-diagnostic criteria-Date of initial diagnosis tient history-diagnostic criteria-flouber, please state tient history-diagnostic criteria-flouber, please state tient history-diagnostic criteria-Have AQP4 antibodies ever been tested? tient history-diagnostic criteria-Have MOG antibodies ever been tested? tient history-diagnostic criteria-Have MOG antibodies ever been tested? ttient history-diagnostic criteria-Has the MOG antibodies and been positive? ttient history-diagnostic criteria-Has a liquor aspiration ever been performed at the Charité? ttient history-diagnostic criteria-Date of the CSF puncture tient history-diagnostic criteria-Date of the CSF puncture tient history-diagnostic criteria-Has the consent for the scientific use of CSF been given? tient history-diagnostic criteria-Complete? tient history-diagnostic criteria-Is there an NMOSD with AQP4-IgG according to Wingerchuk 2015? tient history-diagnostic criteria-Is there an NMOSD according to Wingerchuk 2015 without AQP4-IgG or with ent history-diagnostic criteria-Is there a MOG-Ab positive optic spinal neuropathy? ent history-diagnostic criteria-Complete? patient history-other diseases-Autoimmune thyroidits patient history-other diseases-SLE patient history-other diseases-SLE patient history-other diseases-Myasthenia gravis patient history-other diseases-Siogren's Syndrome patient history-other diseases-Malignancy with paraneoplastic symptoms patient history-other diseases-Others (please specify) patient history-other diseases-Others (please specify) patient history-other diseases-If other, then what? patient history-other diseases-Are there any known eye conditions that could affect the neurovisual exam? patient history-other diseases-If so, which ones on the right eye (OD) patient history-other diseases-If so, which ones on the left eye (OS) patient history-other diseases-Diabetes mellitus patient history-other diseases-Arterial hypertension patient history-other diseases-Malignancy (without paraneoplastic symptoms) patient history-other diseases-Spinal or head injuries patient history-other diseases-Are there any other diagnosed neurological, psychiatric, internal or orthopedic patient history-other diseases-If yes, which? tient history-other dise herapeutic drug history-is the patient currently taking an immunomodulatory or immunosuppressive drug? therapeutic drug history-drug therapeutic drug history-Start therapy Interapeutic drug history-Start interapy therapeutic drug history-dosage therapeutic drug history-frequency therapeutic drug history-Application route therapeutic drug history-Is the patient currently receiving psychotherapy? therapeutic drug history-Is the patient currently taking other medications with neurological / psychiatric indications on a regular basis? therapeutic drug history-If yes, which? therapeutic drug history-Is the patient currently taking any other medication on a regular basis? therapeutic drug history-If yes, which? therapeutic drug history-Complete? therapeutic drug history-Did the patient receive any further immunomodulatory therapies before the current therapy? therapeutic drug history-drug therapeutic drug history-Beginning therapeutic drug history-The End therapeutic drug history-frequency therapeutic drug history-application therapeutic drug history-Remarks therapeutic drug history-Has the patient received any other immunomodulatory or immunosuppressive therapies beforehand? therapeutic drug history-If yes, which therapeutic drug history-Complete? clinical examination-Date of the visit clinical examination-Remarks clinical examination-Complete? clinical examination-Systolic blood pressure clinical examination-Diastolic blood pressure clinical examination- Heart rate clinical examination-vital signs-Complete? documentation of relapse 1-symptom

variable code

rel\_01\_description rel\_01\_on\_eye rel\_01\_on\_pain rel\_01\_onset rel\_01\_therapy rel\_01\_therapy\_esc rel\_01\_therapy\_esc\_med rel\_01\_therapy\_success rel\_01\_comments rel 02 rel\_02\_symptom rel\_02\_description rel\_02\_on\_eye rel 02 on pain rel\_02\_onset rel\_02\_therapy rel\_02\_therapy\_esc rel\_02\_therapy\_esc\_med rel\_02\_therapy\_success rel\_02\_comments rel\_03 rel\_03\_symptom rel\_03\_description rel\_03\_on\_eye rel 03 on pain rel\_03\_onset rel\_03\_therapy rel\_03\_therapy\_esc rel\_03\_therapy\_esc\_med rel\_03\_therapy\_success rel\_03\_comments rel\_04 rel\_04\_symptom rel\_04\_description rel\_04\_on\_eye rel\_04\_on\_pain rel\_04\_onset rel\_04\_therapy rel\_04\_therapy\_esc rel\_04\_therapy\_esc\_med rel\_04\_therapy\_success rel\_04\_comments rel\_05 rel\_05\_symptom rel\_05\_description rel\_05\_on\_eye rel\_05\_on\_pain rel\_05\_onset rel\_05\_therapy\_esc rel\_05\_therapy\_esc\_med rel\_05\_therapy\_success rel\_05\_comments rel 06 rel\_06\_symptom rel\_06\_description rel\_06\_on\_eye rel\_06\_on\_pain rel\_06\_onset rel\_06\_therapy rel\_06\_therapy\_esc rel\_06\_therapy\_esc\_med rel\_06\_therapy\_success rel\_06\_comments rel\_07 rel\_07\_symptom rel\_07\_description rel\_07\_on\_eye rel\_07\_on\_pain rel\_07\_onset rel\_07\_therapy rel\_07\_therapy\_esc rel\_07\_therapy\_esc\_med rel\_07\_therapy\_success rel\_07\_comments rel\_08 rel\_08\_symptom rel\_08\_description rel\_08\_on\_eye rel 08 on pain rel\_08\_onset rel\_08\_therapy rel\_08\_therapy\_esc rel\_08\_therapy\_esc\_med rel\_08\_therapy\_success rel 08 comments rel\_09\_symptom rel\_09\_description rel\_09\_on\_eye rel\_09\_on\_pain rel\_09\_onset rel\_09\_therapy rel\_09\_therapy\_esc rel\_09\_therapy\_esc\_med rel\_09\_therapy\_success rel\_09\_comments rel\_10\_symptom rel\_10\_description rel\_10\_on\_eye rel 10 on pain

documentation of relapse 1-Symptom description documentation of relapse 1-Optic neuritis - eye documentation of relapse 1-Optic neuritis - pain documentation of relapse 1-Onset of symptoms documentation of relapse 1-therapy documentation of relapse 1-Therapy escalation documentation of relapse 1-Therapy escalation with documentation of relapse 1-Therapy success documentation of relapse 1-Remarks documentation of relapse 2-Has there been another surge? documentation of relapse 2-Has there been anoth documentation of relapse 2-symptom documentation of relapse 2-Symptom description documentation of relapse 2-Optic neuritis - eye documentation of relapse 2-Optic neuritis - pain documentation of relapse 2-Diset of symptoms documentation of relapse 2-Diset of symptoms documentation of relapse 2-therapy documentation of relapse 2-Therapy escalation documentation of relapse 2-Therapy escalation with documentation of relapse 2-Therapy success documentation of relapse 2-Remarks documentation of relapse 3-Has there been another surge? documentation of relapse 3-symptom documentation of relapse 3-Symptom description documentation of relapse 3-Optic neuritis - eye documentation of relapse 3-Optic neuritis - pain documentation of relapse 3-Onset of symptoms documentation of relapse 3-therapy documentation of relapse 3-Therapy escalation documentation of relapse 3-Therapy escalation with documentation of relapse 3-Therapy success documentation of relapse 3- Inerapy success documentation of relapse 3-Remarks documentation of relapse 4-Has there been another surge? documentation of relapse 4-symptom description documentation of relapse 4-Symptom description documentation of relapse 4-Optic neuritis - eye documentation of relapse 4-Optic neuritis - pain documentation of relapse 4-Optic neuritis - pain documentation of relapse 4-Onset of symptoms documentation of relapse 4-Onset of symptoms documentation of relapse 4-therapy documentation of relapse 4-Therapy escalation documentation of relapse 4-Therapy escalation with documentation of relapse 4-Therapy success documentation of relapse 4-Remarks documentation of relapse 5-Has there been another surge? documentation of relapse 5-symptom documentation of relapse 5-Symptom description documentation of relapse 5-Optic neuritis - eye documentation of relapse 5-Optic neuritis - pain documentation of relapse 5-Onset of symptoms documentation of relapse 5-therapy documentation of relapse 5-Therapy escalation documentation of relapse 5-Therapy escalation with documentation of relapse 5-Therapy success documentation of relapse 5-Remarks documentation of relapse 6-Has there been another surge? documentation of relapse 6-symptom documentation of relapse 6-Symptom description documentation of relapse 6-Optic neuritis - eye documentation of relapse 6-Optic neuritis - pain documentation of relapse 6-Onset of symptoms documentation of relapse 6-therapy documentation of relapse 6-Therapy escalation documentation of relapse 6-Therapy escalation with documentation of relapse 6-Therapy success documentation of relapse 6-Remarks documentation of relapse 7-Has there been another surge? documentation of relapse 7-symptom documentation of relapse 7-symptom description documentation of relapse 7-Optic neuritis - eye documentation of relapse 7-Optic neuritis - pain documentation of relapse 7-Optic reduits - pair documentation of relapse 7-Onset of symptoms documentation of relapse 7-therapy documentation of relapse 7-Therapy escalation documentation of relapse 7-Therapy escalation with documentation of relapse 7-Therapy success documentation of relapse 7-Remarks documentation of relapse 8-Has there been another surge? documentation of relapse 8-symptom documentation of relapse 8-Symptom description documentation of relapse 8-Optic neuritis - eye documentation of relapse 8-Optic neuritis - pain documentation of relapse 8-Onset of symptoms documentation of relapse 8-therapy documentation of relapse 8-Therapy escalation documentation of relapse 8-Therapy escalation with documentation of relapse 8-Therapy success documentation of relapse 8-Remarks documentation of relapse 9-Has there been another surge? documentation of relapse 9-symptom documentation of relapse 9-Symptom description documentation of relapse 9-Optic neuritis - eye documentation of relapse 9-Optic neuritis - pain documentation of relapse 9-Onset of symptoms documentation of relapse 9-therapy documentation of relapse 9-Therapy escalation documentation of relapse 9-Therapy escalation with documentation of relapse 9-Therapy success documentation of relapse 9-Remarks documentation of relapse 10-Has there been another surge? documentation of relapse 10-symptom documentation of relapse 10-Symptom description documentation of relapse 10-Optic neuritis - eye documentation of relapse 10-Optic neuritis - pain

Explanation

variable code

rel\_10\_onset rel\_10\_therapy rel\_10\_therapy\_esc rel\_10\_therapy\_esc\_med rel\_10\_therapy\_success rel\_10\_comments rel 11 rel\_11\_symptom rel\_11\_description rel\_11\_on\_eye rel\_11\_on\_pain rel\_11\_onset rel\_11\_therapy rel\_11\_therapy\_esc rel\_11\_therapy\_esc\_med rel\_11\_therapy\_success rel\_11\_comments rel\_12 rel\_12 rel\_12\_symptom rel\_12\_description rel\_12\_on\_eye rel\_12\_on\_pain rel\_12\_onset rel\_12\_therapy rel\_12\_therapy\_esc rel\_12\_therapy\_esc\_med rel\_12\_therapy\_success rel\_12\_comments rel\_13 rel\_13\_symptom rel\_13\_description rel\_13\_on\_eye rel\_13\_on\_pain rel\_13\_onset rel\_13\_therapy rel\_13\_therapy\_esc rel\_13\_therapy\_esc\_med rel\_13\_therapy\_success rel\_13\_comments rel\_14 rel\_14\_symptom rel\_14\_description rel\_14\_on\_eye rel\_14\_on\_pain rel\_14\_onset rel\_14\_therapy rel\_14\_therapy\_esc rel\_14\_therapy\_esc\_med rel\_14\_therapy\_success rel\_14\_comments rel\_15 rel 15 symptom rel\_15\_description rel\_15\_on\_eye rel\_15\_on\_pain rel\_15\_onset rel\_15\_therapy rel\_15\_therapy\_esc rel\_15\_therapy\_esc\_med rel\_15\_therapy\_success rel\_15\_comments rel\_16 rel\_16\_symptom rel\_16\_description rel\_16\_on\_eye rel\_16\_on\_pain rel\_16\_onset rel\_16\_therapy rel\_16\_therapy\_esc rel\_16\_therapy\_esc\_med rel\_16\_therapy\_success rel\_16\_comments rel\_17 rel\_17\_symptom rel\_17\_description rel\_17\_on\_eye rel\_17\_on\_pain rel\_17\_onset rel\_17\_therapy rel\_17\_therapy\_esc rel\_17\_therapy\_esc\_med rel\_17\_therapy\_success rel\_17\_comments rel\_17\_comments rel 18 rel\_18\_symptom rel 18 description rel\_18\_on\_eye rel 18 on pain rel\_18\_onset rel\_18\_therapy rel\_18\_therapy\_esc rel\_18\_therapy\_esc\_med rel\_18\_therapy\_success rel\_18\_comments rel\_19 rel\_19\_symptom rel\_19\_description rel\_19\_on\_eye rel 19 on pain rel\_19\_onset rel 19 therapy rel 19 therapy esc

Explanation documentation of relapse 10-Onset of symptoms documentation of relapse 10-therapy documentation of relapse 10-Therapy escalation documentation of relapse 10-Therapy escalation with documentation of relapse 10-Therapy success documentation of relapse 10-Remarks documentation of relapse 11-Has there been another surge? documentation of relapse 11-symptom documentation of relapse 11-symptom description documentation of relapse 11-Symptom description documentation of relapse 11-Optic neuritis - pain documentation of relapse 11-Onset of symptoms documentation of relapse 11-therapy documentation of relapse 11-Therapy escalation documentation of relapse 11-Therapy escalation with documentation of relapse 11-Therapy success documentation of relapse 11-Remarks documentation of relapse 12-Has there been another surge? documentation of relapse 12-symptom documentation of relapse 12-Symptom description documentation of relapse 12-Optic neuritis - eye documentation of relapse 12-Optic neuritis - pain documentation of relapse 12-Optic fieldints - pain documentation of relapse 12-Opset of symptoms documentation of relapse 12-therapy documentation of relapse 12-Therapy escalation documentation of relapse 12-Therapy success documentation of relapse 12-Remarks documentation of relapse 13-Has there been another surge? documentation of relapse 13-symptom documentation of relapse 13-symptom description documentation of relapse 13-Optic neuritis - eye documentation of relapse 13-Optic neuritis - pain documentation of relapse 13-Onset of symptoms documentation of relapse 13-therapy documentation of relapse 13-Therapy escalation documentation of relapse 13-Therapy escalation with documentation of relapse 13-Therapy success documentation of relapse 13-Remarks documentation of relapse 14-Has there been another surge? documentation of relapse 14-symptom documentation of relapse 14-Symptom description documentation of relapse 14-Optic neuritis - eye documentation of relapse 14-Optic neuritis - pain documentation of relapse 14-Optic neuritis - pain documentation of relapse 14-Optic neuritis - pain documentation of relapse 14-therapy documentation of relapse 14-Therapy escalation documentation of relapse 14-Therapy escalation with documentation of relapse 14-Therapy success documentation of relapse 14-Remarks documentation of relapse 15-Has there been another surge? documentation of relapse 15-symptom documentation of relapse 15-Symptom description documentation of relapse 15-Optic neuritis - eye documentation of relapse 15-Optic neuritis - pain documentation of relapse 15-Onset of symptoms documentation of relapse 15-therapy documentation of relapse 15-Therapy escalation documentation of relapse 15-Therapy escalation with documentation of relapse 15-Therapy success documentation of relapse 15-Remarks documentation of relapse 16-Has there been another surge? documentation of relapse 16-symptom documentation of relapse 16-Symptom description documentation of relapse 16-Optic neuritis - eye documentation of relapse 16-Optic neuritis - pain documentation of relapse 16-Onset of symptoms documentation of relapse 16-therapy documentation of relapse 16-therapy escalation documentation of relapse 16-Therapy escalation with documentation of relapse 16-Therapy escalation with documentation of relapse 16-Remarks documentation of relapse 17-Has there been another surge? documentation of relapse 17-symptom documentation of relapse 17-Symptom description documentation of relapse 17-Optic neuritis - eye documentation of relapse 17-Optic neuritis - pain documentation of relapse 17-Onset of symptoms documentation of relapse 17-Onset of symptoms documentation of relapse 17-Therapy escalation documentation of relapse 17-Therapy escalation with documentation of relapse 17-Therapy success documentation of relapse 17-Remarks documentation of relapse 18-Has there been another surge? documentation of relapse 18-has there been anoth documentation of relapse 18-symptom documentation of relapse 18-Symptom description documentation of relapse 18-Optic neuritis - eve documentation of relapse 18-Optic neuritis - pain documentation of relapse 18-Onset of symptoms documentation of relapse 18-therapy documentation of relapse 18-therapy escalation documentation of relapse 18-Therapy escalation with documentation of relapse 18-Therapy success documentation of relapse 18-Remarks documentation of relapse 19-Has there been another surge? documentation of relapse 19-symptom documentation of relapse 19-symptom documentation of relapse 19-Symptom description documentation of relapse 19-Optic neuritis - eye documentation of relapse 19 Optic neuritis - pain documentation of relapse 19-Optic neuritis - pain documentation of relapse 19-Onset of symptoms documentation of relapse 19-therapy documentation of relapse 19-Therapy escalation

variable code

rel\_19\_therapy\_esc\_med rel\_19\_therapy\_success rel\_19\_comments rel\_20 rel\_20\_symptom rel\_20\_description rel\_20\_on\_eye rel\_20\_on\_pain rel\_20\_onset rel\_20\_therapy rel\_20\_therapy\_esc rel\_20\_therapy\_esc\_med rel\_20\_therapy\_success rel\_20\_comments schubdokumentation complete blood\_taken blood date blood\_time blood\_heparin blood\_serum blood\_edta blood\_paxgene blood\_aqp4\_ordered blood mog ordered forschungsblut\_complete lab scan lab\_aqp4\_name lab\_aqp4\_method lab\_aqp4\_igg lab\_aqp4\_igm lab\_aqp4\_iga lab\_mog\_name lab\_mog\_method lab\_mog\_igg lab\_mog\_igm lab\_mog\_iga lab\_additional\_test lab\_date\_of\_second\_test lab\_aqp4\_name\_2 lab\_aqp4\_method\_2 lab\_aqp4\_igg\_2 lab\_aqp4\_igg\_2 lab\_aqp4\_igm\_2 lab\_aqp4\_iga\_2 lab\_mog\_name\_2 lab\_mog\_method\_2 lab\_mog\_igg\_2 lab\_mog\_igm\_2 lab\_mog\_iga\_2 lab additional test 2 lab\_date\_of\_second\_test\_2 lab agp4 name 3 lab\_aqp4\_method\_3 lab\_aqp4\_incurod\_ lab\_aqp4\_igg\_3 lab\_aqp4\_igm\_3 lab\_aqp4\_iga\_3 lab\_mog\_name\_3 lab\_mog\_method\_3 lab\_mog\_igg\_3 lab\_mog\_igm\_3 lab\_mog\_iga\_3 lab\_additional\_test\_3 lab\_date\_of\_second\_test\_3 lab\_aqp4\_name\_4 lab agp4 method 4 lab\_aqp4\_inetiod\_ lab\_aqp4\_igg\_4 lab\_aqp4\_igm\_4 lab\_aqp4\_iga\_4 lab\_mog\_name\_4 lab\_mog\_method\_4 lab\_mog\_igg\_4 lab\_mog\_igm\_4 lab\_mog\_iga\_4 lab\_additional\_test\_4 lab\_date\_of\_second\_test\_4 lab\_aqp4\_name\_5 lab\_aqp4\_nanne\_5 lab\_aqp4\_method\_5 lab\_aqp4\_igg\_5 lab\_aqp4\_igm\_5 lab\_aqp4\_iga\_5 lab\_mog\_name\_5 lab\_mog\_method\_5 lab\_mog\_igg\_5 lab\_mog\_igm\_5 lab\_mog\_iga\_5 lab\_additional\_test\_5 lab\_date\_of\_second\_test\_5 lab\_aqp4\_name\_6 lab\_aqp4\_method\_6 lab\_aqp4\_igg\_6 lab\_aqp4\_igm\_6 lab\_aqp4\_iga\_6 lab mog name 6 lab\_mog\_method\_6 lab\_mog\_igg\_6 lab\_mog\_igm\_6 lab\_mog\_iga\_6 lab\_additional\_test\_6 lab\_additional\_tests\_text antikrperstatus\_und\_labor\_complete edss\_date edss grader edss\_comments

Explanation documentation of relapse 19-Therapy escalation with documentation of relapse 19-Therapy success documentation of relapse 19-Remarks documentation of relapse 20-Has there been another surge? documentation of relapse 20-symptom documentation of relapse 20-Symptom description documentation of relapse 20-Optic neuritis - eye documentation of relapse 20-Optic neuritis - pain documentation of relapse 20-Optic neuritis - pain documentation of relapse 20-Onset of symptoms documentation of relapse 20-therapy documentation of relapse 20-Therapy escalation documentation of relapse 20-Therapy escalation with documentation of relapse 20-Therapy success documentation of relapse 20-Remarks documentation of relapses-Complete? Blood work-Research blood was drawn Blood work-date Blood work-time Blood work-Number of Tubes - Heparin (BLUE) Blood work-Number of Tubes - serum (WHITE) Blood work-Number of Tubes - EDTA (RED) Blood work-Number of Tubes - PAXGENE Blood work-Was the AQP4-Ab determination commissioned from Stöcker Laboratory (IgG / IgM / IgA)) Blood work-Has the Stöcker laboratory been commissioned to determine MOG-Ab (IgG / IgM / IgA)? Blood work-Complete? autoantibody status-determination 1 -carried out? autoantibody status-determination 1 -Laboratory findings scan autoantibody status-determination 1 -Laboratory findings autoantibody status-determination 1 -Laboratory autoantibody status-determination 1 -Test method autoantibody status-determination 1 -AQP-4 Ab IgG titer autoantibody status-determination 1 -AQP-4 Ab IgA titer autoantibody status-determination 1 -AQP-4 Ab IgA titer autoantibody status-determination 1 -Laboratory autoantibody status-determination 1 -Laboratory autoantibody status-determination 1 -MOG Ab IgG titer autoantibody status-determination 1 -MOG Ab IgA titer autoantibody status-determination 1 -HOG Ab IgA titer autoantibody status-determination 1 -Has there been another investigation? autoantibody status-determination 2-Date of investigation autoantibody status-determination 2-laboratory autoantibody status-determination 2-Test method autoantibody status-determination 2-rest method autoantibody status-determination 2-AQP-4 Ab IgG titer autoantibody status-determination 2-AQP-4 Ab IgA titer autoantibody status-determination 2-AQP-4 Ab IgA titer autoantibody status-determination 2-Iaboratory autoantibody status-determination 2-laboratory autoantibody status-determination 2-rest method autoantibody status-determination 2-MOG Ab IgG titer autoantibody status-determination 2-MOG Ab IgM titer autoantibody status-determination 2-MOG Ab IgA titer autoantibody status-determination 2-Has there been another investigation? autoantibody status-determination 3-Date of investigation autoantibody status-determination 3-Date of investigation autoantibody status-determination 3-Date of investigation autoantibody status-determination 3-Test method autoantibody status-determination 3-AQP-4 Ab IgG titer autoantibody status-determination 3-AQP-4 Ab IgM titer autoantibody status-determination 3-AQP-4 Ab IgA titer autoantibody status-determination 3-laboratory autoantibody status-determination 3-laboratory autoantibody status-determination 3-MOG Ab IgG titer autoantibody status-determination 3-MOG Ab IgM titer autoantibody status-determination 3-MOG Ab IgM filer autoantibody status-determination 3-MOG Ab IgA filer autoantibody status-determination 3-Has there been another investigation? autoantibody status-determination 4-Date of investigation autoantibody status-determination 4-Date of investigation autoantibody status-determination 4-Date Molecular autoantibody status-determination 4-ADP 4 Ab IgG titer autoantibody status-determination 4-AQP 4 Ab IgG titer autoantibody status-determination 4-AQP 4 Ab IgG titer autoantibody status-determination 4-AQP 4 Ab IgG titer autoantibody status-determination 4-ADP 4 Ab IgG titer autoantibody status-determination 4-ADP 4 Ab IgG titer autoantibody status-determination 4-Test method autoantibody status-determination 4-Test method autoantibody status-determination 4-MOG Ab IgG titer autoantibody status-determination 4-MOG Ab IgM titer autoantibody status-determination 4-MOG Ab IgM titer autoantibody status-determination 4-Has there been another investigation? autoantibody status-determination 5-Date of investigation autoantibody status-determination 5-laboratory autoantibody status-determination 5-Test method autoantibody status-determination 5-AQP-4 Ab IgG titer autoantibody status-determination 5-AQP-4 Ab IgM titer autoantibody status-determination 5-AQP-4 Ab IgA titer autoantibody status-determination 5-AQP-4 Ab IgA titer autoantibody status-determination 5-Iaboratory autoantibody status-determination 5-Test method autoantibody status-determination 5-MOG Ab IgG titer autoantibody status-determination 5-MOG Ab IgM titer autoantibody status-determination 5-MOG Ab IgA titer autoantibody status-determination 5-Has there been another investigation? autoantibody status-determination 6-Date of investigation autoantibody status-determination 6-laboratory autoantibody status-determination 6-AQP-4 Ab IgG titer autoantibody status-determination 6-AQP-4 Ab IgG titer autoantibody status-determination 6-AQP-4 Ab IgM titer autoantibody status-determination 6-AQP-4 Ab IgA titer autoantibody status-determination 6-AdP-4 Ab igA tite autoantibody status-determination 6-laboratory autoantibody status-determination 6-Test method autoantibody status-determination 6-MOG Ab IgG titer autoantibody status-determination 6-MOG Ab IgM titer autoantibody status-determination 6-MOG Ab IgA titer autoantibody status-additional determinations-Has there been another investigation? autoantibody status-additional determinations-Information on further investigations EDSS (expanded disability status scale)-EDSS date EDSS (expanded disability status scale)-EDSS grade EDSS (expanded disability status scale)-Remarks

variable co

eds edss vs raw edss bs edss py edss\_cl edss se edss\_bb edss\_ce edss amb edss\_expanded\_disability\_status\_scale\_complete msfc\_date msfc grader msfc comments t25fw\_orthesis t25fw\_support t25fw trial1 t25fw trial2 t25fw usable t25fw\_usable\_comments t25fw\_attempts t25fw\_attempts\_comments hpt\_handedness hpt\_dom\_trial1 hpt\_dom\_trial2 hpt\_ndom\_trial1 hpt ndom trial2 hpt\_usable hpt usable comments hpt\_attempts hpt\_attempts\_comments msfct9\_multiple\_sclerosis\_functional\_composite\_complete mri\_date mri time mri\_operator mri\_comments mri\_mprage mri\_t2space mri\_flair mri\_pdt2 mri dti mri\_rsfmri mri swi mri\_perf mri\_postgad\_vibet1 mri\_spine mrs frontal cortex mrs\_cerebellum mri\_xnat mri\_safety mri\_magnetresonanztomographie\_complete uhf mri uhf\_mri\_date uhf mri time uhf\_mri\_operator uhf\_mri\_comments uhf\_mri\_mprage uhf\_mri\_t2smapping uhf\_mri\_hrt2s uhf\_mri\_mprage\_flip uhf\_mrs\_t2flairspace uhf\_mri\_swiqsm uhf\_mri\_t2swi uhf mri xnat tmri\_hochfeldmagnetresonanztomographie\_complete sienax\_operator sienax\_fsl\_version sienax mask wb sienax\_mask\_pc sienax\_mask\_vent sienax\_qc sienax pgrey sienax\_vcst sienax\_gmv sienax\_wmv sienax by sienax\_npgrey sienax\_nvcsf sienax nomy sienax\_nwmv sienax nbv sienax\_hirnatrophie\_complete oct\_datum oct\_time oct\_operator oct\_comments oct\_od\_radius oct\_os\_radius oct\_onhrc oct ringscan manual oct\_onhv oct\_ppolen oct\_mac2 oct ppolev oct\_optische\_kohrenztomographie\_complete vep\_date

vep time

EDSS (expanded disability status scale)-FS Score - Visual System EDSS (expanded disability status scale)-FS Score - brain stem EDSS (expanded disability status scale)-FS Score - Pyramidal System / Motor Skills EDSS (expanded disability status scale)-FS Score - Cerebellum EDSS (expanded disability status scale)-FS Score - Sensory System EDSS (expanded disability status scale)-FS - bowel and bladder function EDSS (expanded disability status scale)-FS Score - Cerebral Functions EDSS (expanded disability status scale)-FS - ambulation / walking ability EDSS (expanded disability status scale)-FS - ambiation / Waiking ability EDSS (expanded disability status scale)-Complete? MSFC (Multiple Sclerosis Functional Composite)-date MSFC (Multiple Sclerosis Functional Composite)-MSFC grade MSFC (Multiple Sclerosis Functional Composite)-Remarks MSFC (Multiple Sclerosis Functional Composite)-Timed 25-Foot Walk-Has the patient worn a foot or leg ethesic? orthosis MSFC (Multiple Sclerosis Functional Composite)-Timed 25-Foot Walk-Did the patient use an aid to walk? MSFC (Multiple Sclerosis Functional Composite)-Timed 25-Foot Walk-1st route MSFC (Multiple Sclerosis Functional Composite)-Timed 25-Foot Walk-2nd route MSFC (Multiple Scierosis Functional Composite)-Timed 25-Foot Walk-Timed 25-Foot Walk usable? MSFC (Multiple Scierosis Functional Composite)-Timed 25-Foot Walk-Why? MSFC (Multiple Sclerosis Functional Composite)-Timed 25-Foot Walk-Did the patient take more than two attempts to successfully complete two tests? attempts to successfully complete two tests? MSFC (Multiple Sclerosis Functional Composite)-9-Hole Peg Test-Dominant hand MSFC (Multiple Sclerosis Functional Composite)-9-Hole Peg Test-Dominant hand - 1st round MSFC (Multiple Sclerosis Functional Composite)-9-Hole Peg Test-Dominant hand - 1st round MSFC (Multiple Sclerosis Functional Composite)-9-Hole Peg Test-Dominant hand - 2nd round MSFC (Multiple Sclerosis Functional Composite)-9-Hole Peg Test-Non-dominant hand - 1st round MSFC (Multiple Sclerosis Functional Composite)-9-Hole Peg Test-Non-dominant hand - 2nd round MSFC (Multiple Sclerosis Functional Composite)-9-Hole Peg Test-Non-dominant hand - 2nd round MSFC (Multiple Sclerosis Functional Composite)-9-Hole Peg Test-9-Hole Peg Test usable? MSFC (Multiple Sclerosis Functional Composite)-9-Hole Peg Test-9-Hole Peg Test usable? MSFC (Multiple Sclerosis Functional Composite)-9-Hole Peg Test-Did the patient take more than two attempts to successfully complete two tests? to successfully complete two tests? MSFC (Multiple Sclerosis Functional Composite)-9-Hole Peg Test-Why? MSFC (Multiple Sclerosis Functional Composite)-Complete? Modical Imaging IND MSFC (Multiple Scienosis Funct Medical imaging-MRI-date Medical imaging-MRI-time Medical imaging-MRI-operator Medical imaging-MRI-MPRAGE Medical imaging-MRI-MPRAGE Medical imaging-MRI-T2-3D-SPACE Medical imaging-MRI-T2-3D FLAIR Medical imaging-MRI-PD-T2 Medical imaging-MRI-PDT1 Medical imaging-MRI-STMRI Medical imaging-MRI-SWI Medical imaging-MRI-SPRF Medical imaging-MRI-T1 post KM MPRAGE / VIBE Medical imaging-MRI-Frontal Cortex Spectroscopy Medical imaging-MRI-Frontal Cortex Spectroscopy Medical imaging-MRI-Frontal Cortex Spectroscopy Medical imaging-MRI-Record sent to XNAT Medical imaging-MRI-Record sent to rsafety assessment Medical imaging-MRI-Complete? Medical imaging-MRI-Data set sent for safety assessment Medical imaging-MRI-Complete? Medical imaging-7 Tesla MRI-7T MRI performed? Medical imaging-7 Tesla MRI-date Medical imaging-7 Tesla MRI-time Medical imaging-7 Tesla MRI-operator Medical imaging-7 Tesla MRI-7T-MPRAGE Medical imaging-7 Tesla MRI-7T MPRAGE Medical imaging-7 Tesla MRI-7T MPRAGE Medical imaging-7 Tesla MRI-7T MPR flip Medical imaging-7 Tesla MRI-7T-NPRAGE Medical imaging-7 Tesla MRI-7T-NPRAGE Medical imaging-7 Tesla MRI-7T-NPRAGE Medical imaging-7 Tesla MRI-7T-NPRAGE Medical imaging-7 Tesla MRI-7T-SWI-GSM Medical imaging-7 Tesla MRI-7T-SWI-QSM Medical imaging-7 Tesla MRI-7T-SWI-QSM Medical imaging-7 Tesla MRI-7T-SWI-MI Medical imaging-7 Tesla MRI-7T-SWI-SWI Medical imaging-7 Tesla MRI-7T-SWI-SWI Medical imaging-7 Tesla MRI-7T-SWI-SWI Medical imaging-MRI based SIENAX-Brain tissue volume, normalised for head size-operator Medical imaging-MRI based SIENAX-Brain tissue volume, normalised for head size-FSL version Medical imaging-MRI based SIENAX-Brain tissue volume, normalised for head size-SL version Medical imaging-MRI based SIENAX-Brain tissue volume, normalised for head size-SL version Medical imaging-MRI based SIENAX-Brain tissue volume, normalised for head size-SL version Medical imaging-MRI based SIENAX-Brain tissue volume, normalised for head size-SL version Medical imaging-MRI-Con Medical imaging-MRI based SIENAX-Brain tissue volume, normalised for head size-'Whole-brain segmentation' mask Medical imaging-MRI based SIENAX-Brain tissue volume, normalised for head size-'Peripheral cortex masked segmentation' Medical imaging-MRI based SIENAX-Brain tissue volume, normalised for head size-Ventricle masked segmentation segmentation Medical imaging-MRI based SIENAX-Brain tissue volume, normalised for head size-Result quality Medical imaging-MRI based SIENAX-Brain tissue volume, normalised for head size-PGREY Medical imaging-MRI based SIENAX-Brain tissue volume, normalised for head size-VCSF Medical imaging-MRI based SIENAX-Brain tissue volume, normalised for head size-GMV Medical imaging-MRI based SIENAX-Brain tissue volume, normalised for head size-WMV Modical imaging MRI based SIENAX-Brain tissue volume, normalised for head size-WMV Modical imaging MRI based SIENAX-Brain tissue volume, normalised for head size-WMV Medical imaging-MRI based SIENAX-Brain tissue volume, normalised for head size-WMV Medical imaging-MRI based SIENAX-Brain tissue volume, normalised for head size-Brain Volume Medical imaging-MRI based SIENAX-Brain tissue volume, normalised for head size-Normalized PGREY Medical imaging-MRI based SIENAX-Brain tissue volume, normalised for head size-Normalized VCSF Medical imaging-MRI based SIENAX-Brain tissue volume, normalised for head size-Normalized GMV Medical imaging-MRI based SIENAX-Brain tissue volume, normalised for head size-Normalized GMV Medical imaging-MRI based SIENAX-Brain tissue volume, normalised for head size-Normalized WMV Medical imaging-MRI based SIENAX-Brain tissue volume, normalised for head size-Normalized Brain Volume Medical imaging-MRI based SIENAX-Brain tissue volume, normalised for head size-Normalized Brain Volume Medical imaging-MRI based SIENAX-Brain tissue volume, normalised for head size-Normalized Brain Volume Medical imaging-MRI based SIENAX-Brain tissue volume, normalised for head size-Normalized Brain Volume Medical imaging-MRI based SIENAX-Brain tissue volume, normalised for head size-Normalized Brain Volume Medical imaging-MRI based SIENAX-Brain tissue volume, normalised for head size-Normalized Brain Volume Medical imaging-MRI based SIENAX-Brain tissue volume, normalised for head size-Normalized Brain Volume Medical imaging-Optical coherence tomography-date Medical imaging-Optical coherence tomography-date Medical imaging-Optical coherence tomography-time Medical imaging-Optical coherence tomography-operator Medical imaging-Optical coherence tomography-Remarks Medical imaging-Optical coherence tomography-Remarks Medical imaging-Optical coherence tomography-OD - Radius used Medical imaging-Optical coherence tomography-OD - Radius used Medical imaging-Optical coherence tomography-ONH-RC APS Medical imaging-Optical coherence tomography-Manually centered ring scan Medical imaging-Optical coherence tomography-ONH-W Medical imaging-Optical coherence tomography-Pole N APS Medical imaging-Optical coherence tomography-Pole N APS Medical imaging-Optical coherence tomography-Pole V APS Medical imaging-Optical coherence tomography-Pole V APS Medical imaging-Optical coherence tomography-Complete? Neuroohysiology-Visual evoked potential-folde

Neurophysiology-Visual evoked potential-date Neurophysiology-Visual evoked potential-time

EDSS (expanded disability status scale)-EDSS

variable code

vep\_operato vep comments vep\_device vep\_electrodes vep\_protocol impedance\_value impedance\_value\_active vep\_od\_p100latency vep\_od\_p100amplitude vep\_os\_p100latency vep\_os\_p100amplitude vep\_visuell\_evozierte\_potentiale\_complete mfvep date mfvep\_tested mfvep time mfvep\_operator mfvep\_operator\_other mfvep\_test\_id mfvep\_sagital\_distance mfvep\_comments mfvep\_impedance\_value\_ch1 mfvep\_impedance\_value\_ch2 mfvep\_both\_eyes mfvep\_eye mfvep\_nr\_measurements\_od mfvep nr measurements os mfvep\_signal\_quality\_od mfvep\_signal\_quality\_os mfvep\_control mfvep\_control\_person mfvep\_od\_latency\_ch0 mfvep\_od\_latency\_ch1 mfvep\_od\_latency\_ch2 mfvep\_od\_latency\_ch3 mfvep\_od\_latency\_ch4 mfvep\_od\_latency\_ch5 mfvep\_od\_latency\_ch6 mfvep\_od\_latency\_ch7 mfvep\_od\_latency\_ch8 mfvep\_od\_latency\_ch9 mfvep\_od\_latency\_ch10 mfvep\_od\_latency\_ch11 mfvep\_od\_latency\_ch12 mfvep\_od\_latency\_ch13 mfvep\_od\_latency\_ch14 mfvep\_od\_latency\_ch15 mfvep\_od\_latency\_ch16 mfvep\_od\_latency\_ch17 mfvep\_od\_latency\_ch18 mfvep od latency ch19 mfvep\_od\_latency\_ch20 mfvep\_od\_latency\_ch21 mfvep\_od\_latency\_ch22 mfvep\_od\_latency\_ch23 mfvep\_od\_latency\_ch24 mfvep od latency ch25 mfvep\_od\_latency\_ch26 mfvep\_od\_latency\_ch27 mfvep\_od\_latency\_ch28 mfvep\_od\_latency\_ch29 mfvep\_od\_latency\_ch30 mfvep\_od\_latency\_ch31 mfvep\_od\_latency\_ch32 mfvep\_od\_latency\_ch33 mfvep od latency ch34 mfvep\_od\_latency\_ch35 mfvep\_od\_latency\_ch36 mfvep\_od\_latency\_ch37 mfvep\_od\_latency\_ch38 mfvep\_od\_latency\_ch39 mfvep\_od\_latency\_ch40 mfvep\_od\_latency\_ch41 mfvep\_od\_latency\_ch42 mfvep\_od\_latency\_ch43 mfvep\_od\_latency\_ch44 mfvep\_od\_latency\_ch45 mfvep\_od\_latency\_ch46 mfvep\_od\_latency\_ch47 mfvep\_od\_latency\_ch48 mfvep\_od\_latency\_ch49 mfvep\_od\_latency\_ch50 mfvep\_od\_latency\_ch51 mfvep\_od\_latency\_ch52 mfvep\_od\_latency\_ch53 mfvep\_od\_latency\_ch54 mfvep\_od\_latency\_ch55 mfvep\_os\_latency\_ch0 mfvep\_os\_latency\_ch1 mfvep os latency ch2 mfvep\_os\_latency\_ch3 mfvep os latency ch4 mfvep\_os\_latency\_ch5 mfvep\_os\_latency\_ch6 mfvep\_os\_latency\_ch7 mfvep\_os\_latency\_ch8 mfvep\_os\_latency\_ch9 mfvep\_os\_latency\_ch10 mfvep\_os\_latency\_ch11 mfvep\_os\_latency\_ch12 mfvep\_os\_latency\_ch13 mfvep\_os\_latency\_ch14 mfvep\_os\_latency\_ch15

Neurophysiology-Visual evoked potential-operator Neurophysiology-Visual evoked potential-Remarks Neurophysiology-Visual evoked potential-device Neurophysiology-Visual evoked potential-Electrodes Neurophysiology-Visual evoked potential-protocol Neurophysiology-Visual evoked potential-Impedance (reference electrode) Neurophysiology-Visual evoked potential-Impedance (active electrode) Neurophysiology-Visual evoked potential-OD - p100 latency Neurophysiology-Visual evoked potential-OD - p100 amplitude Neurophysiology-Visual evoked potential-OS - p100 latency Neurophysiology-Visual evoked potential-OS - p100 amplitude Neurophysiology-Visual evoked potential-OS - priod amplitude Neurophysiology-Visual evoked potential-Complete? Neurophysiology-Multifocal Visual Evoked Potential-date Neurophysiology-Multifocal Visual Evoked Potential-area tested Neurophysiology-Multifocal Visual Evoked Potential-time Neurophysiology-Multifocal Visual Evoked Potential-time Neurophysiology-Multifocal Visual Evoked Potential-operator Neurophysiology-Multifocal Visual Evoked Potential-other operator Neurophysiology-Multifocal Visual Evoked Potential-Test ID Neurophysiology-Multifocal Visual Evoked Potential-Remarks Neurophysiology-Multifocal Visual Evoked Potential-Impedance Ch1 Neurophysiology-Multifocal Visual Evoked Potential-Impedance Ch1 Neurophysiology-Multifocal Visual Evoked Potential-Impedance Ch2 Neurophysiology-Multifocal Visual Evoked Potential-Impedance Ch2 Neurophysiology-Multifocal Visual Evoked Potential-Was the mfVEP performed for both eyes? Neurophysiology-Multifocal Visual Evoked Potential-Waith eye was examined? Neurophysiology-Multifocal Visual Evoked Potential-How many measurement runs were OD carried out? Neurophysiology-Multifocal Visual Evoked Potential-How many measurement runs were OS carried out? Neurophysiology-Multifocal Visual Evoked Potential-Is the signal quality OD at least in the yellow area? Neurophysiology-Multifocal Visual Evoked Potentia-Is the signal quality OD at least in the vellow area? Neurophysiology-Multifocal Visual Evoked Potential-Is the OS signal quality at least in the vellow area? Neurophysiology-Multifocal Visual Evoked Potential-Have the measured values been checked? Neurophysiology-Multifocal Visual Evoked Potential-OD - latency -Ch0 Neurophysiology-Multifocal Visual Evoked Potential-OD - latency -Ch1 Neurophysiology-Multifocal Visual Evoked Potential-OD - latency -Ch1 Neurophysiology-Multifocal Visual Evoked Potential-OD - latency -Ch2 Neurophysiology-Multifocal Visual Evoked Potential-OD - latency -Ch2 Neurophysiology-Multifocal Visual Evoked Potential-OD - latency -Ch3 Neurophysiology-Multifocal Visual Evoked Potential-OD - latency -Ch4 Neurophysiology-Multifocal Visual Evoked Potential-OD - latency -Ch4 Neurophysiology-Multifocal Visual Evoked Potential-OD - latency -Ch5 Neurophysiology-Multifocal Visual Evoked Potential-OD - latency -Ch6 Neurophysiology-Multifocal Visual Evoked Potential-OD - latency -Ch7 Neurophysiology-Multifocal Visual Evoked Potential-OD - latency -Ch8 Neurophysiology-Multifocal Visual Evoked Potential-OD - latency -Ch9 Neurophysiology-Multifocal Visual Evoked Potential-OD - latency -Ch10 Neurophysiology-Multifocal Visual Evoked Potential-OD - latency -Ch11 Neurophysiology-Multifocal Visual Evoked Potential-OD - latency -Ch12 Neurophysiology-Multifocal Visual Evoked Potential-OD - latency -Ch12 Neurophysiology-Multifocal Visual Evoked Potential-OD - latency -Ch13 Neurophysiology-Multifocal Visual Evoked Potential-OD - latency -Ch14 Neurophysiology-Multifocal Visual Evoked Potential-OD - latency -Ch15 Neurophysiology-Multifocal Visual Evoked Potential-OD - latency -Ch16 Neurophysiology-Multifocal Visual Evoked Potential-OD - latency -Ch17 Neurophysiology-Multifocal Visual Evoked Potential-OD - latency -Ch18 Neurophysiology-Multifocal Visual Evoked Potential-OD - latency -Ch19 Neurophysiology-Multifocal Visual Evoked Potential-OD - latency -Ch19 Neurophysiology-Multifocal Visual Evoked Potential-OD - latency -Ch20 Neurophysiology-Multifocal Visual Evoked Potential-OD - latency -Ch21 Neurophysiology-Multifocal Visual Evoked Potential-OD - latency -Ch22 Neurophysiology-Multifocal Visual Evoked Potential-OD - latency -Ch24 Neurophysiology-Multifocal Visual Evoked Potential-OD - latency -Ch24 Neurophysiology-Multifocal Visual Evoked Potential-OD - latency -Ch24 Neurophysiology-Multifocal Visual Evoked Potential-OD - latency -Ch26 Neurophysiology-Multifocal Visual Evoked Potential-OD - latency -Ch26 Neurophysiology-Multifocal Visual Evoked Potential-OD - latency -Ch26 Neurophysiology-Multifocal Visual Evoked Potential-OD - latency -Ch27 Neurophysiology-Multifocal Visual Evoked Potential-OD - latency -Ch27 Neurophysiology-Multifocal Visual Evoked Potential-OD - latency -Ch28 Neurophysiology-Multifocal Visual Evoked Potential-OD - latency -Ch29 Neurophysiology-Multifocal Visual Evoked Potential-OD - latency -Ch29 Neurophysiology-Multifocal Visual Evoked Potential-OD - latency -Ch31 Neurophysiology-Multifocal Visual Evoked Potential-OD - latency -Ch32 Neurophysiology-Multifocal Visual Evoked Potential-OD - latency -Ch33 Neurophysiology-Multifocal Visual Evoked Potential-OD - latency -Ch33 Neurophysiology-Multifocal Visual Evoked Potential-OD - latency -Ch35 Neurophysiology-Multifocal Visual Evoked Potential-OD - latency -Ch35 Neurophysiology-Multifocal Visual Evoked Potential-OD - latency -Ch36 Neurophysiology-Multifocal Visual Evoked Potential-OD - latency -Ch39 Neurophysiology-Multifocal Visual Evoked Potential-OD - latency -Ch39 Neurophysiology-Multifocal Visual Evoked Potential-OD - latency -Ch39 Neurophysiology-Multifocal Visual Evoked Potential-OD - latency -Ch40 Neurophysiology-Multifocal Visual Evoked Potential-OD - latency -Ch40 Neurophysiology-Multifocal Visual Evoked Potential-OD - latency -Ch42 Neurophysiology-Multifocal Visual Evoked Potential-OD - latency -Ch43 Neurophysiology-Multifocal Visual Evoked Potential-OD - latency -Ch44 Neurophysiology-Multifocal Visual Evoked Potential-OD - latency -Ch45 Neurophysiology-Multifocal Visual Evoked Potential-OD - latency -Ch46 Neurophysiology-Multifocal Visual Evoked Potential-OD - latency -Ch47 Neurophysiology-Multifocal Visual Evoked Potential-OD - latency -Ch48 Neurophysiology-Multifocal Visual Evoked Potential-OD - latency Neurophysiology-Multifocal Visual Evoked Potential-OD - latency -Ch49 -Ch50 Neurophysiology-Multifocal Visual Evoked Potential-OD - latency -Ch51 Neurophysiology-Multifocal Visual Evoked Potential-OD - latency -Ch52 Neurophysiology-Multifocal Visual Evoked Potential-OD - latency -Ch52 Neurophysiology-Multifocal Visual Evoked Potential-OD - latency -Ch53 Neurophysiology-Multifocal Visual Evoked Potential-OD - latency -Ch54 Neurophysiology-Multifocal Visual Evoked Potential-OD - latency -Ch55 Neurophysiology-Multifocal Visual Evoked Potential-OS - Latency - Ch0 Neurophysiology-Multifocal Visual Evoked Potential-OS - Latency - Ch1 Neurophysiology-Multifocal Visual Evoked Potential-OS - Latency - Ch2 Neurophysiology-Multifocal Visual Evoked Potential-OS - Latency - Ch3 Neurophysiology-Multifocal Visual Evoked Potential-OS - Latency - Ch3 Neurophysiology-Multifocal Visual Evoked Potential-OS - Latency - Ch4 Neurophysiology-Multifocal Visual Evoked Potential-OS - Latency - Ch5 Neurophysiology-Multifocal Visual Evoked Potential-OS - Latency - Ch6 Neurophysiology-Multifocal Visual Evoked Potential-OS - Latency - Ch6 Neurophysiology-Multifocal Visual Evoked Potential-OS - Latency - Ch6 Neurophysiology-Multifocal Visual Evoked Potential-OS - Latency - Ch8 Neurophysiology-Multifocal Visual Evoked Potential-OS - Latency - Ch9 Neurophysiology-Multifocal Visual Evoked Potential-OS - Latency - Ch10 Neurophysiology-Multifocal Visual Evoked Potential-OS - Latency - Ch11 Neurophysiology-Multifocal Visual Evoked Potential-OS - Latency - Ch12 Neurophysiology-Multifocal Visual Evoked Potential-OS - Latency - Ch13 Neurophysiology-Multifocal Visual Evoked Potential-OS - Latency - Ch14 Neurophysiology-Multifocal Visual Evoked Potential-OS - Latency - Ch15

variable code	Evaluation
variable code mfvep os latency ch16	Explanation Neurophysiology-Multifocal Visual Evoked Potential-OS - Latency - Ch16
mfvep_os_latency_ch17	Neurophysiology-Multifocal Visual Evoked Potential-OS - Latency - Ch17
mfvep_os_latency_ch18	Neurophysiology-Multifocal Visual Evoked Potential-OS - Latency - Ch18
mfvep_os_latency_ch19	Neurophysiology-Multifocal Visual Evoked Potential-OS - Latency - Ch19
mfvep_os_latency_ch20 mfvep_os_latency_ch21	Neurophysiology-Multifocal Visual Evoked Potential-OS - Latency - Ch20 Neurophysiology-Multifocal Visual Evoked Potential-OS - Latency - Ch21
mfvep_os_latency_ch22	Neurophysiology-Multifocal Visual Evoked Potential-OS - Latency - Ch22
mfvep_os_latency_ch23	Neurophysiology-Multifocal Visual Evoked Potential-OS - Latency - Ch23
mfvep_os_latency_ch24	Neurophysiology-Multifocal Visual Evoked Potential-OS - Latency - Ch24
mfvep_os_latency_ch25 mfvep_os_latency_ch26	Neurophysiology-Multifocal Visual Evoked Potential-OS - Latency - Ch25 Neurophysiology-Multifocal Visual Evoked Potential-OS - Latency - Ch26
mfvep_os_latency_ch28	Neurophysiology-Multifocal Visual Evoked Potential-OS - Latency - Ch26
mfvep os latency ch28	Neurophysiology-Multifocal Visual Evoked Potential-OS - Latency - Ch28
mfvep_os_latency_ch29	Neurophysiology-Multifocal Visual Evoked Potential-OS - Latency - Ch29
mfvep_os_latency_ch30	Neurophysiology-Multifocal Visual Evoked Potential-OS - Latency - Ch30
mfvep_os_latency_ch31 mfvep_os_latency_ch32	Neurophysiology-Multifocal Visual Evoked Potential-OS - Latency - Ch31 Neurophysiology-Multifocal Visual Evoked Potential-OS - Latency - Ch32
mfvep_os_latency_ch33	Neurophysiology-Multifocal Visual Evoked Potential-OS - Latency - Ch33
mfvep_os_latency_ch34	Neurophysiology-Multifocal Visual Evoked Potential-OS - Latency - Ch34
mfvep_os_latency_ch35	Neurophysiology-Multifocal Visual Evoked Potential-OS - Latency - Ch35
mfvep_os_latency_ch36 mfvep_os_latency_ch37	Neurophysiology-Multifocal Visual Evoked Potential-OS - Latency - Ch36 Neurophysiology-Multifocal Visual Evoked Potential-OS - Latency - Ch37
mfvep os latency ch38	Neurophysiology-Multifocal Visual Evoked Potential-OS - Latency - Ch38
mfvep_os_latency_ch39	Neurophysiology-Multifocal Visual Evoked Potential-OS - Latency - Ch39
mfvep_os_latency_ch40	Neurophysiology-Multifocal Visual Evoked Potential-OS - Latency - Ch40
mfvep_os_latency_ch41 mfvep_os_latency_ch42	Neurophysiology-Multifocal Visual Evoked Potential-OS - Latency - Ch41 Neurophysiology-Multifocal Visual Evoked Potential-OS - Latency - Ch42
mfvep os latency ch43	Neurophysiology-Multifocal Visual Evoked Potential-OS - Latency - Ch43
mfvep_os_latency_ch44	Neurophysiology-Multifocal Visual Evoked Potential-OS - Latency - Ch44
mfvep_os_latency_ch45	Neurophysiology-Multifocal Visual Evoked Potential-OS - Latency - Ch45
mfvep_os_latency_ch46 mfvep_os_latency_ch47	Neurophysiology-Multifocal Visual Evoked Potential-OS - Latency - Ch46 Neurophysiology-Multifocal Visual Evoked Potential-OS - Latency - Ch47
mfvep os latency ch48	Neurophysiology-Multifocal Visual Evoked Potential-OS - Latency - Ch47
mfvep_os_latency_ch49	Neurophysiology-Multifocal Visual Evoked Potential-OS - Latency - Ch49
mfvep_os_latency_ch50	Neurophysiology-Multifocal Visual Evoked Potential-OS - Latency - Ch50
mfvep_os_latency_ch51	Neurophysiology-Multifocal Visual Evoked Potential-OS - Latency - Ch51
mfvep_os_latency_ch52 mfvep_os_latency_ch53	Neurophysiology-Multifocal Visual Evoked Potential-OS - Latency - Ch52 Neurophysiology-Multifocal Visual Evoked Potential-OS - Latency - Ch53
mfvep_os_latency_ch54	Neurophysiology-Multifocal Visual Evoked Potential-OS - Latency - Ch54
mfvep_os_latency_ch55	Neurophysiology-Multifocal Visual Evoked Potential-OS - Latency - Ch55
mfvep_od_amplitude_ch0	Neurophysiology-Multifocal Visual Evoked Potential-OD - amplitude - Ch0
mfvep_od_amplitude_ch1 mfvep_od_amplitude_ch2	Neurophysiology-Multifocal Visual Evoked Potential-OD - amplitude - Ch1 Neurophysiology-Multifocal Visual Evoked Potential-OD - amplitude - Ch2
mfvep_od_amplitude_ch3	Neurophysiology-Multifocal Visual Evoked Potential-OD - amplitude - Ch3
mfvep_od_amplitude_ch4	Neurophysiology-Multifocal Visual Evoked Potential-OD - amplitude - Ch4
mfvep_od_amplitude_ch5	Neurophysiology-Multifocal Visual Evoked Potential-OD - amplitude - Ch5
mfvep_od_amplitude_ch6 mfvep_od_amplitude_ch7	Neurophysiology-Multifocal Visual Evoked Potential-OD - amplitude - Ch6 Neurophysiology-Multifocal Visual Evoked Potential-OD - amplitude - Ch7
mfvep_od_amplitude_ch8	Neurophysiology-Multifocal Visual Evoked Potential-OD - amplitude - Ch8
mfvep_od_amplitude_ch9	Neurophysiology-Multifocal Visual Evoked Potential-OD - amplitude - Ch9
mfvep_od_amplitude_ch10	Neurophysiology-Multifocal Visual Evoked Potential-OD - amplitude - Ch10
mfvep_od_amplitude_ch11 mfvep_od_amplitude_ch12	Neurophysiology-Multifocal Visual Evoked Potential-OD - amplitude - Ch11 Neurophysiology-Multifocal Visual Evoked Potential-OD - amplitude - Ch12
mfvep_od_amplitude_ch13	Neurophysiology-Multifocal Visual Evoked Potential-OD - amplitude - Ch12
mfvep_od_amplitude_ch14	Neurophysiology-Multifocal Visual Evoked Potential-OD - amplitude - Ch14
mfvep_od_amplitude_ch15	Neurophysiology-Multifocal Visual Evoked Potential-OD - amplitude - Ch15
mfvep_od_amplitude_ch16	Neurophysiology-Multifocal Visual Evoked Potential-OD - amplitude - Ch16 Neurophysiology-Multifocal Visual Evoked Potential-OD - amplitude - Ch17
mfvep_od_amplitude_ch17 mfvep_od_amplitude_ch18	Neurophysiology-Multifocal Visual Evoked Potential-OD - amplitude - Ch17 Neurophysiology-Multifocal Visual Evoked Potential-OD - amplitude - Ch18
mfvep_od_amplitude_ch19	Neurophysiology-Multifocal Visual Evoked Potential-OD - amplitude - Ch19
mfvep_od_amplitude_ch20	Neurophysiology-Multifocal Visual Evoked Potential-OD - amplitude - Ch20
mfvep_od_amplitude_ch21	Neurophysiology-Multifocal Visual Evoked Potential-OD - amplitude - Ch21
mfvep_od_amplitude_ch22 mfvep_od_amplitude_ch23	Neurophysiology-Multifocal Visual Evoked Potential-OD - amplitude - Ch22 Neurophysiology-Multifocal Visual Evoked Potential-OD - amplitude - Ch23
mfvep od amplitude ch24	Neurophysiology-Multifocal Visual Evoked Potential-OD - amplitude - Ch24
mfvep_od_amplitude_ch25	Neurophysiology-Multifocal Visual Evoked Potential-OD - amplitude - Ch25
mfvep_od_amplitude_ch26	Neurophysiology-Multifocal Visual Evoked Potential-OD - amplitude - Ch26
mfvep_od_amplitude_ch27 mfvep_od_amplitude_ch28	Neurophysiology-Multifocal Visual Evoked Potential-OD - amplitude - Ch27 Neurophysiology-Multifocal Visual Evoked Potential-OD - amplitude - Ch28
mfvep od amplitude ch29	Neurophysiology-Multifocal Visual Evoked Potential-OD - amplitude - Ch29
mfvep_od_amplitude_ch30	Neurophysiology-Multifocal Visual Evoked Potential-OD - amplitude - Ch30
mfvep_od_amplitude_ch31	Neurophysiology-Multifocal Visual Evoked Potential-OD - amplitude - Ch31
mfvep_od_amplitude_ch32 mfvep_od_amplitude_ch33	Neurophysiology-Multifocal Visual Evoked Potential-OD - amplitude - Ch32 Neurophysiology-Multifocal Visual Evoked Potential-OD - amplitude - Ch33
mfvep od amplitude ch34	Neurophysiology-Multifocal Visual Evoked Potential-OD - amplitude - Ch34
mfvep_od_amplitude_ch35	Neurophysiology-Multifocal Visual Evoked Potential-OD - amplitude - Ch35
mfvep_od_amplitude_ch36	Neurophysiology-Multifocal Visual Evoked Potential-OD - amplitude - Ch36
mfvep_od_amplitude_ch37 mfvep_od_amplitude_ch38	Neurophysiology-Multifocal Visual Evoked Potential-OD - amplitude - Ch37 Neurophysiology-Multifocal Visual Evoked Potential-OD - amplitude - Ch38
mfvep od amplitude ch39	Neurophysiology-Multifocal Visual Evoked Potential-OD - amplitude - Ch39
mfvep_od_amplitude_ch40	Neurophysiology-Multifocal Visual Evoked Potential-OD - amplitude - Ch40
mfvep_od_amplitude_ch41	Neurophysiology-Multifocal Visual Evoked Potential-OD - amplitude - Ch41
mfvep_od_amplitude_ch42 mfvep_od_amplitude_ch43	Neurophysiology-Multifocal Visual Evoked Potential-OD - amplitude - Ch42 Neurophysiology-Multifocal Visual Evoked Potential-OD - amplitude - Ch43
mfvep_od_amplitude_ch44	Neurophysiology-Multifocal Visual Evoked Potential-OD - amplitude - Ch44
mfvep_od_amplitude_ch45	Neurophysiology-Multifocal Visual Evoked Potential-OD - amplitude - Ch45
mfvep_od_amplitude_ch46	Neurophysiology-Multifocal Visual Evoked Potential-OD - amplitude - Ch46
mfvep_od_amplitude_ch47 mfvep_od_amplitude_ch48	Neurophysiology-Multifocal Visual Evoked Potential-OD - amplitude - Ch47 Neurophysiology-Multifocal Visual Evoked Potential-OD - amplitude - Ch48
mfvep_od_amplitude_ch49	Neurophysiology-Multifocal Visual Evoked Potential-OD - amplitude - Ch49
mfvep_od_amplitude_ch50	Neurophysiology-Multifocal Visual Evoked Potential-OD - amplitude - Ch50
mfvep_od_amplitude_ch51	Neurophysiology-Multifocal Visual Evoked Potential-OD - amplitude - Ch51
mfvep_od_amplitude_ch52 mfvep_od_amplitude_ch53	Neurophysiology-Multifocal Visual Evoked Potential-OD - amplitude - Ch52 Neurophysiology-Multifocal Visual Evoked Potential-OD - amplitude - Ch53
mfvep_od_amplitude_ch53	Neurophysiology-Multifocal Visual Evoked Potential-OD - amplitude - Ch53
mfvep_od_amplitude_ch55	Neurophysiology-Multifocal Visual Evoked Potential-OD - amplitude - Ch55
mfvep_os_amplitude_ch0	Neurophysiology-Multifocal Visual Evoked Potential-OS - amplitude - Ch0
mfvep_os_amplitude_ch1	Neurophysiology-Multifocal Visual Evoked Potential-OS - amplitude - Ch1
mfvep_os_amplitude_ch2 mfvep_os_amplitude_ch3	Neurophysiology-Multifocal Visual Evoked Potential-OS - amplitude - Ch2 Neurophysiology-Multifocal Visual Evoked Potential-OS - amplitude - Ch3
mfvep_os_amplitude_ch4	Neurophysiology-Multifocal Visual Evoked Potential-OS - amplitude - Ch4
mfvep_os_amplitude_ch5	Neurophysiology-Multifocal Visual Evoked Potential-OS - amplitude - Ch5

variable code mfvep os amplitude ch6	Splanation     Neurophysiology-Multifocal Visual Evoked Potential-OS - amplitude - Ch6
mfvep_os_amplitude_ch7	Neurophysiology-Multifocal Visual Evoked Potential-OS - amplitude - Cho
mfvep_os_amplitude_ch8	Neurophysiology-Multifocal Visual Evoked Potential-OS - amplitude - Ch8
mfvep_os_amplitude_ch9	Neurophysiology-Multifocal Visual Evoked Potential-OS - amplitude - Ch9
mfvep_os_amplitude_ch10 mfvep_os_amplitude_ch11	Neurophysiology-Multifocal Visual Evoked Potential-OS - amplitude - Ch10 Neurophysiology-Multifocal Visual Evoked Potential-OS - amplitude - Ch11
mfvep_os_amplitude_ch12	Neurophysiology-Multifocal Visual Evoked Potential-OS - amplitude - Ch12
mfvep_os_amplitude_ch13	Neurophysiology-Multifocal Visual Evoked Potential-OS - amplitude - Ch13
mfvep_os_amplitude_ch14	Neurophysiology-Multifocal Visual Evoked Potential-OS - amplitude - Ch14
mfvep_os_amplitude_ch15	Neurophysiology-Multifocal Visual Evoked Potential-OS - amplitude - Ch15
mfvep_os_amplitude_ch16 mfvep_os_amplitude_ch17	Neurophysiology-Multifocal Visual Evoked Potential-OS - amplitude - Ch16 Neurophysiology-Multifocal Visual Evoked Potential-OS - amplitude - Ch17
mfvep_os_amplitude_ch18	Neurophysiology-Multifocal Visual Evoked Potential-OS - amplitude - Ch18
mfvep_os_amplitude_ch19	Neurophysiology-Multifocal Visual Evoked Potential-OS - amplitude - Ch19
mfvep_os_amplitude_ch20	Neurophysiology-Multifocal Visual Evoked Potential-OS - amplitude - Ch20
mfvep_os_amplitude_ch21 mfvep_os_amplitude_ch22	Neurophysiology-Multifocal Visual Evoked Potential-OS - amplitude - Ch21 Neurophysiology-Multifocal Visual Evoked Potential-OS - amplitude - Ch22
mfvep_os_amplitude_ch23	Neurophysiology-Multifocal Visual Evoked Potential-OS - amplitude - Ch23
mfvep_os_amplitude_ch24	Neurophysiology-Multifocal Visual Evoked Potential-OS - amplitude - Ch24
mfvep_os_amplitude_ch25 mfvep_os_amplitude_ch26	Neurophysiology-Multifocal Visual Evoked Potential-OS - amplitude - Ch25 Neurophysiology-Multifocal Visual Evoked Potential-OS - amplitude - Ch26
mfvep_os_amplitude_ch27	Neurophysiology-Multifocal Visual Evoked Potential-OS - amplitude - Ch20
mfvep_os_amplitude_ch28	Neurophysiology-Multifocal Visual Evoked Potential-OS - amplitude - Ch28
mfvep_os_amplitude_ch29	Neurophysiology-Multifocal Visual Evoked Potential-OS - amplitude - Ch29
mfvep_os_amplitude_ch30 mfvep_os_amplitude_ch31	Neurophysiology-Multifocal Visual Evoked Potential-OS - amplitude - Ch30 Neurophysiology-Multifocal Visual Evoked Potential-OS - amplitude - Ch31
mfvep_os_amplitude_ch32	Neurophysiology-Multifocal Visual Evoked Potential-OS - amplitude - Ch32
mfvep_os_amplitude_ch33	Neurophysiology-Multifocal Visual Evoked Potential-OS - amplitude - Ch33
mfvep_os_amplitude_ch34	Neurophysiology-Multifocal Visual Evoked Potential-OS - amplitude - Ch34
mfvep_os_amplitude_ch35 mfvep_os_amplitude_ch36	Neurophysiology-Multifocal Visual Evoked Potential-OS - amplitude - Ch35 Neurophysiology-Multifocal Visual Evoked Potential-OS - amplitude - Ch36
mfvep_os_amplitude_ch36	Neurophysiology-Multifocal Visual Evoked Potential-OS - amplitude - Ch36
mfvep_os_amplitude_ch38	Neurophysiology-Multifocal Visual Evoked Potential-OS - amplitude - Ch38
mfvep_os_amplitude_ch39	Neurophysiology-Multifocal Visual Evoked Potential-OS - amplitude - Ch39
mfvep_os_amplitude_ch40	Neurophysiology-Multifocal Visual Evoked Potential-OS - amplitude - Ch40 Neurophysiology-Multifocal Visual Evoked Potential-OS - amplitude - Ch41
mfvep_os_amplitude_ch41 mfvep_os_amplitude_ch42	Neurophysiology-Multifocal Visual Evoked Potential-OS - amplitude - Ch41
mfvep_os_amplitude_ch43	Neurophysiology-Multifocal Visual Evoked Potential-OS - amplitude - Ch43
mfvep_os_amplitude_ch44	Neurophysiology-Multifocal Visual Evoked Potential-OS - amplitude - Ch44
mfvep_os_amplitude_ch45 mfvep_os_amplitude_ch46	Neurophysiology-Multifocal Visual Evoked Potential-OS - amplitude - Ch45 Neurophysiology-Multifocal Visual Evoked Potential-OS - amplitude - Ch46
mfvep_os_amplitude_ch47	Neurophysiology-Multifocal Visual Evoked Potential-OS - amplitude - Ch40
mfvep_os_amplitude_ch48	Neurophysiology-Multifocal Visual Evoked Potential-OS - amplitude - Ch48
mfvep_os_amplitude_ch49	Neurophysiology-Multifocal Visual Evoked Potential-OS - amplitude - Ch49
mfvep_os_amplitude_ch50 mfvep_os_amplitude_ch51	Neurophysiology-Multifocal Visual Evoked Potential-OS - amplitude - Ch50 Neurophysiology-Multifocal Visual Evoked Potential-OS - amplitude - Ch51
mfvep_os_amplitude_ch52	Neurophysiology-Multifocal Visual Evoked Potential-OS - amplitude - Ch51
mfvep_os_amplitude_ch53	Neurophysiology-Multifocal Visual Evoked Potential-OS - amplitude - Ch53
mfvep_os_amplitude_ch54	Neurophysiology-Multifocal Visual Evoked Potential-OS - amplitude - Ch54
mfvep_os_amplitude_ch55	Neurophysiology-Multifocal Visual Evoked Potential-OS - amplitude - Ch55
mfvep_mean_od_latency mfvep_mean_od_amplitude	Neurophysiology-Multifocal Visual Evoked Potential-OD - mean value - latency Neurophysiology-Multifocal Visual Evoked Potential-OD - mean value - amplitude
mfvep_mean_os_latency	Neurophysiology-Multifocal Visual Evoked Potential-OS Average Latency
mfvep_mean_os_amplitude	Neurophysiology-Multifocal Visual Evoked Potential-OS - mean value - amplitude
mfvep_complete	Neurophysiology-Multifocal Visual Evoked Potential-Complete?
va_date va_time	Neurophysiology-visual acuity-date Neurophysiology-visual acuity-time
va_operator	Neurophysiology-visual acuity-operator
va_comments	Neurophysiology-visual acuity-Remarks
va_correction va_od	Neurophysiology-visual acuity-correction Neurophysiology-visual acuity-OD - VA measurement
va_os	Neurophysiology-visual acuity-OS - VA measurement
va_ou	Neurophysiology-visual acuity-OU - VA measurement
etdrs_od_la	ETDRS (Early-Treatment Diabetic Retinopathy Study)-OD - ETDRS 100% Letter Acuity
etdrs_od_va etdrs_os_la	ETDRS (Early-Treatment Diabetic Retinopathy Study)-OD - ETDRS 100% decimal visual acuity ETDRS (Early-Treatment Diabetic Retinopathy Study)-OS - ETDRS 100% Letter Acuity
etdrs_os_va	ETDRS (Early-Treatment Diabetic Retinopathy Study)-OS - ETDRS 100% decimal visual acuity
etdrs_ou_la	ETDRS (Early-Treatment Diabetic Retinopathy Study)-OU - ETDRS 100% Letter Acuity
etdrs_ou_va	ETDRS (Early-Treatment Diabetic Retinopathy Study)-OU - ETDRS 100% decimal visual acuity
sloan25_od_la sloan25_od_va	ETDRS (Early-Treatment Diabetic Retinopathy Study)-OD - Sloan 2.5% Letter Acuity ETDRS (Early-Treatment Diabetic Retinopathy Study)-OD - Sloan 2.5% decimal visual acuity
sloan25_os_la	ETDRS (Early-Treatment Diabetic Retinopathy Study)-OS - Sloan 2.5% Letter Acuity
sloan25_os_va	ETDRS (Early-Treatment Diabetic Retinopathy Study)-OS - Sloan 2.5% decimal visual acuity
sloan25_ou_la sloan25_ou_va	ETDRS (Earty-Treatment Diabetic Retinopathy Study)-OU - Sloan 2.5% Letter Acuity ETDRS (Early-Treatment Diabetic Retinopathy Study)-OU - Sloan 2.5% decimal visual acuity
sioan25_ou_va va_hoch_und_niedrigkontrastsehtafeln_complete	Neurophysiology-visual acuity-low Contrast Test-Complete?
fact_date	Neurophysiology-visual acuity-Vision Contrast Test-Functional Acuity Contrast Test (FACT) -date
fact_operator	Neurophysiology-visual acuity-Vision Contrast Test-Functional Acuity Contrast Test (FACT) -operator
fact_od_a	Neurophysiology-visual acuity-Vision Contrast Test-Functional Acuity Contrast Test (FACT) -OD - A Neurophysiology-visual acuity-Vision Contrast Test-Functional Acuity Contrast Test (FACT) -OD - B
fact_od_b fact_od_c	Neurophysiology-visual acuity-vision Contrast Test-Functional Acuity Contrast Test (FACT) - OD - B Neurophysiology-visual acuity-Vision Contrast Test-Functional Acuity Contrast Test (FACT) - OD - C
fact_od_d	Neurophysiology-visual acuity-Vision Contrast Test-Functional Acuity Contrast Test (FACT) -OD - D
fact_od_e	Neurophysiology-visual acuity-Vision Contrast Test-Functional Acuity Contrast Test (FACT) -OD - E
fact_od_auc	Neurophysiology-visual acuity-Vision Contrast Test-Functional Acuity Contrast Test (FACT) -OD - AUC Neurophysiology-visual acuity-Vision Contrast Test-Functional Acuity Contrast Test (FACT) -OS - A
fact_os_a fact_os_b	Neurophysiology-visual acuity-vision Contrast Test-Functional Acuity Contrast Test (FACT) -OS - A Neurophysiology-visual acuity-Vision Contrast Test-Functional Acuity Contrast Test (FACT) -OS - B
fact_os_c	Neurophysiology-visual acuity-Vision Contrast Test-Functional Acuity Contrast Test (FACT) -OS - C
fact_os_d	Neurophysiology-visual acuity-Vision Contrast Test-Functional Acuity Contrast Test (FACT) -OS - D
fact os e	Neurophysiology-visual acuity-Vision Contrast Test-Functional Acuity Contrast Test (FACT) -OS - E Neurophysiology-visual acuity-Vision Contrast Test-Functional Acuity Contrast Test (FACT) -OS - AUC
fact_os_auc	Neurophysiology-visual acuity-Vision Contrast Test-Functional Acuity Contrast Test (FACT) -OU - A
	Neurophysiology-visual acuity-Vision Contrast Test-Functional Acuity Contrast Test (FACT) -OU - A Neurophysiology-visual acuity-Vision Contrast Test-Functional Acuity Contrast Test (FACT) -OU - B
fact_os_auc fact_ou_a fact_ou_b fact_ou_c	Neurophysiology-visual acuity-Vision Contrast Test-Functional Acuity Contrast Test (FACT) -OU - B Neurophysiology-visual acuity-Vision Contrast Test-Functional Acuity Contrast Test (FACT) -OU - C
fact_os_auc fact_ou_a fact_ou_b fact_ou_c fact_ou_d	Neurophysiology-visual acuity-Vision Contrast Test-Functional Acuity Contrast Test (FACT) -OU - B Neurophysiology-visual acuity-Vision Contrast Test-Functional Acuity Contrast Test (FACT) -OU - C Neurophysiology-visual acuity-Vision Contrast Test-Functional Acuity Contrast Test (FACT) -OU - D
fact_os_auc fact_ou_a fact_ou_b fact_ou_c fact_ou_d fact_ou_d fact_ou_e	Neurophysiology-visual acuity-Vision Contrast Test-Functional Acuity Contrast Test (FACT) -OU - B Neurophysiology-visual acuity-Vision Contrast Test-Functional Acuity Contrast Test (FACT) -OU - C Neurophysiology-visual acuity-Vision Contrast Test-Functional Acuity Contrast Test (FACT) -OU - D Neurophysiology-visual acuity-Vision Contrast Test-Functional Acuity Contrast Test (FACT) -OU - D
fact_os_auc fact_ou_a fact_ou_b fact_ou_c fact_ou_d	Neurophysiology-visual acuity-Vision Contrast Test-Functional Acuity Contrast Test (FACT) -OU - B Neurophysiology-visual acuity-Vision Contrast Test-Functional Acuity Contrast Test (FACT) -OU - C Neurophysiology-visual acuity-Vision Contrast Test-Functional Acuity Contrast Test (FACT) -OU - D
fact_os_auc fact_ou_a fact_ou_b fact_ou_c fact_ou_d fact_ou_e fact_ou_auc	Neurophysiology-visual acuity-Vision Contrast Test-Functional Acuity Contrast Test (FACT) -OU - B Neurophysiology-visual acuity-Vision Contrast Test-Functional Acuity Contrast Test (FACT) -OU - C Neurophysiology-visual acuity-Vision Contrast Test-Functional Acuity Contrast Test (FACT) -OU - D Neurophysiology-visual acuity-Vision Contrast Test-Functional Acuity Contrast Test (FACT) -OU - D Neurophysiology-visual acuity-Vision Contrast Test-Functional Acuity Contrast Test (FACT) -OU - E Neurophysiology-visual acuity-Vision Contrast Test-Functional Acuity Contrast Test (FACT) -OU - AUC Neurophysiology-visual acuity-Vision Contrast Test-Functional Acuity Contrast Test (FACT) -OU - AUC Neurophysiology-visual acuity-Kerato Refracto-Tonometry-date
fact_os_auc fact_ou_a fact_ou_b fact_ou_c fact_ou_c fact_ou_d fact_ou_e fact_ou_auc fact_kontrastsehen_complete rkt_date rkt_time	Neurophysiology-visual acuity-Vision Contrast Test-Functional Acuity Contrast Test (FACT) -OU - B Neurophysiology-visual acuity-Vision Contrast Test-Functional Acuity Contrast Test (FACT) -OU - C Neurophysiology-visual acuity-Vision Contrast Test-Functional Acuity Contrast Test (FACT) -OU - D Neurophysiology-visual acuity-Vision Contrast Test-Functional Acuity Contrast Test (FACT) -OU - E Neurophysiology-visual acuity-Vision Contrast Test-Functional Acuity Contrast Test (FACT) -OU - AUC Neurophysiology-visual acuity-Vision Contrast Test-Functional Acuity Contrast Test (FACT) -OU - AUC Neurophysiology-visual acuity-Vision Contrast Test-Functional Acuity Contrast Test (FACT) -OU - AUC Neurophysiology-visual acuity-Kerato-Refracto-Tonometry-date Neurophysiology-visual acuity-Kerato-Refracto-Tonometry-Time
fact_os_auc fact_ou_a fact_ou_b fact_ou_c fact_ou_d fact_ou_e fact_ou_auc fact_kontrastsehen_complete rkt_date	Neurophysiology-visual acuity-Vision Contrast Test-Functional Acuity Contrast Test (FACT) -OU - B Neurophysiology-visual acuity-Vision Contrast Test-Functional Acuity Contrast Test (FACT) -OU - C Neurophysiology-visual acuity-Vision Contrast Test-Functional Acuity Contrast Test (FACT) -OU - D Neurophysiology-visual acuity-Vision Contrast Test-Functional Acuity Contrast Test (FACT) -OU - D Neurophysiology-visual acuity-Vision Contrast Test-Functional Acuity Contrast Test (FACT) -OU - E Neurophysiology-visual acuity-Vision Contrast Test-Functional Acuity Contrast Test (FACT) -OU - AUC Neurophysiology-visual acuity-Vision Contrast Test-Functional Acuity Contrast Test (FACT) -OU - AUC Neurophysiology-visual acuity-Kerato Refracto-Tonometry-date

variable code

ref\_od\_cyl ref\_od\_axis ref\_os\_sph ref\_os\_cyl ref\_os\_axis kerato\_od\_rave kerato\_os\_rave tono\_od tono\_os rkt\_autorefraktokeratotonometrie\_complete peri\_date peri\_time peri\_operator peri\_comments peri device peri\_protocol peri\_protocol\_other peri\_od\_md peri\_od\_md peri\_od\_psd peri\_os\_md peri\_os\_psd perimetrie\_complete hrr\_date hrr\_time hrr\_operator hrr\_comments hrr\_light hrr\_od\_plate5 hrr\_od\_plate6 hrr\_od\_plate7 hrr\_od\_plate9 hrr\_od\_plate10 hrr\_od\_plate10 hrr\_od\_plate11 hrr\_od\_plate12 hrr\_od\_plate13 hrr\_od\_plate14 hrr\_od\_plate15 hrr\_od\_plate16 hrr\_od\_plate17 hrr\_od\_plate18 hrr\_od\_plate18 hrr\_od\_plate19 hrr\_od\_plate20 hrr\_od\_plate21 hrr\_od\_plate22 hrr\_od\_plate22 hrr\_od\_plate23 hrr\_od\_plate24 hrr\_os\_plate5 hrr\_os\_plate6 hrr\_os\_plate7 hrr\_os\_plate8 hrr\_os\_plate9 hrr\_os\_plate10 hrr\_os\_plate11 hrr\_os\_plate12 hrr\_os\_plate13 hrr\_os\_plate14 hrr\_os\_plate15 hrr\_os\_plate16 hrr\_os\_plate17 hrr\_os\_plate18 hrr\_os\_plate19 hrr\_os\_plate20 hrr\_os\_plate21 hrr\_os\_plate22 hrr\_os\_plate22 hrr\_os\_plate23 hrr\_os\_plate24 hrr\_farbsehtafeln\_complete brbn\_date brbn\_time brbn\_operator brbn\_comments brbn\_srt\_lts\_1 brbn\_srt\_lts\_2 brbn\_srt\_lts\_3 brbn\_srt\_lts\_4 brbn\_srt\_lts\_5 brbn\_srt\_lts\_6 brbn\_srtcltr\_1 brbn\_srt\_cltr\_2 brbn\_srt\_cltr\_3 brbn\_srt\_cltr\_4 brbn\_srt\_cltr\_5 brbn\_srt\_cltr\_6 brbn\_srt\_dr brbn\_spat\_1 brbn\_spat\_2

Explanation Neurophysiology-visual acuity-Kerato-Refracto-Tonometry-OD - Cyl
Neurophysiology-visual acuity-Kerato-Refracto-Tonometry-OD - Cyr
Neurophysiology-visual acuity-Kerato-Refracto-Tonometry-OS - Sph
Neurophysiology-visual acuity-Kerato-Refracto-Tonometry-OS - Cyl
Neurophysiology-visual acuity-Kerato-Refracto-Tonometry-OS - Axis
Neurophysiology-visual acuity-Kerato-Refracto-Tonometry-OD - R average
Neurophysiology-visual acuity-Kerato-Refracto-Tonometry-OS - R average
Neurophysiology-visual acuity-Kerato-Refracto-Tonometry-OD - mean pressure
Neurophysiology-visual acuity-Kerato-Refracto-Tonometry-OS - mean pressure Neurophysiology-visual acuity-Kerato-Refracto-Tonometry-Complete?
Neurophysiology-visual acuity-Renato-ronomeny-complete?
Neurophysiology-visual acuity-Perimetry-time
Neurophysiology-visual acuity-Perimetry-operator
Neurophysiology-visual acuity-Perimetry-Remarks
Neurophysiology-visual acuity-Perimetry-device
Neurophysiology-visual acuity-Perimetry-protocol
Neurophysiology-visual acuity-Perimetry-Information on the protocol used
Neurophysiology-visual acuity-Perimetry-MD right eye Neurophysiology-visual acuity-Perimetry-PSD right eye
Neurophysiology-visual acuity-Perimetry-MD left eye
Neurophysiology-visual acuity-Perimetry-PSD left eye
Neurophysiology-visual acuity-Perimetry-Complete?
Neurophysiology-visual acuity-color vision-date
Neurophysiology-visual acuity-color vision-time
Neurophysiology-visual acuity-color vision-operator
Neurophysiology-visual acuity-color vision-Remarks Neurophysiology-visual acuity-color vision-lighting
Neurophysiology-visual acuity-color vision-Plate 5
Neurophysiology-visual acuity-color vision-Plate 6
Neurophysiology-visual acuity-color vision-Plate 7
Neurophysiology-visual acuity-color vision-Plate 8
Neurophysiology-visual acuity-color vision-Plate 9
Neurophysiology-visual acuity-color vision-Plate 10
Neurophysiology-visual acuity-color vision-Plate 11
Neurophysiology-visual acuity-color vision-Plate 12 Neurophysiology-visual acuity-color vision-Plate 13
Neurophysiology-visual acuity-color vision-Plate 14
Neurophysiology-visual acuity-color vision-Plate 15
Neurophysiology-visual acuity-color vision-Plate 16
Neurophysiology-visual acuity-color vision-Plate 17
Neurophysiology-visual acuity-color vision-Plate 18
Neurophysiology-visual acuity-color vision-Plate 19
Neurophysiology-visual acuity-color vision-Plate 20
Neurophysiology-visual acuity-color vision-Plate 21 Neurophysiology-visual acuity-color vision-Plate 22
Neurophysiology-visual acuity-color vision-Plate 23
Neurophysiology-visual acuity-color vision-Plate 24
Neurophysiology-visual acuity-color vision-Plate 5
Neurophysiology-visual acuity-color vision-Plate 6
Neurophysiology-visual acuity-color vision-Plate 7
Neurophysiology-visual acuity-color vision-Plate 8
Neurophysiology-visual acuity-color vision-Plate 9
Neurophysiology-visual acuity-color vision-Plate 10 Neurophysiology-visual acuity-color vision-Plate 11
Neurophysiology-visual acuity-color vision-Plate 12
Neurophysiology-visual acuity-color vision-Plate 13
Neurophysiology-visual acuity-color vision-Plate 14
Neurophysiology-visual acuity-color vision-Plate 15
Neurophysiology-visual acuity-color vision-Plate 16
Neurophysiology-visual acuity-color vision-Plate 17 Neurophysiology visual acuity-color vision-Plate 18
Neurophysiology-visual acuity-color vision-Plate 18 Neurophysiology-visual acuity-color vision-Plate 19
Neurophysiology-visual acuity-color vision-Plate 20
Neurophysiology-visual acuity-color vision-Plate 21
Neurophysiology-visual acuity-color vision-Plate 22
Neurophysiology-visual acuity-color vision-Plate 23
Neurophysiology-visual acuity-color vision-Plate 24
Neurophysiology-visual acuity-color vision-Complete?
Neuropsychology-Repeatable Battery of Neuropsychological Tests (BRBN)-date Neuropsychology-Repeatable Battery of Neuropsychological Tests (BRBN)-time
Neuropsychology-Repeatable Battery of Neuropsychological Tests (BRBN)-operator
Neuropsychology-Repeatable Battery of Neuropsychological Tests (BRBN)-Remarks
Neuropsychology-Repeatable Battery of Neuropsychological Tests (BRBN)-Selective Reminding Test (SRT)-
SRT-LTS 1
Neuropsychology-Repeatable Battery of Neuropsychological Tests (BRBN)-Selective Reminding Test (SRT)-
SRT-LTS 2
Neuropsychology-Repeatable Battery of Neuropsychological Tests (BRBN)-Selective Reminding Test (SRT)-
SRT-LTS 3 Neuropsychology-Repeatable Battery of Neuropsychological Tests (BRBN)-Selective Reminding Test (SRT)-
SRT-LTS 4
Neuropsychology-Repeatable Battery of Neuropsychological Tests (BRBN)-Selective Reminding Test (SRT)-
SRT-LTS 5
Neuropsychology-Repeatable Battery of Neuropsychological Tests (BRBN)-Selective Reminding Test (SRT)-
SRT-LTS 6
Neuropsychology-Repeatable Battery of Neuropsychological Tests (BRBN)-Selective Reminding Test (SRT)-
SRT-CLTR 1
SRT-CLTR 1 Neuropsychology-Repeatable Battery of Neuropsychological Tests (BRBN)-Selective Reminding Test (SRT)-
SRT-CLTR 1 Neuropsychology-Repeatable Battery of Neuropsychological Tests (BRBN)-Selective Reminding Test (SRT)- SRT-CLTR 2
SRT-CLTR 1 Neuropsychology-Repeatable Battery of Neuropsychological Tests (BRBN)-Selective Reminding Test (SRT)- SRT-CLTR 2 Neuropsychology-Repeatable Battery of Neuropsychological Tests (BRBN)-Selective Reminding Test (SRT)-
SRT-CLTR 1 Neuropsychology-Repeatable Battery of Neuropsychological Tests (BRBN)-Selective Reminding Test (SRT)- SRT-CLTR 2 Neuropsychology-Repeatable Battery of Neuropsychological Tests (BRBN)-Selective Reminding Test (SRT)- SRT-CLTR 3
SRT-CLTR 1 Neuropsychology-Repeatable Battery of Neuropsychological Tests (BRBN)-Selective Reminding Test (SRT)- SRT-CLTR 2 Neuropsychology-Repeatable Battery of Neuropsychological Tests (BRBN)-Selective Reminding Test (SRT)-
SRT-CLTR 1 Neuropsychology-Repeatable Battery of Neuropsychological Tests (BRBN)-Selective Reminding Test (SRT)- SRT-CLTR 2 Neuropsychology-Repeatable Battery of Neuropsychological Tests (BRBN)-Selective Reminding Test (SRT)- SRT-CLTR 3 Neuropsychology-Repeatable Battery of Neuropsychological Tests (BRBN)-Selective Reminding Test (SRT)-
SRT-CLTR 1 Neuropsychology-Repeatable Battery of Neuropsychological Tests (BRBN)-Selective Reminding Test (SRT)- SRT-CLTR 2 Neuropsychology-Repeatable Battery of Neuropsychological Tests (BRBN)-Selective Reminding Test (SRT)- SRT-CLTR 3 Neuropsychology-Repeatable Battery of Neuropsychological Tests (BRBN)-Selective Reminding Test (SRT)- SRT-CLTR 4 Neuropsychology-Repeatable Battery of Neuropsychological Tests (BRBN)-Selective Reminding Test (SRT)- SRT-CLTR 5
SRT-CLTR 1 Neuropsychology-Repeatable Battery of Neuropsychological Tests (BRBN)-Selective Reminding Test (SRT)- SRT-CLTR 2 Neuropsychology-Repeatable Battery of Neuropsychological Tests (BRBN)-Selective Reminding Test (SRT)- SRT-CLTR 3 Neuropsychology-Repeatable Battery of Neuropsychological Tests (BRBN)-Selective Reminding Test (SRT)- SRT-CLTR 4 Neuropsychology-Repeatable Battery of Neuropsychological Tests (BRBN)-Selective Reminding Test (SRT)- SRT-CLTR 5 Neuropsychology-Repeatable Battery of Neuropsychological Tests (BRBN)-Selective Reminding Test (SRT)- SRT-CLTR 5
SRT-CLTR 1 Neuropsychology-Repeatable Battery of Neuropsychological Tests (BRBN)-Selective Reminding Test (SRT)- SRT-CLTR 2 Neuropsychology-Repeatable Battery of Neuropsychological Tests (BRBN)-Selective Reminding Test (SRT)- SRT-CLTR 3 Neuropsychology-Repeatable Battery of Neuropsychological Tests (BRBN)-Selective Reminding Test (SRT)- SRT-CLTR 4 Neuropsychology-Repeatable Battery of Neuropsychological Tests (BRBN)-Selective Reminding Test (SRT)- SRT-CLTR 5 Neuropsychology-Repeatable Battery of Neuropsychological Tests (BRBN)-Selective Reminding Test (SRT)- SRT-CLTR 6
SRT-CLTR 1 Neuropsychology-Repeatable Battery of Neuropsychological Tests (BRBN)-Selective Reminding Test (SRT)- SRT-CLTR 2 Neuropsychology-Repeatable Battery of Neuropsychological Tests (BRBN)-Selective Reminding Test (SRT)- SRT-CLTR 3 Neuropsychology-Repeatable Battery of Neuropsychological Tests (BRBN)-Selective Reminding Test (SRT)- SRT-CLTR 4 Neuropsychology-Repeatable Battery of Neuropsychological Tests (BRBN)-Selective Reminding Test (SRT)- SRT-CLTR 5 Neuropsychology-Repeatable Battery of Neuropsychological Tests (BRBN)-Selective Reminding Test (SRT)- SRT-CLTR 5 Neuropsychology-Repeatable Battery of Neuropsychological Tests (BRBN)-Selective Reminding Test (SRT)- SRT-CLTR 6 Neuropsychology-Repeatable Battery of Neuropsychological Tests (BRBN)-Selective Reminding Test (SRT)- SRT-CLTR 6
SRT-CLTR 1 Neuropsychology-Repeatable Battery of Neuropsychological Tests (BRBN)-Selective Reminding Test (SRT)- SRT-CLTR 2 Neuropsychology-Repeatable Battery of Neuropsychological Tests (BRBN)-Selective Reminding Test (SRT)- SRT-CLTR 3 Neuropsychology-Repeatable Battery of Neuropsychological Tests (BRBN)-Selective Reminding Test (SRT)- SRT-CLTR 4 Neuropsychology-Repeatable Battery of Neuropsychological Tests (BRBN)-Selective Reminding Test (SRT)- SRT-CLTR 5 Neuropsychology-Repeatable Battery of Neuropsychological Tests (BRBN)-Selective Reminding Test (SRT)- SRT-CLTR 5 Neuropsychology-Repeatable Battery of Neuropsychological Tests (BRBN)-Selective Reminding Test (SRT)- SRT-CLTR 6 Neuropsychology-Repeatable Battery of Neuropsychological Tests (BRBN)-Selective Reminding Test (SRT)- SRT-CLTR 6 Neuropsychology-Repeatable Battery of Neuropsychological Tests (BRBN)-Selective Reminding Test (SRT)- SRT-CLTR 6
SRT-CLTR 1 Neuropsychology-Repeatable Battery of Neuropsychological Tests (BRBN)-Selective Reminding Test (SRT)- SRT-CLTR 2 Neuropsychology-Repeatable Battery of Neuropsychological Tests (BRBN)-Selective Reminding Test (SRT)- SRT-CLTR 3 Neuropsychology-Repeatable Battery of Neuropsychological Tests (BRBN)-Selective Reminding Test (SRT)- SRT-CLTR 4 Neuropsychology-Repeatable Battery of Neuropsychological Tests (BRBN)-Selective Reminding Test (SRT)- SRT-CLTR 5 Neuropsychology-Repeatable Battery of Neuropsychological Tests (BRBN)-Selective Reminding Test (SRT)- SRT-CLTR 6 Neuropsychology-Repeatable Battery of Neuropsychological Tests (BRBN)-Selective Reminding Test (SRT)- SRT-CLTR 6 Neuropsychology-Repeatable Battery of Neuropsychological Tests (BRBN)-Selective Reminding Test (SRT)- SRT-DR Neuropsychology-Repeatable Battery of Neuropsychological Tests (BRBN)-Selective Reminding Test (SRT)- SRT-DR
SRT-CLTR 1 Neuropsychology-Repeatable Battery of Neuropsychological Tests (BRBN)-Selective Reminding Test (SRT)- SRT-CLTR 2 Neuropsychology-Repeatable Battery of Neuropsychological Tests (BRBN)-Selective Reminding Test (SRT)- SRT-CLTR 3 Neuropsychology-Repeatable Battery of Neuropsychological Tests (BRBN)-Selective Reminding Test (SRT)- SRT-CLTR 4 Neuropsychology-Repeatable Battery of Neuropsychological Tests (BRBN)-Selective Reminding Test (SRT)- SRT-CLTR 5 Neuropsychology-Repeatable Battery of Neuropsychological Tests (BRBN)-Selective Reminding Test (SRT)- SRT-CLTR 6 Neuropsychology-Repeatable Battery of Neuropsychological Tests (BRBN)-Selective Reminding Test (SRT)- SRT-DR Neuropsychology-Repeatable Battery of Neuropsychological Tests (BRBN)-Selective Reminding Test (SRT)- SRT-DR Neuropsychology-Repeatable Battery of Neuropsychological Tests (BRBN)-Selective Reminding Test (SRT)- SRT-DR
SRT-CLTR 1 Neuropsychology-Repeatable Battery of Neuropsychological Tests (BRBN)-Selective Reminding Test (SRT)- SRT-CLTR 2 Neuropsychology-Repeatable Battery of Neuropsychological Tests (BRBN)-Selective Reminding Test (SRT)- SRT-CLTR 3 Neuropsychology-Repeatable Battery of Neuropsychological Tests (BRBN)-Selective Reminding Test (SRT)- SRT-CLTR 4 Neuropsychology-Repeatable Battery of Neuropsychological Tests (BRBN)-Selective Reminding Test (SRT)- SRT-CLTR 5 Neuropsychology-Repeatable Battery of Neuropsychological Tests (BRBN)-Selective Reminding Test (SRT)- SRT-CLTR 6 Neuropsychology-Repeatable Battery of Neuropsychological Tests (BRBN)-Selective Reminding Test (SRT)- SRT-CLTR 6 Neuropsychology-Repeatable Battery of Neuropsychological Tests (BRBN)-Selective Reminding Test (SRT)- SRT-DR Neuropsychology-Repeatable Battery of Neuropsychological Tests (BRBN)-Selective Reminding Test (SRT)- SRT-DR

variable code	Neuropsychology-Repeatable Battery of Neuropsychological Tests (BRBN)-Spatial Recall Test (SPAT)-SPAT							
brbn_spat_3	3 Neuropsychology Depostoble Pottopy of Neuropsychological Tests (PDPN), Spatial Decall Test (SDAT), SDAT							
brbn_spat_dr	Neuropsychology-Repeatable Battery of Neuropsychological Tests (BRBN)-Spatial Recall Test (SPAT)-SPAT- DR							
brbn_sdmt	Neuropsychology-Repeatable Battery of Neuropsychological Tests (BRBN)-Symbol-Digit-Modalitiy-Test (SDMT)-SDMT Neuropsychology Repeatable Battery of Neuropsychological Tests (BRBN) Based Auditory Serial Addition							
brbn_pasat3	Neuropsychology-Repeatable Battery of Neuropsychological Tests (BRBN)-Paced Auditory Serial Addition Test (PASAT)-PASAT-3							
brbn_pasat2	Neuropsychology-Repeatable Battery of Neuropsychological Tests (BRBN)-Paced Auditory Serial Addition Test (PASAT)-PASAT-2							
brbn_wlg_korr	Neuropsychology-Repeatable Battery of Neuropsychological Tests (BRBN)-Word List Generation (WLG)-WLG corr.							
brbn_wlg_pers	Neuropsychology-Repeatable Battery of Neuropsychological Tests (BRBN)-Word List Generation (WLG)-WLG pers.							
brbn_wlg_intru	Neuropsychology-Repeatable Battery of Neuropsychological Tests (BRBN)-Word List Generation (WLG)-WLG intru.							
brbn_neuropsychologische_testbatterie_complete	Neuropsychology-Repeatable Battery of Neuropsychological Tests (BRBN)-Complete?							
nicotin_fragebogen_aktivrauchen_timestamp nicotin_1a	substance abuse-smoking-active-Survey timestamp substance abuse-smoking-active-1a. Have you smoked regularly for more than 6 months in your life?							
nicotin_1b	substance abuse-smoking-active-1b. When did you start smoking regularly? Aged:							
nicotin_2a nicotin_2b_cigarettes	substance abuse-smoking-active-2a. Do you currently smoke - even if only occasionally? substance abuse-smoking-active-Cigarettes							
nicotin_2b_cigars	substance abuse-smoking-active-Cigars, cigarillos, cheroots							
nicotin_2b_pipes nicotin_2b_electric	substance abuse-smoking-active-Pipes substance abuse-smoking-active-Electric cigarettes							
nicotin_2c_cigarettes	substance abuse-smoking-active-Cigarettes							
nicotin_2c_cigars nicotin_2c_pipes	substance abuse-smoking-active-Cigars, cigarillos, cheroots substance abuse-smoking-active-Pipes							
nicotin_2c_electric nicotin_2d	substance abuse-smoking-active-Electric cigarettes substance abuse-smoking-active-Aged							
nicotin_3_cigarettes	substance abuse-smoking-active-Aged substance abuse-smoking-active-Cigarettes							
nicotin_3_cigars nicotin_3_pipes	substance abuse-smoking-active-Cigars, cigarillos, cheroots substance abuse-smoking-active-Pipes							
nicotin_3_electric	substance abuse-smoking-active-ripes							
nicotin_fragebogen_aktivrauchen_complete	substance abuse-smoking-active-Complete? substance abuse-alcohol-Survey timestamp							
audits_fragebogen_zum_alkoholkonsum_timestamp audit_a	substance abuse-alcohol-a) How often do you drink alcohol?							
audit_b	substance abuse-alcohol-b) If you drink alcohol in one day, how many alcoholic beverages do you typically drink?							
audits_fragebogen_zum_alkoholkonsum_complete	substance abuse-alcohol-Complete?							
vas_visuelle_analogskalen_timestamp vas_general	Visual analogue scale-Survey timestamp Visual analogue scale-general							
vas_fatigue	Visual analogue scale-fatigue							
vas_pain vas_cognition	Visual analogue scale-pain Visual analogue scale-cognition							
vas_visuelle_analogskalen_complete	Visual analogue scale-Complete?							
sf36_fragebogen_zum_gesundheitszustand_timestamp sf36_ghp1	Short Form (36) Health Survey-Survey timestamp Short Form (36) Health Survey-1. How would you describe your general health?							
sf36_hchange1	Short Form (36) Health Survey-2. Compared to last year, how would you describe your current state of							
	health? Short Form (36) Health Survey-3a. DEMANDING ACTIVITIES, e.g. running fast, lifting heavy objects,							
sf36_pfi01	engaging in strenuous sports							
sf36_pfi02	Short Form (36) Health Survey-3b. MODERATE ACTIVITIES, e.g. Moving a table, vacuuming, bowling, playing golf							
sf36_pfi03 sf36_pfi04	Short Form (36) Health Survey-3c. Lifting and carrying shopping bags Short Form (36) Health Survey-3d. Climb SEVERAL stair landings							
sf36_pfi05	Short Form (36) Health Survey-3e. Climb ONE landing							
sf36_pfi06 sf36_pfi07	Short Form (36) Health Survey-3f. bend, kneel, stoop Short Form (36) Health Survey-3g. Walk MORE THAN 1 kilometer on foot							
sf36_pfi08	Short Form (36) Health Survey-3h. WALK SEVERAL intersections far							
sf36_pfi09 sf36_pfi10	Short Form (36) Health Survey-3i. Go ONE crossroad on foot Short Form (36) Health Survey-3y. bathe or get dressed							
sf36_rolph1	Short Form (36) Health Survey-4a. I couldn't work as long as usual							
sf36_rolph2 sf36_rolph3	Short Form (36) Health Survey-4b. I did less than I wanted Short Form (36) Health Survey-4c. I could only do certain things							
sf36_rolph4	Short Form (36) Health Survey-4d. I had difficulty executing							
sf36_rolem1 sf36_rolem2	Short Form (36) Health Survey-5a. I couldn't work as long as usual Short Form (36) Health Survey-5b. I did less than I wanted							
sf36_rolem3	Short Form (36) Health Survey-5c. I couldn't work as carefully as usual							
sf36_soc1	Short Form (36) Health Survey-6. To what extent have your physical health or emotional problems impaired your normal contact with family members, friends, neighbors or acquaintances in the PAST 4 WEEKS?							
sf36_pain1	Short Form (36) Health Survey-7. How bad was your pain in the PAST 4 WEEKS? Short Form (36) Health Survey-8. To what extent has the pain prevented you from doing your daily activities at							
sf36_pain2	home and at work in the PAST 4 WEEKS?							
sf36_vital1 sf36_mhi1	Short Form (36) Health Survey-9a full swing? Short Form (36) Health Survey-9b Very Nervous?							
sf36_mhi2	Short Form (36) Health Survey-9c so depressed that nothing could cheer you up?							
sf36_mhi3 sf36_vital2	Short Form (36) Health Survey-9d calm and relaxed? Short Form (36) Health Survey-9e full of energy?							
sf36_mhi4	Short Form (36) Health Survey-9f discouraged and sad?							
sf36_vital3 sf36_mhi5	Short Form (36) Health Survey-9g exhausted? Short Form (36) Health Survey-9h happy?							
sf36_vital4	Short Form (36) Health Survey-9i tired?							
sf36_soc2	Short Form (36) Health Survey-10. How often have your physical health or emotional problems impaired your contacts with other people (visits to friends, relatives, etc.) in the PAST 4 WEEKS?							
sf36_ghp2	Short Form (36) Health Survey-11a. I seem to get sick a little easier than others.							
sf36_ghp3 sf36_ghp4	Short Form (36) Health Survey-11b. I am just as healthy as everyone else I know. Short Form (36) Health Survey-11c. I expect my health to decline.							
sf36_ghp5 sf36_fragebogen_zum_gesundheitszustand_complete	Short Form (36) Health Survey-11d. I am in excellent health. Short Form (36) Health Survey-Complete?							
fss_fatigue_severity_scale_timestamp	Psychometrics-Fatigue Severity Scale (FSS)-Survey timestamp							
fss_1 fss_2	Psychometrics-Fatigue Severity Scale (FSS)-1. My motivation is lower when I am fatigued. Psychometrics-Fatigue Severity Scale (FSS)-2. Exercise brings on my fatigue.							
fss_3	Psychometrics-Fatigue Severity Scale (FSS)-3. I am easily fatigued.							
fss_4 fss_5	Psychometrics-Fatigue Severity Scale (FSS)-4. Fatigue interferes with my physical functioning. Psychometrics-Fatigue Severity Scale (FSS)-5. Fatigue causes frequent problems for me.							
fss_6	Psychometrics-Fatigue Severity Scale (FSS)-6. My fatigue prevents sustained physical functioning.							
fss_7	Psychometrics-Fatigue Severity Scale (FSS)-7. Fatigue interferes with carrying out certain duties and responsibilities.							
fss_8	Psychometrics-Fatigue Severity Scale (FSS)-8. Fatigue is among my three most disabling symptoms.							
fss_9 fss_fatigue_severity_scale_complete	Psychometrics-Fatigue Severity Scale (FSS)-9. Fatigue interferes with my work, family, or social life. Psychometrics-Fatigue Severity Scale (FSS)-Complete?							

walk12_gehfhigkeit_timestamp	Psychometrics-Twelve Item MS Walking Scale (MSWS-12)-Survey timestamp							
walk12_01	Psychometrics-Twelve Item MS Walking Scale (MSWS-12)-1. Limited your ability to walk?							
walk12_02	Psychometrics-Twelve Item MS Walking Scale (MSWS-12)-2. Limited your ability to run?							
walk12_03	Psychometrics-Twelve Item MS Walking Scale (MSWS-12)-3. Limited your ability to climb up and down stairs?							
walk12_04 walk12_05	Psychometrics-Twelve Item MS Walking Scale (MSWS-12)-4. Made standing when doing things more difficult? Psychometrics-Twelve Item MS Walking Scale (MSWS-12)-5. Limited your balance when standing or walking?							
walk12_05	Psychometrics-Twelve item MS Walking Scale (MSWS-12)-5. Limited your balance when standing of walking ? Psychometrics-Twelve Item MS Walking Scale (MSWS-12)-6. Limited how far you are able to walk?							
walk12_07	Psychometrics-Twelve Item MS Walking Scale (MSWS-12)-7. Increased the effort needed for you to walk?							
walk12_08	Psychometrics-Twelve Item MS Walking Scale (MSWS-12)-8. Made it necessary for you to use support when							
waik12_00	walking indoors (eg holding on to furniture, using a stick, etc.)?							
walk12_09	Psychometrics-Twelve Item MS Walking Scale (MSWS-12)-9. Made it necessary for you to use support when walking autidates (or using a stick or frame at a)?							
walk12 10	walking outdoors (eg using a stick, a frame, etc.)? Psychometrics-Twelve Item MS Walking Scale (MSWS-12)-10. Slowed down your walking?							
walk12_10	Psychometrics-Twelve Item MS Walking Scale (MSWS-12)-11. Affected how smoothly you walk?							
walk12_12	Psychometrics-Twelve Item MS Walking Scale (MSWS-12)-12. Made you concentrate on your walking?							
walk12_gehfhigkeit_complete	Psychometrics-Twelve Item MS Walking Scale (MSWS-12)-Complete?							
fsmc_fatigue_skala_fr_motorik_und_kognition_timestamp	Psychometrics-Fatigue Scale for Motor and Cognitive Functions (FSMC)-Survey timestamp							
fsmc_1	Psychometrics-Fatigue Scale for Motor and Cognitive Functions (FSMC)-1. When I concentrate for a long time,							
	I get exhausted sooner than other people of my age. Psychometrics-Fatigue Scale for Motor and Cognitive Functions (FSMC)-2. When I am experiencing episodes							
fsmc_2	of exhaustion, my movements become noticeably clumsier and less coordinated.							
fsmc_3	Psychometrics-Fatigue Scale for Motor and Cognitive Functions (FSMC)-3. Because of my episodes of							
Isinc_5	exhaustion, I now need more frequent and/or longer rests during physical activity than I used to.							
fsmc_4	Psychometrics-Fatigue Scale for Motor and Cognitive Functions (FSMC)-4. When I am experiencing episodes							
-	of exhaustion, I am incapable of making decisions. Psychometrics-Fatigue Scale for Motor and Cognitive Functions (FSMC)-5. When faced with stressful							
fsmc_5	situations, I now find that I get physically exhausted quicker than I used to.							
	Psychometrics-Fatigue Scale for Motor and Cognitive Functions (FSMC)-6. Because of my episodes of							
fsmc_6	exhaustion, I now have considerably less social contact than I have considerably less social contact than I							
	used to.							
fsmc_7	Psychometrics-Fatigue Scale for Motor and Cognitive Functions (FSMC)-7. Because of my episodes of							
	exhaustion, I now find it more difficult to learn new things than I used to.							
fsmc_8	Psychometrics-Fatigue Scale for Motor and Cognitive Functions (FSMC)-8. The demands of my work exhaust me mentally more quickly than they used to.							
	Psychometrics-Fatigue Scale for Motor and Cognitive Functions (FSMC)-9. I feel the episodes of exhaustion							
fsmc_9	particularly strongly in my muscles.							
fsmc 10	Psychometrics-Fatigue Scale for Motor and Cognitive Functions (FSMC)-20. During episodes of exhaustion, I							
Isine_Io	am noticeably more forgetful.							
fsmc_11	Psychometrics-Fatigue Scale for Motor and Cognitive Functions (FSMC)-19. When it is hot, my main feeling is							
	one of extreme physical weakness and lack of energy. Psychometrics-Fatigue Scale for Motor and Cognitive Functions (FSMC)-10. I no longer have the stamina for							
fsmc_12	long periods of physical activity that I used to have.							
(mag 10)	Psychometrics-Fatigue Scale for Motor and Cognitive Functions (FSMC)-11. My powers of concentration							
fsmc_13	decrease considerably when I'm under stress.							
fsmc_14	Psychometrics-Fatigue Scale for Motor and Cognitive Functions (FSMC)-12. When I am experiencing episodes							
	of exhaustion, I am less motivated than others to start activities that involve physical effort.							
fsmc_15	Psychometrics-Fatigue Scale for Motor and Cognitive Functions (FSMC)-13. My thinking gets increasingly slow when it is hot.							
	Psychometrics-Fatigue Scale for Motor and Cognitive Functions (FSMC)-14. When I am experiencing an							
fsmc_16	episode of exhaustion, my movements become noticeably slower.							
feme 17	Psychometrics-Fatigue Scale for Motor and Cognitive Functions (FSMC)-15. Because of my episodes of							
fsmc_17	exhaustion, I now feel less like doing things which require concentration.							
fsmc_18	Psychometrics-Fatigue Scale for Motor and Cognitive Functions (FSMC)-16. When an episode of exhaustion							
	comes on, I am simply no longer able to react quickly.							
fsmc_19	Psychometrics-Fatigue Scale for Motor and Cognitive Functions (FSMC)-17. When I am experiencing episodes of exhaustion, certain words simply escape me.							
fama 00	Psychometrics-Fatigue Scale for Motor and Cognitive Functions (FSMC)-18. When I am experiencing episodes							
fsmc_20	of exhaustion, I lose concentration considerably quicker than I used to.							
fsmc_fatigue_skala_fr_motorik_und_kognition_complete	Psychometrics-Fatigue Scale for Motor and Cognitive Functions (FSMC)-Complete?							
mfis_modifizierter_fatigue_impact_scale_timestamp	Psychometrics-Modified Fatigue Impact Scale (MFIS)-Survey timestamp							
mfis_01	Psychometrics-Modified Fatigue Impact Scale (MFIS)-1. I have been less alert. 0 1 2 3 4 Psychometrics-Modified Fatigue Impact Scale (MFIS)-2. I have had difficulty paying attention for long periods							
mfis_02	of time.							
mfis_03	Psychometrics-Modified Fatigue Impact Scale (MFIS)-3. I have been unable to think clearly.							
mfis_04	Psychometrics-Modified Fatigue Impact Scale (MFIS)-4. I have been clumsy and uncoordinated.							
mfis_05	Psychometrics-Modified Fatigue Impact Scale (MFIS)-5. I have been forgetful. 0 1 2 3 4							
mfis_06	Psychometrics-Modified Fatigue Impact Scale (MFIS)-6. I have had to pace myself in my physical activities.							
mfis_07	Psychometrics-Modified Fatigue Impact Scale (MFIS)-7. I have been less motivated to do anything that requires physical effort.							
	Psychometrics-Modified Fatigue Impact Scale (MFIS)-8. I have been less motivated to participate in social							
mfis_08	activities.							
mfis_09	Psychometrics-Modified Fatigue Impact Scale (MFIS)-9. I have been limited in my ability to do things away							
	from home. Revolutions Modified Estique Impact Scale (MEIS) 10. Librare had trouble maintaining physical effort for long							
mfis_10	Psychometrics-Modified Fatigue Impact Scale (MFIS)-10. I have had trouble maintaining physical effort for long periods.							
mfis_11	Psychometrics-Modified Fatigue Impact Scale (MFIS)-11. I have had difficulty making decisions.							
mfc 10	Psychometrics-Modified Fatigue Impact Scale (MFIS)-12. I have been less motivated to do anything that							
mfis_12	requires thinking.							
mfis_13	requires thinking. Psychometrics-Modified Fatigue Impact Scale (MFIS)-13. my muscles have felt weak.							
_	requires thinking. Psychometrics-Modified Fatigue Impact Scale (MFIS)-13. my muscles have felt weak. Psychometrics-Modified Fatigue Impact Scale (MFIS)-14. I have been physically uncomfortable.							
mfis_13	requires thinking. Psychometrics-Modified Fatigue Impact Scale (MFIS)-13. my muscles have felt weak. Psychometrics-Modified Fatigue Impact Scale (MFIS)-14. I have been physically uncomfortable. Psychometrics-Modified Fatigue Impact Scale (MFIS)-15. I have had trouble finishing tasks that require							
mfis_13 mfis_14 mfis_15	requires thinking. Psychometrics-Modified Fatigue Impact Scale (MFIS)-13. my muscles have felt weak. Psychometrics-Modified Fatigue Impact Scale (MFIS)-14. I have been physically uncomfortable. Psychometrics-Modified Fatigue Impact Scale (MFIS)-15. I have had trouble finishing tasks that require thinking.							
mfis_13 mfis_14	requires thinking. Psychometrics-Modified Fatigue Impact Scale (MFIS)-13. my muscles have felt weak. Psychometrics-Modified Fatigue Impact Scale (MFIS)-14. I have been physically uncomfortable. Psychometrics-Modified Fatigue Impact Scale (MFIS)-15. I have had trouble finishing tasks that require							
mfis_13 mfis_14 mfis_15 mfis_16	requires thinking. Psychometrics-Modified Fatigue Impact Scale (MFIS)-13. my muscles have felt weak. Psychometrics-Modified Fatigue Impact Scale (MFIS)-14. I have been physically uncomfortable. Psychometrics-Modified Fatigue Impact Scale (MFIS)-15. I have had trouble finishing tasks that require thinking. Psychometrics-Modified Fatigue Impact Scale (MFIS)-16. I have had difficulty organizing my thoughts when doing things at home or at work. Psychometrics-Modified Fatigue Impact Scale (MFIS)-17. I have been less able to complete tasks that require							
mfis_13 mfis_14 mfis_15 mfis_16 mfis_17	requires thinking. Psychometrics-Modified Fatigue Impact Scale (MFIS)-13, my muscles have felt weak. Psychometrics-Modified Fatigue Impact Scale (MFIS)-14. I have been physically uncomfortable. Psychometrics-Modified Fatigue Impact Scale (MFIS)-15. I have had trouble finishing tasks that require thinking. Psychometrics-Modified Fatigue Impact Scale (MFIS)-16. I have had difficulty organizing my thoughts when doing things at home or at work. Psychometrics-Modified Fatigue Impact Scale (MFIS)-17. I have been less able to complete tasks that require physical effort.							
mfis_13 mfis_14 mfis_15 mfis_16 mfis_17 mfis_18	requires thinking. Psychometrics-Modified Fatigue Impact Scale (MFIS)-13. my muscles have felt weak. Psychometrics-Modified Fatigue Impact Scale (MFIS)-14. I have been physically uncomfortable. Psychometrics-Modified Fatigue Impact Scale (MFIS)-15. I have had trouble finishing tasks that require thinking. Psychometrics-Modified Fatigue Impact Scale (MFIS)-16. I have had difficulty organizing my thoughts when doing things at home or at work. Psychometrics-Modified Fatigue Impact Scale (MFIS)-17. I have been less able to complete tasks that require physical effort. Psychometrics-Modified Fatigue Impact Scale (MFIS)-18. my thinking has been slowed down.							
mfis_13 mfis_14 mfis_15 mfis_16 mfis_17 mfis_18 mfis_19	requires thinking. Psychometrics-Modified Fatigue Impact Scale (MFIS)-13. my muscles have felt weak. Psychometrics-Modified Fatigue Impact Scale (MFIS)-14. I have been physically uncomfortable. Psychometrics-Modified Fatigue Impact Scale (MFIS)-15. I have had trouble finishing tasks that require thinking. Psychometrics-Modified Fatigue Impact Scale (MFIS)-16. I have had difficulty organizing my thoughts when doing things at home or at work. Psychometrics-Modified Fatigue Impact Scale (MFIS)-17. I have been less able to complete tasks that require physical effort. Psychometrics-Modified Fatigue Impact Scale (MFIS)-18. my thinking has been slowed down. Psychometrics-Modified Fatigue Impact Scale (MFIS)-19. I have had trouble concentrating.							
mfis_13 mfis_14 mfis_15 mfis_16 mfis_17 mfis_18 mfis_19 mfis_20	requires thinking. Psychometrics-Modified Fatigue Impact Scale (MFIS)-13. my muscles have felt weak. Psychometrics-Modified Fatigue Impact Scale (MFIS)-14. I have been physically uncomfortable. Psychometrics-Modified Fatigue Impact Scale (MFIS)-15. I have had trouble finishing tasks that require thinking. Psychometrics-Modified Fatigue Impact Scale (MFIS)-16. I have had difficulty organizing my thoughts when doing things at home or at work. Psychometrics-Modified Fatigue Impact Scale (MFIS)-17. I have been less able to complete tasks that require physical effort. Psychometrics-Modified Fatigue Impact Scale (MFIS)-18. my thinking has been slowed down.							
mfis_13 mfis_14 mfis_15 mfis_16 mfis_17 mfis_18 mfis_19	requires thinking. Psychometrics-Modified Fatigue Impact Scale (MFIS)-13. my muscles have felt weak. Psychometrics-Modified Fatigue Impact Scale (MFIS)-14. I have been physically uncomfortable. Psychometrics-Modified Fatigue Impact Scale (MFIS)-15. I have had trouble finishing tasks that require thinking. Psychometrics-Modified Fatigue Impact Scale (MFIS)-16. I have had difficulty organizing my thoughts when doing things at home or at work. Psychometrics-Modified Fatigue Impact Scale (MFIS)-17. I have been less able to complete tasks that require physical effort. Psychometrics-Modified Fatigue Impact Scale (MFIS)-18. my thinking has been slowed down. Psychometrics-Modified Fatigue Impact Scale (MFIS)-19. I have had trouble concentrating. Psychometrics-Modified Fatigue Impact Scale (MFIS)-20. I have limited my physical activities.							
mfis_13 mfis_14 mfis_15 mfis_16 mfis_17 mfis_18 mfis_19 mfis_20 mfis_21 mfis_modifizierter_fatigue_impact_scale_complete	requires thinking. Psychometrics-Modified Fatigue Impact Scale (MFIS)-13. my muscles have felt weak. Psychometrics-Modified Fatigue Impact Scale (MFIS)-14. I have been physically uncomfortable. Psychometrics-Modified Fatigue Impact Scale (MFIS)-15. I have had trouble finishing tasks that require thinking. Psychometrics-Modified Fatigue Impact Scale (MFIS)-16. I have had difficulty organizing my thoughts when doing things at home or at work. Psychometrics-Modified Fatigue Impact Scale (MFIS)-17. I have been less able to complete tasks that require physical effort. Psychometrics-Modified Fatigue Impact Scale (MFIS)-18. my thinking has been slowed down. Psychometrics-Modified Fatigue Impact Scale (MFIS)-19. I have had trouble concentrating. Psychometrics-Modified Fatigue Impact Scale (MFIS)-20. I have limited my physical activities. Psychometrics-Modified Fatigue Impact Scale (MFIS)-21. I have needed to rest more often or for longer periods Psychometrics-Modified Fatigue Impact Scale (MFIS)-20. I have imited my physical activities.							
mfis_13 mfis_14 mfis_15 mfis_16 mfis_17 mfis_18 mfis_19 mfis_20 mfis_20 mfis_21 mfis_tatigue_impact_scale_complete bdiia_beck_depressions_inventar_ia_timestamp	requires thinking. Psychometrics-Modified Fatigue Impact Scale (MFIS)-13, my muscles have felt weak. Psychometrics-Modified Fatigue Impact Scale (MFIS)-14. I have been physically uncomfortable. Psychometrics-Modified Fatigue Impact Scale (MFIS)-15. I have had trouble finishing tasks that require thinking. Psychometrics-Modified Fatigue Impact Scale (MFIS)-16. I have had difficulty organizing my thoughts when doing things at home or at work. Psychometrics-Modified Fatigue Impact Scale (MFIS)-17. I have been less able to complete tasks that require physical effort. Psychometrics-Modified Fatigue Impact Scale (MFIS)-18. my thinking has been slowed down. Psychometrics-Modified Fatigue Impact Scale (MFIS)-19. I have had trouble concentrating. Psychometrics-Modified Fatigue Impact Scale (MFIS)-20. I have inmited my physical activities. Psychometrics-Modified Fatigue Impact Scale (MFIS)-21. I have needed to rest more often or for longer periods Psychometrics-Modified Fatigue Impact Scale (MFIS)-Complete? Psychometrics-Modified Fatigue Impact Scale (MFIS)-Complete? Psychometrics-Modified Fatigue Impact Scale (MFIS)-Survey timestamp							
mfis_13 mfis_14 mfis_15 mfis_16 mfis_17 mfis_18 mfis_19 mfis_20 mfis_20 mfis_21 mfis_modifizierter_fatigue_impact_scale_complete bdiia_beck_depressions_inventar_ia_timestamp bdi1a_a	requires thinking. Psychometrics-Modified Fatigue Impact Scale (MFIS)-13. my muscles have felt weak. Psychometrics-Modified Fatigue Impact Scale (MFIS)-14. I have been physically uncomfortable. Psychometrics-Modified Fatigue Impact Scale (MFIS)-15. I have had trouble finishing tasks that require thinking. Psychometrics-Modified Fatigue Impact Scale (MFIS)-16. I have had difficulty organizing my thoughts when doing things at home or at work. Psychometrics-Modified Fatigue Impact Scale (MFIS)-17. I have been less able to complete tasks that require physical effort. Psychometrics-Modified Fatigue Impact Scale (MFIS)-18. my thinking has been slowed down. Psychometrics-Modified Fatigue Impact Scale (MFIS)-19. I have had trouble concentrating. Psychometrics-Modified Fatigue Impact Scale (MFIS)-20. I have limited my physical activities. Psychometrics-Modified Fatigue Impact Scale (MFIS)-21. I have needed to rest more often or for longer periods Psychometrics-Modified Fatigue Impact Scale (MFIS)-22 in the medied to rest more often or for longer Psychometrics-Modified Fatigue Impact Scale (MFIS)-20. I have inmited my physical activities. Psychometrics-Modified Fatigue Impact Scale (MFIS)-20. I have needed to rest more often or for longer periods Psychometrics-Modified Fatigue Impact Scale (MFIS)-20. I have needed to rest more often or for longer Psychometrics-Modified Fatigue Impact Scale (MFIS)-20. I have needed to rest more often or for longer periods Psychometrics-Modified Fatigue Impact Scale (MFIS)-Complete? Psychometrics-Bock's depressions inventar (BDI)-Question 1							
mfis_13 mfis_14 mfis_15 mfis_16 mfis_17 mfis_18 mfis_19 mfis_20 mfis_21 mfis_modifizierter_fatigue_impact_scale_complete bdiia_beck_depressions_inventar_ia_timestamp bdiia_a bdiia_a bdiia_b	requires thinking. Psychometrics-Modified Fatigue Impact Scale (MFIS)-13. my muscles have felt weak. Psychometrics-Modified Fatigue Impact Scale (MFIS)-14. I have been physically uncomfortable. Psychometrics-Modified Fatigue Impact Scale (MFIS)-15. I have had trouble finishing tasks that require thinking. Psychometrics-Modified Fatigue Impact Scale (MFIS)-16. I have had difficulty organizing my thoughts when doing things at home or at work. Psychometrics-Modified Fatigue Impact Scale (MFIS)-17. I have been less able to complete tasks that require physical effort. Psychometrics-Modified Fatigue Impact Scale (MFIS)-18. my thinking has been slowed down. Psychometrics-Modified Fatigue Impact Scale (MFIS)-19. I have had trouble concentrating. Psychometrics-Modified Fatigue Impact Scale (MFIS)-20. I have limited my physical activities. Psychometrics-Modified Fatigue Impact Scale (MFIS)-21. I have needed to rest more often or for longer periods Psychometrics-Modified Fatigue Impact Scale (MFIS)-Complete? Psychometrics-Beck's depressions inventar (BDI)-Survey timestamp Psychometrics-Beck's depressions inventar (BDI)-Question 1 Psychometrics-Beck's depressions inventar (BDI)-Question 1 Psychometrics-Beck's depressions inventar (BDI)-Question 2							
mfis_13 mfis_14 mfis_15 mfis_16 mfis_17 mfis_18 mfis_19 mfis_20 mfis_20 mfis_21 mfis_modifizierter_fatigue_impact_scale_complete bdiia_beck_depressions_inventar_ia_timestamp bdi1a_a	requires thinking. Psychometrics-Modified Fatigue Impact Scale (MFIS)-13. my muscles have felt weak. Psychometrics-Modified Fatigue Impact Scale (MFIS)-14. I have been physically uncomfortable. Psychometrics-Modified Fatigue Impact Scale (MFIS)-15. I have had trouble finishing tasks that require thinking. Psychometrics-Modified Fatigue Impact Scale (MFIS)-16. I have had difficulty organizing my thoughts when doing things at home or at work. Psychometrics-Modified Fatigue Impact Scale (MFIS)-17. I have been less able to complete tasks that require physical effort. Psychometrics-Modified Fatigue Impact Scale (MFIS)-18. my thinking has been slowed down. Psychometrics-Modified Fatigue Impact Scale (MFIS)-19. I have had trouble concentrating. Psychometrics-Modified Fatigue Impact Scale (MFIS)-20. I have limited my physical activities. Psychometrics-Modified Fatigue Impact Scale (MFIS)-21. I have needed to rest more often or for longer periods Psychometrics-Modified Fatigue Impact Scale (MFIS)-22 in the medied to rest more often or for longer Psychometrics-Modified Fatigue Impact Scale (MFIS)-20. I have inmited my physical activities. Psychometrics-Modified Fatigue Impact Scale (MFIS)-20. I have needed to rest more often or for longer periods Psychometrics-Modified Fatigue Impact Scale (MFIS)-20. I have needed to rest more often or for longer Psychometrics-Modified Fatigue Impact Scale (MFIS)-20. I have needed to rest more often or for longer periods Psychometrics-Modified Fatigue Impact Scale (MFIS)-Complete? Psychometrics-Bock's depressions inventar (BDI)-Question 1							
mfis_13 mfis_14 mfis_15 mfis_16 mfis_16 mfis_17 mfis_18 mfis_19 mfis_20 mfis_20 mfis_21 mfis_modifizierter_fatigue_impact_scale_complete bdiia_beck_depressions_inventar_ia_timestamp bdiia_a bdiia_b bdiia_c bdiia_c bdiia_e	requires thinking. Psychometrics-Modified Fatigue Impact Scale (MFIS)-13. my muscles have felt weak. Psychometrics-Modified Fatigue Impact Scale (MFIS)-14. I have been physically uncomfortable. Psychometrics-Modified Fatigue Impact Scale (MFIS)-15. I have had trouble finishing tasks that require thinking. Psychometrics-Modified Fatigue Impact Scale (MFIS)-16. I have had difficulty organizing my thoughts when doing things at home or at work. Psychometrics-Modified Fatigue Impact Scale (MFIS)-17. I have been less able to complete tasks that require physical effort. Psychometrics-Modified Fatigue Impact Scale (MFIS)-18. my thinking has been slowed down. Psychometrics-Modified Fatigue Impact Scale (MFIS)-19. I have had trouble concentrating. Psychometrics-Modified Fatigue Impact Scale (MFIS)-20. I have inmited my physical activities. Psychometrics-Modified Fatigue Impact Scale (MFIS)-21. I have needed to rest more often or for longer periods Psychometrics-Modified Fatigue Impact Scale (MFIS)-Complete? Psychometrics-Bodified Fatigue Impact Scale (MFIS)-Complete? Psychometrics-Bodified Fatigue Impact Scale (MFIS)-Complete? Psychometrics-Bodified Fatigue Impact Scale (MFIS)-Complete? Psychometrics-Bodified Fatigue Impact Scale (MFIS)-Complete? Psychometrics-Beck's depressions inventar (BDI)-Question 1 Psychometrics-Beck's depressions inventar (BDI)-Question 2 Psychometrics-Beck's depressions inventar (BDI)-Question 3 Psychometrics-Beck's depressions inventar (BDI)-Question 4 Psychometrics-Beck's depressions inventar (BDI)-Question 4 Psychometrics-Beck's depressions inventar (BDI)-Question 4 Psychometrics-Beck's depressions inventar (BDI)-Question 4 Psychometrics-Beck's depressions inventar (BDI)-Question 5 Psychometrics-Beck's depressions inventar (BDI)-Qu							
mfis_13 mfis_14 mfis_15 mfis_16 mfis_17 mfis_18 mfis_20 mfis_21 mfis_modifizierter_fatigue_impact_scale_complete bdiia_beck_depressions_inventar_ia_timestamp bdi1a_a bdi1a_b bdi1a_c bdi1a_c bdi1a_f	requires thinking. Psychometrics-Modified Fatigue Impact Scale (MFIS)-13. my muscles have felt weak. Psychometrics-Modified Fatigue Impact Scale (MFIS)-14. I have been physically uncomfortable. Psychometrics-Modified Fatigue Impact Scale (MFIS)-15. I have had trouble finishing tasks that require thinking. Psychometrics-Modified Fatigue Impact Scale (MFIS)-16. I have had difficulty organizing my thoughts when doing things at home or at work. Psychometrics-Modified Fatigue Impact Scale (MFIS)-17. I have been less able to complete tasks that require physical effort. Psychometrics-Modified Fatigue Impact Scale (MFIS)-18. my thinking has been slowed down. Psychometrics-Modified Fatigue Impact Scale (MFIS)-19. I have had trouble concentrating. Psychometrics-Modified Fatigue Impact Scale (MFIS)-20. I have limited my physical activities. Psychometrics-Modified Fatigue Impact Scale (MFIS)-20. I have limited my physical activities. Psychometrics-Modified Fatigue Impact Scale (MFIS)-20. I have needed to rest more often or for longer periods Psychometrics-Bodified Fatigue Impact Scale (MFIS)-Complete? Psychometrics-Beck's depressions inventar (BDI)-Survey timestamp Psychometrics-Beck's depressions inventar (BDI)-Question 1 Psychometrics-Beck's depressions inventar (BDI)-Question 2 Psychometrics-Beck's depressions inventar (BDI)-Question 3 Psychometrics-Beck's depressions inventar (BDI)-Question 3 Psychometrics-Beck's depressions inventar (BDI)-Question 3 Psychometrics-Beck's depressions inventar (BDI)-Question 3 Psychometrics-Beck's depressions inventar (BDI)-Question 5 Psychometrics-Beck's depressions inventar (BDI)-Question 6							
mfis_13 mfis_14 mfis_15 mfis_16 mfis_17 mfis_18 mfis_19 mfis_20 mfis_21 mfis_modifizierter_fatigue_impact_scale_complete bdiia_beck_depressions_inventar_ia_timestamp bdi1a_a bdi1a_b bdi1a_c bdi1a_c bdi1a_d bdi1a_f bdi1a_g	requires thinking. Psychometrics-Modified Fatigue Impact Scale (MFIS)-13. my muscles have felt weak. Psychometrics-Modified Fatigue Impact Scale (MFIS)-14. I have been physically uncomfortable. Psychometrics-Modified Fatigue Impact Scale (MFIS)-15. I have had trouble finishing tasks that require thinking. Psychometrics-Modified Fatigue Impact Scale (MFIS)-16. I have had difficulty organizing my thoughts when doing things at home or at work. Psychometrics-Modified Fatigue Impact Scale (MFIS)-17. I have been less able to complete tasks that require physical effort. Psychometrics-Modified Fatigue Impact Scale (MFIS)-18. my thinking has been slowed down. Psychometrics-Modified Fatigue Impact Scale (MFIS)-19. I have had trouble concentrating. Psychometrics-Modified Fatigue Impact Scale (MFIS)-20. I have limited my physical activities. Psychometrics-Modified Fatigue Impact Scale (MFIS)-20. I have inmited my physical activities. Psychometrics-Modified Fatigue Impact Scale (MFIS)-20. I have needed to rest more often or for longer periods Psychometrics-Modified Fatigue Impact Scale (MFIS)-Complete? Psychometrics-Bod/s depressions inventar (BDI)-Survey timestamp Psychometrics-Beck's depressions inventar (BDI)-Question 1 Psychometrics-Beck's depressions inventar (BDI)-Question 3 Psychometrics-Beck's depressions inventar (BDI)-Question 4 Psychometrics-Beck's depressions inventar (BDI)-Question 5 Psychometrics-Beck's depressions inventar (BDI)-Question 6 Psychometrics-Beck's depressions inventar (BDI)-Question 6 Psychometrics-Beck's depressions inventar (BDI)-Question 7							
mfis_13 mfis_14 mfis_15 mfis_16 mfis_17 mfis_18 mfis_20 mfis_21 mfis_modifizierter_fatigue_impact_scale_complete bdiia_beck_depressions_inventar_ia_timestamp bdi1a_a bdi1a_b bdi1a_c bdi1a_c bdi1a_f	requires thinking. Psychometrics-Modified Fatigue Impact Scale (MFIS)-13. my muscles have felt weak. Psychometrics-Modified Fatigue Impact Scale (MFIS)-14. I have been physically uncomfortable. Psychometrics-Modified Fatigue Impact Scale (MFIS)-15. I have had trouble finishing tasks that require thinking. Psychometrics-Modified Fatigue Impact Scale (MFIS)-16. I have had difficulty organizing my thoughts when doing things at home or at work. Psychometrics-Modified Fatigue Impact Scale (MFIS)-17. I have been less able to complete tasks that require physical effort. Psychometrics-Modified Fatigue Impact Scale (MFIS)-18. my thinking has been slowed down. Psychometrics-Modified Fatigue Impact Scale (MFIS)-19. I have had trouble concentrating. Psychometrics-Modified Fatigue Impact Scale (MFIS)-20. I have limited my physical activities. Psychometrics-Modified Fatigue Impact Scale (MFIS)-20. I have limited my physical activities. Psychometrics-Modified Fatigue Impact Scale (MFIS)-20. I have needed to rest more often or for longer periods Psychometrics-Bodified Fatigue Impact Scale (MFIS)-Complete? Psychometrics-Beck's depressions inventar (BDI)-Survey timestamp Psychometrics-Beck's depressions inventar (BDI)-Question 1 Psychometrics-Beck's depressions inventar (BDI)-Question 2 Psychometrics-Beck's depressions inventar (BDI)-Question 3 Psychometrics-Beck's depressions inventar (BDI)-Question 3 Psychometrics-Beck's depressions inventar (BDI)-Question 3 Psychometrics-Beck's depressions inventar (BDI)-Question 3 Psychometrics-Beck's depressions inventar (BDI)-Question 5 Psychometrics-Beck's depressions inventar (BDI)-Question 6							

ball_iii ball_iii ball_iii ball_iii ball_iii ball ball ball ball ball ball ball b	variable code	Explanation
bit 1.5 bit 1.0 bit 1.		
bill, i bill,		
boll, p. n. boll, p. boll,		
bill, n. n.         Partonica Robinski Alexania media (Bill) definition (Bill) definitedfini (Bill) definition (Bill) definition (Bill) defini		
bill_0 <sup>-</sup> bill_0 <sup>-</sup>		
b816.9         Producencia Back's depression arread (DD) Calcebon 16           b816.9         Producencia Back's depression arread (DD) Calcebon 17           b816.90         Producencia Back's depression arread (DD) 16         Producencia Back's depression arread (DD) 16           b816.90         Producencia Back's depression arread (DD) 16         Producencia Back's depression arread (DD) 16 <th>bdi1a_n</th> <td>Psychometrics-Beck's depressions inventar (BDI)-Question 14</td>	bdi1a_n	Psychometrics-Beck's depressions inventar (BDI)-Question 14
b816.9         Producencia Back's depression arread (DD) Calcebon 16           b816.9         Producencia Back's depression arread (DD) Calcebon 17           b816.90         Producencia Back's depression arread (DD) 16         Producencia Back's depression arread (DD) 16           b816.90         Producencia Back's depression arread (DD) 16         Producencia Back's depression arread (DD) 16 <th>bdi1a o</th> <td>Psychometrics-Beck's depressions inventar (BDI)-Question 15</td>	bdi1a o	Psychometrics-Beck's depressions inventar (BDI)-Question 15
bits_1         Perturnetic bests deresson merule (DD) Classion 1/           bits_1         Perturnetic bests deresson merule (DD) Classion 1/           bits_1         Comparison 1/           bits_1         Perturnetic bests deresson merule (DD) Classion 2/           bits_2         Perturnetis bests deresson merule (DD)		
<ul> <li>Mith J, Cottow</li> <li>Mith J, Cottow<th></th><th></th></li></ul>		
Molinal, solution         Production backs depression arrend (DD) Constant (DD)           Molinal, Solution (DD)         Production backs depression arrend (DD)           Molinal, Solution (DD)         Pr		
bills         Perturnetics becks deressoms mered (bill)         Outsets           bills         Outsets         Perturnetics becks deressoms mered (bill)         Outsets           bills         Outsets         Perturnetics becks deressoms mered (bill)         Outsets           bills         Outsets         Perturnetics becks deressoms mered (bill)         Outsets           bills         Distance         Perturnetics becks deressoms mered (bill)         Sets           bills         Distance         Perturnetics becks deressoms mered (bill)         Sets           bills         Distance         Perturnetics becks deressoms mered (bill)         Sets           bills         Distance         Perturnetics becks deressoms mered (bill)         Sets         Sets           bills         Distance         Perturnetics becks deressoms mered (bill)         Sets         Sets           bills         Distance         Perturnetics becks deressoms mered (bill)         Sets         Sets           bills         Distance         Pertunetics becks deressoms mered (bill) <td< th=""><th></th><th></th></td<>		
Lab.1.         Paydometric Back's depresson Performance (DD Aceditor)?           Dial. book, depresson         Paydometric Back's depresson Performance (DD Aceditor)?           Dial. book, depresson         Paydometric Back's depresson Performance (DD Aceditor)?           Back Performance Back's depresson Performance (DD Aceditor)?         Paydometric Back's depresson Performance (DD Aceditor)?           Back Performance Back's depresson Performance (DD Aceditor)?         Paydometric Back's depresson Performance (DD Aceditor)?           Back Performance Back's depresson Performance (DD Aceditor)?         Paydometric Back's depresson Performance (DD Aceditor)?           Back Performance Back's depresson Performance (DD Aceditor)?         Paydometric Back's depresson Performance (DD Aceditor)?           Back Performance Back's depresson Performance Perform	bdi1a_s	Psychometrics-Beck's depressions inventar (BDI)-Question 19
Lab.1.         Paydometric Back's depresson Performance (DD Aceditor)?           Dial. book, depresson         Paydometric Back's depresson Performance (DD Aceditor)?           Dial. book, depresson         Paydometric Back's depresson Performance (DD Aceditor)?           Back Performance Back's depresson Performance (DD Aceditor)?         Paydometric Back's depresson Performance (DD Aceditor)?           Back Performance Back's depresson Performance (DD Aceditor)?         Paydometric Back's depresson Performance (DD Aceditor)?           Back Performance Back's depresson Performance (DD Aceditor)?         Paydometric Back's depresson Performance (DD Aceditor)?           Back Performance Back's depresson Performance (DD Aceditor)?         Paydometric Back's depresson Performance (DD Aceditor)?           Back Performance Back's depresson Performance Perform	bdi1a s control	Psychometrics-Beck's depressions inventar (BDI)-Question 20
Instrume         Instrume         Pertometers backs deressons meruter (DD)         Outset		
Debits, best, dependent and the second method (201) Constant 21           Indit_a         Phytometric lexis dependent method (201) In the lexi week, have you had depresent or of present method (201) In the lexi week, have you had depresent or of present method (201) In the lexi week, have you had depresent or of the phytometric lexis depresent method (201) In the lexi week, have you had depresent or of the phytometric lexis depresent method (201) In the lexi week, have you had depresent or of the phytometric lexis depresent method (201) In the lexi week, have you had depresent or of the phytometric lexis depresents method (201) In the lexi week, have you had depresent or of the phytometric lexis depresents method (201) In the lexis week, have you had depresent or of the phytometric lexis depresents method (201) In the lexis week, have you had depresent or the phytometric lexis depresents method (201) I the phytometric		
bill_beck_depresion_nermail_initiation         Perchamber 2. Becks depression nerval (DD) Austain 2/3           mont_si         Perchamber 2. Becks depression nerval (DD) in the part 2 weeks, have you full depression of the perchamber 2. Becks depression nerval (DD) is the part 2 weeks, have you full depression of the perchamber 2. Becks depression nerval (DD) is the part 2 weeks, have you full depression of the perchamber 2. Becks depression nerval (DD) is the part 2 weeks, have you full depression of the perchamber 2. Becks depression nerval (DD) is the part 2 weeks, have you full depression of the percent 2. Becks depression nerval (DD) is the percent 2. Becks depression nerval (DD) is the part 2. Becks depression nerval (DD) is the percent 2.		
molt a         Psychonic Back dependence methal (DB) all he path 2 week, how you had to histers it not on methal 5         Methal 5         Methal 5           molt a 5         molt a 5         molt a 5         molt a 5           molt a 5         molt a 5         molt a 5           molt a 5         molt a 5         molt a 5           Mark a 5         molt a 5         molt a 5           Mark a 5         molt a 5         molt a 5           Mark a 5         molt a 5         molt a 5           Mark a 5         molt a 5         molt a 5           Mark a 5         molt a 5         molt a 5           Mark a 5         molt a 5         molt a 5           Mark a 5         molt a 5         molt a 5           Mark a 5         molt a 5         molt a 5           Mark a 5         molt a 5         molt a 5           Mark a 5         molt a 5         molt a 5           Mark a 5         molt a 5         molt a 5           Mark a 5         molt a 5         molt a 5           Mark a 5         molt a 5         molt a 5           Mark a 5         molt a 5         molt a 5           Mark a 5         molt a 5         molt a 5           Mark a 5         molt a 5		
Immuopperading does does not	bdiii_beck_depressions_inventar_timestamp	
mm         By description (B)	mohr a	Psychometrics-Beck's depressions inventar (BDI)-a) In the past 2 weeks, have you felt depressed or
medu bPsychoantics Back's decressions metain (DL) b) In test dy weeks, have you're all and metain and metai	monr_a	
Immunu         anything of have yourd drapped drap have yourd drapped drap have yourd drapped drapped have yourd drapped drapped have yourd drapped drapped have yourd drapped drapped have yourd drapped have yo		
bg1     mpmon interfacts and approximation in the section of the secti	mohr b	
bd2_3     Psychonics Bets A deressine werder (00)-2 (Fessine)       bd2_4     Psychonics Bets A deressine werder (00)-3 (Fessine)       bd2_5     Psychonics Bets A deressine werder (00)-3 (Fessine)       bd3_6     Psychonics Bets A deressine werder (00)-3 (Fessine)       bd4_6     Psychonics Bets A deressine werder (00)-3 (Fessine)       bd5_7     Psychonics Bets A deressine werder (00)-3 (Fessine)       bd5_7     Psychonics Bets A deressine werder (00)-3 (Fessine)       bd5_7     Psychonics Bets A deressine werder (00)-1 (Fessine)       bd5_7     Psychonics Bets A deressine we	_	
bd2_3Psychonetics Beck dependent werdar (DN 3) Techny of Mathembd2_4Psychonetics Beck dependent werdar (DN 3) Techny of Mathembd2_5Psychonetics Beck dependent werdar (DN 5) Techny of Mathembd2_6Psychonetics Beck dependent werdar (DN 5) Techny of Mathembd2_7Psychonetics Beck dependent werdar (		Psychometrics-Beck's depressions inventar (BDI)-1.) Sadness
dbd_1Psychonics Back dependence media (Di) 31 features (Di) 40 fea	bdi2_2	Psychometrics-Beck's depressions inventar (BDI)-2.) Pessimism
ubb/C Professions werder (Dis) 1 Loss of privUbb/Professions Werder (Dis) 1 Loss of priv <t< td=""><th>bdi2 3</th><td>Psychometrics-Beck's depressions inventar (BDI)-3.) Feelings of failure</td></t<>	bdi2 3	Psychometrics-Beck's depressions inventar (BDI)-3.) Feelings of failure
<ul> <li>bid2_6</li> <li>Peytonelics Secks depressions invents (DD) 5) secking of guilt</li> <li>Peytonelics Secks depressions invents (DD) 5) secking of guilt and the secking of pertons of the secking of the</li></ul>	bdi2_4	
Lab.2, 6Poytometics Becks deressons works (DD), 5) seeking of junctameticLab.2, 9Poytometics Becks deressons works (DD), 5) seeking of junctameticLab.2, 9Poytometics Becks deressons works (DD), 1) seeking of junctameticLab.2, 10Poytometics Becks deressons works (DD), 1) AlexandesLab.2, 10Poytometics Becks deressons works (DD), 11 AlexandesLab.2, 11Poytometics Becks deressons works (DD), 11 AlexandesLab.2, 12Poytometics Becks deressons works (DD), 11 AlexandesLab.2, 13Poytometics Becks deressons works (DD), 11 AlexandesLab.2, 14Poytometics Becks deressons works (DD), 11 AlexandesLab.2, 15Poytometics Becks deressons works (DD), 11 AlexandesLab.2, 16Poytometics Becks deressons works (DD), 11 AlexandesLab.2, 17Poytometics Becks deressons works (DD), 11 AlexandesLab.2, 18Poytometics Becks deressons works (DD),		
bd2_7     Pyrtometics becks depressions involter (BD)/7 byect repedua       bd2_5     Pyrtometics becks depressions involter (BD)/7 byect repedua       bd2_10     Pyrtometics becks depressions involter (BD)/10 Cynag       bd2_11     Pyrtometics becks depressions involter (BD)/10 Cynag       bd2_11     Pyrtometics becks depressions involter (BD)/10 Cynag       bd2_14     Pyrtometics becks depressions involter (BD)/10 Cynag       bd2_14     Pyrtometics becks depressions involter (BD)/10 Cynag       bd2_14     Pyrtometics becks depressions involter (BD)/10 Cynag       bd2_15     Pyrtometics becks depressions involter (BD)/10 Cynag       bd2_16     Pyrtometics becks depressions involter (BD)/10 Cynag       bd2_17     Pyrtometics becks depressions involter (BD)/10 Cynag       bd2_18     Pyrtometics becks depressions involter (BD)/10 Cynag       bd2_19     Pyrtometics becks depressions involter (BD)/10 Cynag       bd1_194     Pyrtometics becks depressions involter (BD)/10 Cynag		
bid2_0Performance: Becks determine with (DD) 31 Syster/proachbid2_1Performance: Becks determine with (DD) 11 Syster/proachbid2_1Performance: Becks determine with (DD) 11 Syster/proachbid3_1Performance: Becks determine with (DD) 11 Syster/proachbid3_2Performance: Becks determine with (DD) 11 Syster/proachbid3_3Performance: Becks determine with (DD) 11 Syster/proachbid3_3Performance: Becks determine with (DD) 11 Syster/proachbid3_3		
UBL BC <th></th> <th></th>		
bd2_10     Psychonetics becks depressions inverted (00):10.0 Cying       bd2_110     Psychonetics (bcks depressions inverted (00):10.10 Cying       bd2_14     Psychonetics (bcks depressions inverted (00):10.10 Cying       bd2_14     Psychonetics (bcks depressions inverted (00):10.10 Cying       bd2_14     Psychonetics (bcks depressions inverted (00):10.10 Cist of energy in backs       bd2_15     Psychonetics (bcks depressions inverted (00):10.10 Cist of energy in backs       bd2_16     Psychonetics (bcks depressions inverted (00):10.10 Cist of energy in backs       bd2_16     Psychonetics (bcks depressions inverted (00):21.10 Cist of energy in backs       bd3_10_24     Psychonetics (bcks depressions inverted (00):21.10 Cist of energy in backs       bd3_10_24     Psychonetics (bcks depressions inverted (00):21.10 Cist of energy in backs       bd3_10_24     Psychonetics (bcks depressions inverted (00):21.10 Cist of energy in backs       bd3_10_24     Psychonetics (bcks depressions inverted (00):21.10 Cist of energy in backs       bd3_10_24     Psychonetics (bcks depressions inverted (00):21.10 Cist of energy in backs       bd4_10_24     Psychonetics (bcks depressions inverted (00):21.10 Cist of energy in backs       bd5_10_24     Psychonetics (bcks depressions inverted (00):21.10 Cist of energy in backs       bd6_10_24     Psychonetics (bcks depressions inverted (00):21.10 Cist of energy in backs       bd7_10_24     Psychonetics (bcks depressins inverted (00):21.10 Cist of energy in backs	bdi2_8	Psychometrics-Beck's depressions inventar (BDI)-8.) Self-reproach
bd2_10     Psychonetics becks depressions inverted (00):10.0 Cying       bd2_110     Psychonetics (bcks depressions inverted (00):10.10 Cying       bd2_14     Psychonetics (bcks depressions inverted (00):10.10 Cying       bd2_14     Psychonetics (bcks depressions inverted (00):10.10 Cying       bd2_14     Psychonetics (bcks depressions inverted (00):10.10 Cist of energy in backs       bd2_15     Psychonetics (bcks depressions inverted (00):10.10 Cist of energy in backs       bd2_16     Psychonetics (bcks depressions inverted (00):10.10 Cist of energy in backs       bd2_16     Psychonetics (bcks depressions inverted (00):21.10 Cist of energy in backs       bd3_10_24     Psychonetics (bcks depressions inverted (00):21.10 Cist of energy in backs       bd3_10_24     Psychonetics (bcks depressions inverted (00):21.10 Cist of energy in backs       bd3_10_24     Psychonetics (bcks depressions inverted (00):21.10 Cist of energy in backs       bd3_10_24     Psychonetics (bcks depressions inverted (00):21.10 Cist of energy in backs       bd3_10_24     Psychonetics (bcks depressions inverted (00):21.10 Cist of energy in backs       bd4_10_24     Psychonetics (bcks depressions inverted (00):21.10 Cist of energy in backs       bd5_10_24     Psychonetics (bcks depressions inverted (00):21.10 Cist of energy in backs       bd6_10_24     Psychonetics (bcks depressions inverted (00):21.10 Cist of energy in backs       bd7_10_24     Psychonetics (bcks depressins inverted (00):21.10 Cist of energy in backs	bdi2 9	Psychometrics-Beck's depressions inventar (BDI)-9. Thoughts of suicide
bb2_11     Psychonetics becks depressions (write (BD) 12) Decisions design       bb2_12     Psychonetics becks depressions (write (BD) 12) Undersams       bb2_13     Psychonetics becks depressions (write (BD) 12) Undersams       bb2_14     Psychonetics becks depressions (write (BD) 12) Undersams       bb2_15     Psychonetics becks depressions (write (BD) 12) Dranes (and exclusions)       bb2_14     Psychonetics becks depressions (write (BD) 12) Dranes (and exclusions)       bb2_15     Psychonetics becks depressions (write (BD) 12) Dranes (and exclusions)       bb2_16     Psychonetics becks depressions (write (BD) 12) Dranes (and exclusions)       bb2_16     Psychonetics becks depressions (write (BD) 12) Dranes (and exclusions)       bb2_16     Psychonetics becks depressions (write (BD) 12) Dranes (and exclusions)       bb2_16     Psychonetics (AC) (and exclusions) <th></th> <th></th>		
bd2_12     Paydometics Back depressions reverse (00.0) 12.0 Loss of Interest       bd2_13     Paydometics Back depressions reverse (00.0) 12.0 Loss of Interest       bd2_14     Paydometics Back depressions reverse (00.0) 12.0 Loss of Interest       bd2_14     Paydometics Back depressions reverse (00.0) 12.0 Loss of Interest       bd2_14     Paydometics Back depressions reverse (00.0) 12.0 Loss of Interest       bd2_15     Paydometics Back depressions reverse (00.0) 12.0 Loss of Interest       bd2_21     Paydometics Back depressions reverse (00.0) 12.0 Loss of Interest       bd2_21     Paydometics Back depressions reverse (00.0) 12.0 Loss of Interest       bd2_21     Paydometics Back depressions reverse (00.0) 12.0 Loss of Interest       bd2_21     Paydometics Advice Back depressions reverse (00.0) 12.0 Loss of Interest       bd2_21     Paydometics Advice Back depressions reverse (00.0) 12.0 Loss of Interest       bd2_21     Paydometics Advice Back depressions reverse (00.0) 12.0 Loss of Interest       bd2_21     Paydometics Advice Back depressions reverse (00.0) 12.0 Loss of Interest       bd2_21     Paydometics Advice Back depressions reverse (00.0) 12.0 Loss of Interest       bd2_21     Paydometics Advice Back depressions reverse (00.0) 12.0 Loss of Interest       bd2_21     Paydometics Advice Back depressions reverse (00.0) 12.0 Loss of Interest       bd2_21     Paydometics Advice Back depressions reverse (00.0) 20.0 Loss of Interest       bd2_21     Paydometics Adv		
bdd_13Psychometric Seck depressions (worker (BD) 13) Prograd by and decisionsbdd_14Psychometric Seck depressions (worker (BD) 14) Charges in psychometric Seck depressions (Worker (BD) 14) Charges		
bd2_14Psychometric Beck's depression worker (BD) 14) Workdesines'sbd2_16Psychometric Seck's depression worker (BD) 15) Disc of an encrybd2_16Psychometric Seck's depression worker (BD) 15) Discover comparisonbd2_17Psychometric Seck's depression worker (BD) 150 Discover comparisonbd2_18Psychometric Seck's depression worker (BD) 150 Discover comparisonbd2_19Psychometric Seck's depression worker (BD) 150 Discover comparisonbd2_19Psychometric Seck's depression worker (BD) 150 Discover comparisonbd3_211Psychometric Seck's depression worker (BD) 150 Discover comparisonbd3_102Psychometric Seck's depression worker (BD) 150 Discover comparisonbd3_102Psychometric Seck's depression worker (BD) 150 Discover comparisonmpd_102Psychometric Seck's depression worker (BD) 150 Discover comparisonmpd_103Psychometric Seck's depression worker (BD) 150 Discover comparisonmpd_103Psychometric Seck's depression worker (BD) 150 Discover comparisonmpd_111Psychometric Seck's depression worker (BD) 150 Discover comparisonmpd_112Psychometric Seck's depression worker (BD) 150 Discover comparisonmpd_113Psychometric Seck's depression worker (BD) 150 Discover comparisonmpd_114Psychometric Seck's depression worker (BD) 150 Discover comparisonmpd_115Psychometric Seck's depression worker (BD) 150 Discover comparisonmpd_116Psychometric Seck's depression worker (BD) 150 Discover comparisonmpd_117Psychometric Seck's depression worker (BD) 150 Discover comparisonmpd_118Psychometric MCG para psychoma		
bd2_f6Psychonetics beck depresants reverla (10) 15) (tas of energybd2_f6Psychonetics beck depresants reverla (10) 17) Industybd2_f6Psychonetics beck depresants reverla (10) 17) Industybd2_f6Psychonetics beck depresants reverla (10) 17) Industybd2_f6Psychonetics beck depresants reverla (10) 20) Falgue or Psychoneticsbd2_f6Psychonetics beck depresants reverla (10) 20) Falgue or Psychoneticsbd1Psychonetics beck depresants reverla (10) 20) Falgue or Psychoneticsbd1Psychonetics (20) depresants reverla (10) 20) Falgue or Psychoneticsreverla (10) Falgue or Psychonetics (20) depresants reverla (10) 20) Falgue or Psychoneticsreverla (10) Falgue or Psychonetics (20) depresants reverla (10) 20) Falgue or Psychoneticsreverla (10) Falgue or Psychonetics (20) depresants reverla (10) 20) Falgue or Psychoneticsreverla (10) Falgue or Psychonetics (20) depresants reverla (10) 20) Falgue or Psychoneticsreverla (10) Falgue or Psychonetics (20) depresants reverla (10) 20) Falgue or Psychoneticsreverla (10) Falgue or Psychonetics (20) depresants reverla (10) 20) Falgue or Psychoneticsreverla (10) Falgue or Psychonetics (20) depresants reverla (10) 20) Falgue or Psychoneticsreverla (10) Falgue or Psychonetics (20) falgue or Psychoneticsreverla (10)	bdi2_13	Psychometrics-Beck's depressions inventar (BDI)-13.) Incapacity to make decisions
bd2_f6Psychonetics beck depresants reverla (10) 15) (tas of energybd2_f6Psychonetics beck depresants reverla (10) 17) Industybd2_f6Psychonetics beck depresants reverla (10) 17) Industybd2_f6Psychonetics beck depresants reverla (10) 17) Industybd2_f6Psychonetics beck depresants reverla (10) 20) Falgue or Psychoneticsbd2_f6Psychonetics beck depresants reverla (10) 20) Falgue or Psychoneticsbd1Psychonetics beck depresants reverla (10) 20) Falgue or Psychoneticsbd1Psychonetics (20) depresants reverla (10) 20) Falgue or Psychoneticsreverla (10) Falgue or Psychonetics (20) depresants reverla (10) 20) Falgue or Psychoneticsreverla (10) Falgue or Psychonetics (20) depresants reverla (10) 20) Falgue or Psychoneticsreverla (10) Falgue or Psychonetics (20) depresants reverla (10) 20) Falgue or Psychoneticsreverla (10) Falgue or Psychonetics (20) depresants reverla (10) 20) Falgue or Psychoneticsreverla (10) Falgue or Psychonetics (20) depresants reverla (10) 20) Falgue or Psychoneticsreverla (10) Falgue or Psychonetics (20) depresants reverla (10) 20) Falgue or Psychoneticsreverla (10) Falgue or Psychonetics (20) depresants reverla (10) 20) Falgue or Psychoneticsreverla (10) Falgue or Psychonetics (20) falgue or Psychoneticsreverla (10)	bdi2 14	Psychometrics-Beck's depressions inventar (BDI)-14.) Worthlessness
bdd_16         Psychometrics Beck Adpressions windle (RDD) 110 (https:// https:// https:		
bdd_10         Psychometrics beck3 depressions inventer (00)-17 () infaulty           bdd_20         Psychometrics beck3 depressions inventer (00)-10 () Changes in appeter (00)-10 () (00) (00) (00) (00) (00) (00) (00)		
bd2_19         Psychonetics-beck3 depressions invents (DD)+13 (Charges inspectie bd2_201           bd1_beck_depressions         Psychonetics-beck3 depressions invents (DD)+10 (DC) (Concentration of bd2_201           bd1_beck_depressions         Psychonetics-beck3 depressions invents (DD)+10 (DC) (Concentration of bd2_201           bd1_beck_depressions         Psychonetics-beck3 depressions invents (DD)+10 (DC) (DC) (DC) (DC)           mpg_modi_psin_depressions         Psychonetics-MCG pan questionnate- (Concepsing) (DC)           mpg_modi_1sin_depressions         Psychonetics-MCG pan questionnate- (Concepsing) (DC)		
bdg_19Psychonetics beds depressions inventig (PD) 19 (Diruly or ordenation power ordenation (PD) 19 (Diruly or ordenation)MdL_beck_depression_2Psychonetics beds depressions inventig (PD) 19 (Diruly or ordenation)mdg_10Psychonetics beds depressions inventig (PD) 19 (Diruly or ordenation)mdg_10Psychonetics beds depressions inventig (PD) 19 (Diruly or ordenation)mdg_11Psychonetics beds depressions inventig (PD) 19 (Diruly or ordenation)mdg_11Psychonetics McG1 pan questionates Comp 1 Flickerms, Putsing, Lawerng, Introdung, Bealing, Psychonetics McG1 pan questionates Comp 2 Flicking, Power, Campon Q, Cambridgmdg_12Psychonetics McG1 pan questionate Comp 2 Flicking, Power, Campon Q, Cambridgmdg_13Psychonetics McG1 pan questionates Comp 2 Flicking, Power, Campon Q, Cambridgmdg_14Psychonetics McG1 pan questionates Comp 2 Flicking, Power, Campon Q, Cambridgmdg_13Psychonetics McG1 pan questionates Comp 2 Flicking, Power, Campon Q, Cambridgmdg_14Psychonetics McG1 pan questionates Comp 2 Flicking, Power, Springmdg_15Psychonetics McG1 pan questionates Comp 1 Flicking, Power, Springmdg_14Psychonetics McG1 pan questionates Comp 1 Flicking, Power, Springmdg_15Psychonetics McG1 pan questionates Comp 1 Flicking, Power, Springmdg_15Psychonetics McG1 pan questionates Comp 1 Flicking, Power, Springmdg_15Psychonetics McG1 pan questionates Comp 1 Flicking, Power, Springmdg_16Psychonetics McG1 pan questionates Comp 1 Flicking, Power, Springmdg_15Psychonetics McG1 pan questionates Comp 1 Flicking, Power, Springmdg_16Psychonetic		
bd2_19         Psychometric-Beck3 depressions inventig(DD)-19 (Diracity or existance)           bd2_beck_depression_mentar_complete         Psychometric-Beck3 depressions inventig(DD)-19 (Diracity or existance)           mpc_mcgl_bandescionante_inters         Psychometric-Beck3 depressionante Corp. 9 Prices (Diracity D) (Diracity or existance)           mpc_mcgl_bandescionante         Psychometric-Beck3 depressionante Corp. 9 Prices (Diracity D) (Diracity or existance)           mpc_mcgl_bandescionante         Psychometric-Beck3 depressionante Corp. 9 Prices (Diracity D) (Diracity Or existance)           mpc_mcgl_bandescionante         Psychometric-Beck3 depressionante Corp. 9 Prices (Diracity D) (Diracity Or existance)           mpc_mcgl_bandescionante         Psychometric-Beck3 depressionante Corp. 9 Prices (Diracity D) (Diracity Or existance)           mpc_mcgl_bandescionante         Psychometric-Beck3 depressionante Corp. 9 Prices (Diracity D) (Diracity Or existance)           mpc_mcgl_bandescionante         Psychometric-Beck3 depressionante Corp. 9 Prices (Diracity D) (Diracity Or existance)           mpc_mcgl_bandescionante         Psychometric-Beck3 depressionante Corp. 9 Prices (Diraci	bdi2_18	Psychometrics-Beck's depressions inventar (BDI)-18.) Changes in appetite
bdg_20Psychonetics-becks depressions invertir (DD) 20) raigue or sexual inferest.bdg_bcd_depressions_invertar_completePsychonetics-becks depressions invertir (DD) 21) raigue or sexual inferest.mog_mog1_mog1_mog1_mos1_mos1_mog1_mos1_mog1_mos1_mog1_mos1_mos1_mos1_mos1_mos1_mos1_mos1_mos	bdi2 19	Psychometrics-Beck's depressions inventar (BDI)-19. Difficulty concentrating
bdl_bdl_cdc_depressors, inventar (bbl_cdt_) Completer           bdl_bdc_depressors, inventar (bbl_cdt_) Completer           mpd_mcgl_pan_destinater_investinater         Prychometics-Reck depressors inventar (bbl_cdt_) Completer           megi_1         Prychome		
bidl_beck_depressions_inventar_complete         Psychonetics-McGi apa questionante:         Psychonetics-McGi apa questionante:           mcgi		
mpgincpilipane, questionnate, limestamp         Psychonetrics-MCGI para questionnate: Survey Iterstamp           mcgin_1         Psychonetrics-MCGI para questionnate: Group 1 it is certing, Polising, Cauvering, Through, Beating, Pounding           mcgin_2         Psychonetrics-MCGI para questionnate: Group 5 Patching, Leonard, Torong, Cauvering, Crushing           mcgin_3         Psychonetrics-MCGI para questionnate: Group 5 Patching, Persong, Cauvering, Crushing           mcgin_4         Psychonetrics-MCGI para questionnate: Group 5 Patching, Persong, Cauvering, Cauvering, Crushing           mcgin_5         Psychonetrics-MCGI para questionnate: Group 5 Patching, Persong, Cauvering, Cau		
in engl_0       Psychonetrics-McGi part questionnare: Group 1 Externg, Publicg, Cueverig, Turbubing, Bealing, Pounding         mcgi_1       Psychonetrics-McGi part questionnare: Group 1 Externg, Publicg, Cueverig, Turbubing, Bealing, Pounding         mcgi_2       Psychonetrics-McGi part questionnare: Group 1 Externg, Publicg, Cueverig, Turbubing, Bealing, Pounding         mcgi_3       Psychonetrics-McGi part questionnare: Group 1 Externg, Publicg, Converg, Crushing         mcgi_1       Psychonetrics-McGi part questionnare: Group 0 Full, Sycherching         mcgi_1       Psychonetrics-MGGi part questionnare: Group 1 Sycher, Hirting, Aching, Henry         mcgi_1       Psychonetrics-MGGi part questionnare: Group 1 Sycher, Riting         mcgi_1       Psychonetrics-MGGi part questionnare: Group 1 Sycher, Riting, Proceeding         mcgi_1       Psychonetrics-MGGi part questionnare: Group 1 Sycher, Riting, Proceeding         mcgi_1       Psychonetrics-MGGi part questionnare: Group 1 Sycher, Riting, Proceeding         mcgi_1       Psychonetrics-MGGi part questionnare: Group 1 Sycher, Sych		
in engl_0       Psychonetrics-McGi part questionnare: Group 1 Externg, Publicg, Cueverig, Turbubing, Bealing, Pounding         mcgi_1       Psychonetrics-McGi part questionnare: Group 1 Externg, Publicg, Cueverig, Turbubing, Bealing, Pounding         mcgi_2       Psychonetrics-McGi part questionnare: Group 1 Externg, Publicg, Cueverig, Turbubing, Bealing, Pounding         mcgi_3       Psychonetrics-McGi part questionnare: Group 1 Externg, Publicg, Converg, Crushing         mcgi_1       Psychonetrics-McGi part questionnare: Group 0 Full, Sycherching         mcgi_1       Psychonetrics-MGGi part questionnare: Group 1 Sycher, Hirting, Aching, Henry         mcgi_1       Psychonetrics-MGGi part questionnare: Group 1 Sycher, Riting         mcgi_1       Psychonetrics-MGGi part questionnare: Group 1 Sycher, Riting, Proceeding         mcgi_1       Psychonetrics-MGGi part questionnare: Group 1 Sycher, Riting, Proceeding         mcgi_1       Psychonetrics-MGGi part questionnare: Group 1 Sycher, Riting, Proceeding         mcgi_1       Psychonetrics-MGGi part questionnare: Group 1 Sycher, Sych	mpg mcgill pain guestionnaire timestamp	Psychometrics-McGill pain questionnaire-Survey timestamp
mcgill 1         Psychometres McGil para questionnare: Group 1 Hixting, Cauvering, Throbung, Estating, Prounding           mcgill 2         Psychometres McGil para questionnare: Group 2 Jumpna, Fashing, Shoding,           mcgill 5         Psychometres McGil para questionnare: Group 5 Prixching, Pressing, Conse,           mcgill 5         Psychometres McGil para questionnare: Group 5 Prixching, Pressing, Conse,           mcgill 6         Psychometres McGil para questionnare: Group 6 Toggin, Pulling, Wrenching           mcgill 7         Psychometres McGil para questionnare: Group 6 Toggin, Pulling, Wrenching, Stating           mcgill 8         Psychometres McGil para questionnare: Group 6 Toggin, Pulling, Wrenching, Stating           mcgill 1         Psychometres McGil para questionnare: Group 6 Toggin, Pulling, Wrenching, Stating           mcgill 1         Psychometres McGil para questionnare: Group 11 Pulling, Chausting           mcgill 1         Psychometres McGil para questionnare: Group 11 Pulling, Chausting           mcgill 1         Psychometres McGil para questionnare: Group 11 Pulling, Chausting           mcgill 1         Psychometres McGil para questionnare: Group 11 Pulling, Chausting           mcgill 1         Psychometres McGil para questionnare: Group 11 Pulling, Chausting           mcgill 1         Psychometres McGil para questionnare: Group 11 Pulling, Chausting           mcgill 1         Psychometres McGil para questionnare: Group 11 Poling, Chausting, Pelerad		
mcgill 2 mcgill 3Psychometres McGil pain questionnare: Corug 2 Jumpta, Ebshing, Shooling 1 Psychometres McGil pain questionnare: Group 8 Traching, Decamp 4 Shooling, Dec		
mcgll 3Paychonetics McGil pair questionnare: Group 3 Prixing, Bothing, Triling, Stabiongmcgll 4Paychonetics McGil pair questionnare: Group 3 Fortan, Catany, Catanya, Cranping, Crushingmcgll 5Paychonetics McGil pair questionnare: Group 3 Fortan, Catany, Catanya, Cranping, Crushingmcgll 6Paychonetics McGil pair questionnare: Group 3 Fortan, Ching, Heavymcgll 7Paychonetics McGil pair questionnare: Group 9 Dull, Stret, Hurling, Aching, Heavymcgll 10Paychonetics McGil pair questionnare: Group 10 Fortan, Suffactingmcgll 11Paychonetics McGil pair questionnare: Group 11 Finis, Extratistingmcgll 121Paychonetics McGil pair questionnare: Group 13 Fortanti, Finish, Ching, Heavymcgll 131Paychonetics McGil pair questionnare: Group 13 Fortanti, Finish, Ching, Suffactingmcgll 141Paychonetics McGil pair questionnare: Group 13 Fortanti, Finish, Ching, Suffactingmcgll 151Paychonetics McGil pair questionnare: Group 15 Fortanti, Finish, Ching, Suffactingmcgll 161Paychonetics McGil pair questionnare: Group 15 Fortanti, Finish, Ching, Fasary, Interse, Unbearablemcgll 161Paychonetics McGil pair questionnare: Group 15 Fortanti, Finish, Ching, Fasarymcgll 161Paychonetics McGil pair questionnare: Group 15 Fortanti, Finish, Ching, Fasarymcgll 161Paychonetics McGil pair questionnare: Group 15 Fortanti, Finish, Ching, Fasarymcgll 161Paychonetics McGil pair questionnare: Group 15 Fortanti, Finish, Ching, Fasarymcgll 161Paychonetics McGil pair questionnare: Group 15 Fortanti, Finish, Ching, Fasarymcgll 161Paychonetics McGil pair questionnare: Group 15 Fortanti, Finish		
mcgll 4Psychometres McGl pain questionnare-Group 4 Starting, Jecerating mcgll 5mcgll 5Psychometres McGl pain questionnare-Group 5 Trading, Pressing, Causking, Campang, Causking mcgll 7mcgll 6Psychometres McGl pain questionnare-Group 6 Trading, Pressing, Pulling, Wenching mcgll 10mcgll 7Psychometres McGl pain questionnare-Group 8 Trading, Starting, Starting		
mcgill_6Psychometrics MCGI pan questionnate Group 6 Tugging, Putting, Venching, V		
mcgll_6Psychometrics MCGI pan questionnate Group 7 Hd, Burning, Stadan, Scannymcgll_6Psychometrics MCGI pan questionnate Group 7 Hd, Burning, Stadan, Scannymcgll_6Psychometrics MCGI pan questionnate Group 5 Dul, Sore Hutting, Arting, Leavingmcgll_10Psychometrics MCGI pan questionnate Group 5 Dul, Sore Hutting, Arting, Leavingmcgll_11Psychometrics MCGI pan questionnate Group 15 Dul, Sore Hutting, Arting, Leavingmcgll_12Psychometrics MCGI pan questionnate Group 15 Dul, Sore Hutting, Arting, Leavingmcgll_13Psychometrics MCGI pan questionnate Group 15 Dulks one, Hutting, Arting, Leavingmcgll_14Psychometrics MCGI pan questionnate Group 15 Dulks one, Hutting, Leaving, Develating, Peretraingmcgll_15Psychometrics MCGI pan questionnate Group 15 Dulks one, Hutting, Leaving, Tearingmcgll_16Psychometrics MCGI pan questionnate Group 15 Dulks one, Hutting, Leaving, Tearingmcgll_20Psychometrics MCGI pan questionnate Group 19 Cont, Codt, Freezongmcgll_21Psychometrics MCGI pan questionnate Corol 19 Cont, Codt, Freezongmcgll_21Psychometrics MCGI pan questionnate Corol 19 Cont, Codt, Freezongpdq_ain deeled.schnetz/Broup PerintPsychometrics ARGI pan questionnate Corol 19 Codt, Codt, Preszngpdq_11Psychometrics ARGI pan questionnate Corol 19 Codt, Codt, Preszngpdq_12Psychometrics ARGI pan questionnate Corol 19 Codt, Codt, Pan detection Navey Innestamppdq_ain deeled.schnetz/BroupperintPsychometrics ARGI pan questionnate Corol 19 Codt, Codt, Pan detection Navey Innestamppdq_ain deeled.schnetz/BroupperintPsychometrics ARGI pan questionnate Corol 19 Codt, Codt,	mcgill_4	Psychometrics-McGill pain questionnaire-Group 4 Sharp, Cutting, Lacerating
mcgll_6Psychometrics MCGI pan questionnate Group 7 Hd, Burning, Stadan, Scannymcgll_6Psychometrics MCGI pan questionnate Group 7 Hd, Burning, Stadan, Scannymcgll_6Psychometrics MCGI pan questionnate Group 5 Dul, Sore Hutting, Arting, Leavingmcgll_10Psychometrics MCGI pan questionnate Group 5 Dul, Sore Hutting, Arting, Leavingmcgll_11Psychometrics MCGI pan questionnate Group 15 Dul, Sore Hutting, Arting, Leavingmcgll_12Psychometrics MCGI pan questionnate Group 15 Dul, Sore Hutting, Arting, Leavingmcgll_13Psychometrics MCGI pan questionnate Group 15 Dulks one, Hutting, Arting, Leavingmcgll_14Psychometrics MCGI pan questionnate Group 15 Dulks one, Hutting, Leaving, Develating, Peretraingmcgll_15Psychometrics MCGI pan questionnate Group 15 Dulks one, Hutting, Leaving, Tearingmcgll_16Psychometrics MCGI pan questionnate Group 15 Dulks one, Hutting, Leaving, Tearingmcgll_20Psychometrics MCGI pan questionnate Group 19 Cont, Codt, Freezongmcgll_21Psychometrics MCGI pan questionnate Corol 19 Cont, Codt, Freezongmcgll_21Psychometrics MCGI pan questionnate Corol 19 Cont, Codt, Freezongpdq_ain deeled.schnetz/Broup PerintPsychometrics ARGI pan questionnate Corol 19 Codt, Codt, Preszngpdq_11Psychometrics ARGI pan questionnate Corol 19 Codt, Codt, Preszngpdq_12Psychometrics ARGI pan questionnate Corol 19 Codt, Codt, Pan detection Navey Innestamppdq_ain deeled.schnetz/BroupperintPsychometrics ARGI pan questionnate Corol 19 Codt, Codt, Pan detection Navey Innestamppdq_ain deeled.schnetz/BroupperintPsychometrics ARGI pan questionnate Corol 19 Codt, Codt,	mcgill 5	Psychometrics-McGill pain questionnaire-Group 5 Pinching, Pressing, Gnawing, Cramping, Crushing
mcgil_7Psychometrics MCGil pan questionnate Group & Finging, Rev, Smarting, Stopingmcgil_9Psychometrics MCGil pan questionnate. Group & Finging, Rev, Smarting, Stopingmcgil_10Psychometrics MCGil pan questionnate. Group & Finging, Rev, Smarting, Stopingmcgil_11Psychometrics MCGil pan questionnate. Group & Finging, Rev, Smarting, Stopingmcgil_12Psychometrics MCGil pan questionnate. Group & Finging, Rev, Smarting, Stopingmcgil_13Psychometrics MCGil pan questionnate. Group & Finging, Rev, Smarting, Stopingmcgil_14Psychometrics MCGil pan questionnate. Group & Finging, Rev, Smarting, Stopingmcgil_15Psychometrics MCGil pan questionnate. Group & Finging, Rev, Smarting, Stopingmcgil_16Psychometrics MCGil pan questionnate. Group & Finging, Rev, Stoping, Toulescome, Mserable, Interse, Unbearablemcgil_17Psychometrics MCGil pan questionnate. Group & Finging, Rev, Stoping, Toulescome, Mserable, Interse, Unbearablemcgil_21Psychometrics MCGil pan questionnate. Group & Finging, Rev, Stoping, Toulescome, Mserable, Interse, Unbearablemcgil_21Psychometrics MCGil pan questionnate. Group & Finging, Rev, Natscaling, Agnrozag, Dreadilu, Tortingmcgil_23Psychometrics Stoping pan questionnate. Complete?pdq_3Psychometrics spanDETECI (PDO) questionnate for neuropablic pan detection- Stoping and election-		
mcgill_9Psychometrics MCGil pan questionnare Group Dull, Sice, Huting, Ating, Heavymcgill_10Psychometrics MCGil pan questionnare Group Dull, Sice, Huting, Ating, Heavymcgill_11Psychometrics MCGil pan questionnare Group 11 Fing, Exhitting, Ating, Heavymcgill_12Psychometrics MCGil pan questionnare Group 13 Feahl, Finder, Taut (Inth), Rasping, Splittingmcgill_13Psychometrics MCGil pan questionnare Group 13 Feahl, Finder, Yucous, Killingmcgill_14Psychometrics MCGil pan questionnare Group 13 Feahl, Finder, Yucous, Killingmcgill_15Psychometrics MCGil pan questionnare Group 16 Annoym, Troublesmcgill_16Psychometrics MCGil pan questionnare Group 16 Annoym, Troublesmcgill_17Psychometrics MCGil pan questionnare Group 16 Annoym, Troublesmcgill_18Psychometrics MCGil pan questionnare Group 10 Annoym, Troublesmcgill_20Psychometrics MCGil pan questionnare Group 10 Annoym, Troublesmcgill_21Psychometrics MCGil pan questionnare Group 10 Angoig, Nasseding, Aponzing, Dreadul, Toturingmcgill_21Psychometrics MCGil pan questionnare Group 20 Angoig, Nasseding, Aponzing, Dreadul, Toturingmcgill_21Psychometrics Angoil pan questionnare Group 20 Angoig, Nasseding, Aponzing, Dreadul, Toturingpdq_21Psychometrics and DETECT (POD) questionnare to reuropathic pain detection - Survey Investamppdq_43pain questionnare Group 20 Angoig, Nasseding, Aponzing, Dreadul, Andulan, Angoi Angoi, Angoi Angoi, Angoi Ang		
megin_0Psychometrics-MCGII pan questionnare-Coop Dut, Sore, Huting, Aching, Heavymegin_10Psychometrics-MCGII pan questionnare-Coop Dut, Sore, Huting, Aching, Heavymegin_12Psychometrics-MCGII pan questionnare-Coop Dut, Sore, Huting, Sufficiencemegin_13Psychometrics-MCGII pan questionnare-Coop Di Stekrain, Sufficiencemegin_14Psychometrics-MCGII pan questionnare-Coop Di Stekrain, Gruein, Coue, Vicius, Killingmegin_15Psychometrics-MCGII pan questionnare-Coop Di Venchi, Buddingmegin_16Psychometrics-MCGII pan questionnare-Coop Di Venchi, Buddingmegin_17Psychometrics-MCGII pan questionnare-Coop Di Venchi, Buddingmegin_18Psychometrics-MCGII pan questionnare-Coop Di Venchi, Code, Freezingmegin_29Psychometrics-MCGII pan questionnare-Coop Di Venchi, Code, Freezingmegin_201Psychometrics-MCGII pan questionnare-Coop Di Venchi, Code, Freezingmegin_21Psychometrics-MCGII pan questionnare-Coop Di Venchi, Code, Freezingpdq_11sensation In the areas of Vour panmegin_201Psychometrics-panDETECT (PDO) questionnare for neuropathic pain detection-Do you suff from a burningpdq_2hpdq_1pdq_4dd_0Psychometrics-panDETECT (PDO) questionnare for neuropathic pain detection tabulik question hear areas of vour panpdq_4dd_0Psychometrics-panDETECT (PDO) questionnare for neuropathic pain detection tabulik question hear areas of vour panpdq_4dd_1Psychometrics-panDETECT (PDO) questionnare for neuropathic pain detection tabulik question hear areas of vour panpdq_4dd_1Psychometrics-panDETECT (PDO) questionnare for neuropathic pain detection tabulik ques		
megil_10Psychometics-McGil pan questionnare-Corup 11 Ting, Fatu (tiph), Rasping, Spittingmegil_12Psychometics-McGil pan questionnare-Corup 12 kickning, Subtoatingmegil_13Psychometics-McGil pan questionnare-Corup 13 keanting, Subtoatingmegil_14Psychometics-McGil pan questionnare-Corup 13 keanting, Cruely, Vickus, Kilingmegil_15Psychometics-McGil pan questionnare-Corup 15 weich (psychometics-McGil pan questionnare-Corup 15 weich), Rasping, Daving, Teamgmegil_16Psychometics-McGil pan questionnare-Corup 12 Kenting, Squetz, Parking, Teamgmegil_20Psychometics-McGil pan questionnare-Corup 12 Kost, Nun, Squeezgn, Drawing, Teamgmegil_21Psychometics-McGil pan questionnare-Corup 12 Kost, Nun, Squeezgn, Drawing, Teamgmegil_21Psychometics-McGil pan questionnare-Corup 12 Kost, Nun, Squeezgn, Drawing, Teamgpdq_1aPsychometics-McGil pan questionnare-Corup 12 Kost, Nun, Squeezgn, Drawing, Teamgpdq_1Psychometics-SpanDETEC1 (POD) questionnare for neuropathic pain detection. Due vou suffer ron a burningpdq_21Psychometics-SpanDETEC1 (PDD) questionnare for neuropathic pain detection buy vou painpdq_4dd_0Coccasionaly paintul in these areas?pdq_4dd_1Psychometics-SpanDETEC1 (PDD) questionnare for neuropathic pain detection is coid or heat (bath water)cccasionaly paintul in these areas?Psychometics-spanDETEC1 (PDD) questionnare for neuropathic pain detection is coid or heat (bath water)cccasionaly paintul in these areas?Psychometics-spanDETEC1 (PDD) questionnare		
mediji [11Psychometrics McGil pan questionnare-Croup 12 Sitkening, Suffocatingmediji [12Psychometrics McGil pan questionnare-Croup 13 Sitkening, Suffocatingmediji [14Psychometrics McGil pan questionnare-Croup 14 Punshing, Grueling, Gruel	mcgill_9	Psychometrics-McGill pain questionnaire-Group 9 Dull, Sore, Hurting, Aching, Heavy
mediji [11Psychometrics McGil pan questionnare-Croup 12 Sitkening, Suffocatingmediji [12Psychometrics McGil pan questionnare-Croup 13 Sitkening, Suffocatingmediji [14Psychometrics McGil pan questionnare-Croup 14 Punshing, Grueling, Gruel	mcgill 10	Psychometrics-McGill pain guestionnaire-Group 10 Tender, Taut (tight), Rasping, Splitting
mcglil12Psychometrics-McGli pain questionnare-Group 13 Seckening, Sublockingmcglil14Psychometrics-McGli pain questionnare-Group 13 Punchang, Gruely, Sciuous, Killingmcglil15Psychometrics-McGli pain questionnare-Group 13 Punchang, Gruely, Sciuous, Killingmcglil16Psychometrics-McGli pain questionnare-Group 13 Punchang, Benetarian, Pincerang, Penetarian, Pincerangmcglil16Psychometrics-McGli pain questionnare-Group 13 Spitched, Bindingmcglil19Psychometrics-McGli pain questionnare-Group 13 Spitchedpdq_pain_detect_schmetz/agebogin_limestampPsychometrics-BindDETECT (PDQ) questionnare for neuropathic pain detection-Survey timestamppdq_1sensation in the areas methored?pdq_41sensation file areas areas?pdq_4dpaint in these areas?pdq_4dd_0cecasionaly paintoTECT (PDQ) questionnare for neuropathic pain detection-Is cid or heat (bath water)pdq_4dd_1cecasionaly paintoTECT (PDQ) questionnare for neuropathic pain detection-Is cid or heat (bath water)pdq_4dd_2cecasionaly paintoTECT (PDQ) questionnare for neuropathic pain detection-Is cid or heat (bath water)pdq_4dd_3cecasionaly paintoTECT (PDQ) questionnare for neuropathic pain detection-Is cid or heat (bath water)<		
mcgill_13Psychometrics-McGill pain questionnaire-Group 13 Practul, Fightul, Territyngmcgill_14Psychometrics-McGill pain questionnaire-Group 13 Practul, Fightul, Territyngmcgill_15Psychometrics-McGill pain questionnaire-Group 13 Practul, Fightul, Territyngmcgill_16Psychometrics-McGill pain questionnaire-Group 15 Practul, Fightul, Territyngmcgill_17Psychometrics-McGill pain questionnaire-Group 15 Practul, Fightul, Territyngmcgill_18Psychometrics-McGill pain questionnaire-Group 15 Oct, Oct, Treezngmcgill_20Psychometrics-McGill pain questionnaire-Group 20 Questionnaire for neuropathic pain detection-Survey Imestamppdq_21Psychometrics-McGill pain questionnaire for neuropathic pain detection-Do you suffer from a burningpdq_23Psychometrics-PairDETECT (PDO) questionnaire for neuropathic pain detection-Do you suffer from a burningpdq_4Psychometrics-PairDETECT (PDO) questionnaire for neuropathic pain detection-Do you suffer from a burningpdq_4Psychometrics-PairDETECT (PDO) questionnaire for neuropathic pain detection-Do you suffer from a burningpdq_4Psychometrics-PairDETECT (PDO) questionnaire for neuropathic pain detection-Do you suffer from a burningpdq_44d_0Coccasionally paint he areas of your painpdq_44d_0Psychometrics-PairDETECT (PDO) questionnaire for neuropathic pain detection-is light burch (clothing, duvel)pdq_4dd_1Coccasionally paint he areas of your painpdq_4dd_2Psychometrics-PairDETECT (PDO) questionnaire for neuropathic pain detection-is cold or heal (bath water)pdq_4dd_1Coccasionally paint he areas of your painpdq_4dd_2Psychometrics		
mcgll_14Psychometrics-MCGII pan questionnare-Group 15 WriteHod, Binding regult_16mcgll_15Psychometrics-MCGII pan questionnare-Group 15 WriteHod, Binding regult_16mcgll_16Psychometrics-MCGII pan questionnare-Group 15 Sprit, Numb, Squeezing, Drawing, Tearing mcgll_28mcgll_29Psychometrics-MCGII pan questionnare-Group 15 Sprit, Numb, Squeezing, Drawing, Tearing mcgll_20mcgll_29Psychometrics-MCGII pan questionnare-Group 15 Sprit, Numb, Squeezing, Drawing, Tearing mcgll_20mcgll_29Psychometrics-MCGII pan questionnare-Group 15 Sprit, Numb, Squeezing, Drawing, Tearing Psychometrics-MCGII pan questionnare-Group 15 Sprit, Numb, Squeezing, Drawing, Tearing Psychometrics-MCGII pan questionnare-Group 15 Gprit, Numb, Squeezing, Drawing, Tearingmcgll_pan_detect_schmerztragebegen_limestampPsychometrics-MCGII pan questionnare for neuropathic pain delection-Survey functionare Psychometrics-MCDI questionnare for neuropathic pain delection-Survey function, duvely paint lin fless areas?pdq_21pdq_2pdq_44Psychometrics-MCDI questionnare for neuropathic pain delection-I scold or heat (bath water) occasionaly paint lin fless areas?pdq_4dd_0cacasionaly paint lin fless areas?pdq_4dd_1cacasionaly paint lin fless areas?pdq_4dd_3cacasionaly paint lin fless areas?pdq_4dd_4cacasionaly paint lin fless areas?pdq_4dd_5cacasionaly paint lin fless areas?pdq_4dd_6cacasionaly paint lin fless areas?pdq_4dd_6cacasionaly paint lin fless areas?pdq_4dd_6cacasionaly paint lin fless areas?pdq_4dd_6cacasionaly paint lin fless areas? <tr< th=""><th></th><th></th></tr<>		
mcgill_16Psychometrics-McGil pain questionnare-Group 16 Wretched, Blindingmcgill_17Psychometrics-McGil pain questionnare-Group 17 Spreading, Radiating, Penetraling, Percingmcgill_18Psychometrics-McGil pain questionnare-Group 17 Spreading, Radiating, Penetraling, Percingmcgill_20Psychometrics-McGil pain questionnare-Group 18 TopH, Numb, Squeezing, Drawing, Tearingmcgill_21Psychometrics-McGil pain questionnare-Group 19 Cool, Codd, Freezingmcgill_21Psychometrics-McGil pain questionnare-Group 19 Cool, Codd, Freezingmpq_mcgill_pain questionnare-completePsychometrics-McGil pain questionnare-Group 19 Cool, Codd, Freezingpdq_1Psychometrics-McGil pain questionnare-Completepdq_2Psychometrics-McGil pain questionnare-Completepdq_1Psychometrics-panDETECT (PDQ) questionnare for neuropathic pain detection-Survey timestamppsychometrics-panDETECT (PDQ) questionnare for neuropathic pain detection-Do you suffer from a burningpdq_2Psychometrics-panDETECT (PDQ) questionnare for neuropathic pain detection-Have flash-like, electrifyingpdq_4dPsychometrics-panDETECT (PDQ) questionnare for neuropathic pain detection-Is poil bloch (cothing, duvet)pdq_4dd_0Coccasionally painthin frees areas?pdq_4dd_1Coccasionally painthin frees areas?pdq_4dd_2Coccasionally painthin frees areas?pdq_4dd_3Coccasionally painthin frees areas?pdq_4dd_6Coccasionally painthin frees areas?pdq_4dd_6Coccasionally painthin frees areas?pdq_4dd_6Coccasionally painthin frees areas?pdq_4dd_6Coccasionally painthin frees areas?		
mcgill_16Psychometrics-McGil pain questionnare Group 16 Annoyng, Troublesome, Miserable, Intense, Unbearablemcgill_18Psychometrics-McGil pain questionnare Group 16 Tight, Numb, Squeezng, Drawng, Tearingmcgill_20Psychometrics-McGil pain questionnare. Group 10 Cool, Cod, Ferzenqmcgill_21Psychometrics-McGil pain questionnare. Group 10 Cool, Cod, Ferzenqmcgill_21Psychometrics-McGil pain questionnare.pdq_ain_detet_schmert/ragetogen_timestampPsychometrics-McGil pain questionnare.pdq_ain_detet_schmert/ragetogen_timestampPsychometrics-McGil pain questionnare for neuropathic pain detection-Do vol sulfer from a burningpdq_1Psychometrics-painDETECT (PDO) questionnare for neuropathic pain detection-Do vol sulfer from a burningpdq_13Psychometrics-painDETECT (PDO) questionnare for neuropathic pain detection-by vol sulfer from a burningpdq_4Psychometrics-painDETECT (PDO) questionnare for neuropathic pain detection-s light bouch (dothing, duvel)pdq_4dPsychometrics-painDETECT (PDO) questionnare for neuropathic pain detection-is coid or heat (bath water)pdq_4dd_1Psychometrics-painDETECT (PDO) questionnare for neuropathic pain detection-is coid or heat (bath water)pdq_4dd_2Psychometrics-painDETECT (PDO) questionnare for neuropathic pain detection-is coid or heat (bath water)pdq_4dd_3Psychometrics-painDETECT (PDO) questionnare for neuropathic pain detection-is coid or heat (bath water)pdq_4dd_3Psychometrics-painDETECT (PDO) questionnare for neuropathic pain detection-is coid or heat (bath water)pdq_4dd_4dPsychometrics-painDETECT (PDO) questionnare for neuropathic pain detection-is coid or heat (bath water) <th>mcgill_14</th> <th>Psychometrics-McGill pain questionnaire-Group 14 Punishing, Grueling, Cruel, Vicious, Killing</th>	mcgill_14	Psychometrics-McGill pain questionnaire-Group 14 Punishing, Grueling, Cruel, Vicious, Killing
mcgil_17Psychometrics McGil pain questionnare-Group 17 Spreading, Radiating, Penetrating, Peneerating, Penetra	mcgill_15	Psychometrics-McGill pain questionnaire-Group 15 Wretched, Blinding
mcgil_17Psychometrics McGil pain questionnare-Group 17 Spreading, Radiating, Penetrating, Peneerating, Penetra	mcgill 16	Psychometrics-McGill pain guestionnaire-Group 16 Annoving, Troublesome, Miserable, Intense, Unbearable
mcgil_19Psychometrics McGil pain questionnaire- Group 18 Tight, Numb, Squeezing, Drawing, Tearingmcgil_20Psychometrics McGil pain questionnaire- Group 20 Nagging, Nauseating, Agonizing, Dreadful, Torturingmpq_mcgil_21Psychometrics McGil pain questionnaire- Completepdq_pain_questionnaire_completePsychometrics McGil pain questionnaire.pdq_11Psychometrics McGil pain questionnaire for neuropathic pain detection-Survey linestamppdq_2Psychometrics painDETECT (PDQ) questionnaire for neuropathic pain detection-Do you suffer from a burningpdq_3pdq_4pdq_4Psychometrics painDETECT (PDQ) questionnaire for neuropathic pain detection-lis light louch (dothing, duvel)pind_4dPsychometrics painDETECT (PDQ) questionnaire for neuropathic pain detection-lis light louch (dothing, duvel)pind_4dPsychometrics painDETECT (PDQ) questionnaire for neuropathic pain detection-lis light louch (dothing, duvel)pind_4dd_0Cecasionally paintul in these areas?pdq_4dd_1Cecasionally paintul in these areas?pdq_4dd_2Psychometrics painDETECT (PDQ) questionnaire for neuropathic pain detection-lis cold or heat (bath water)pdq_4dd_3Cecasionally paintul in these areas?pdq_4dd_3Psychometrics painDETECT (PDQ) questionnaire for neuropathic pain detection-lis cold or heat (bath water)pdq_4dd_3Cecasionally paintul in these areas?pdq_4dd_4Psychometrics painDETECT (PDQ) questionnaire for neuropathic pain detection-lis cold or heat (bath water)pdq_4dd_4Cecasionally paintul in these areas?pdq_4dd_4Psychometrics painDETECT (PDQ) questionnaire for neuropathic pain det		
mcglil_30 mcglil_20 mcglil_21Psychometrics McGil pain questionnare-Group 19 Cool, Cold, Freezing mcglil_21mpq_mcglil_21 mpd_pain_detect_schmerzfragebogen_timestampPsychometrics McGil pain questionnare-Complete?pdq_pain_detect_schmerzfragebogen_timestampPsychometrics McGil pain questionnare for neuropathic pain detection. Survey timestamppdq_1Psychometrics McGil pain questionnare for neuropathic pain detection. Survey timestamppdq_2Psychometrics painDETECT (PDO) questionnare for neuropathic pain detection. Poy vou fire na burning sensation in the areas mentioned?pdq_3Psychometrics painDETECT (PDO) questionnare for neuropathic pain detection. Poy vou fire na burning sensation (such as pris and needles, electrical tingling) in the areas of your painpdq_4Psychometrics painDETECT (PDO) questionnare for neuropathic pain detection. Have flash-like, electrifying pain attacks in the areas of your painpdq_4dd_0Psychometrics painDETECT (PDO) questionnare for neuropathic pain detection. Have flash-like, electrifying pain attacks in the areas of your painpdq_4dd_1Psychometrics painDETECT (PDO) questionnare for neuropathic pain detection. Have flash-like, electrifying pain attacks in the areas of your painpdq_4dd_2Psychometrics painDETECT (PDO) questionnare for neuropathic pain detection. Have flash-like, electrifying pain attacks in the areas of your painpdq_4dd_4Psychometrics painDETECT (PDO) questionnare for neuropathic pain detection. Have flash-like, electrifying pain detection. Have flash-like, electrifying pain detection. Facil (Path water) occasionally painful in these areas?pdq_4dd_4Psychometrics painDETECT (PDO) questionnare for neuropathic pain de		
mcglil 20 mcglil 21 mcglil 21Psychometrics McGil pain questionnare- Group 20 Nagging, Nauseating, Agonizing, Dreadful, Torturing Psychometrics McGil pain questionnare- Complete?mpq_mcglil_pain_questionnare_complete pdq_pain_detect_chemetragebogen_timestampPsychometrics painDETECT (PDO) questionnare for neuropathic pain detection-Do you surfer from a burning sensation in the areas mentioned?pdq_1Psychometrics painDETECT (PDO) questionnare for neuropathic pain detection-Do you have a lingling or tingling sensation in the areas mentioned?pdq_3Psychometrics painDETECT (PDO) questionnare for neuropathic pain detection-Lis light fouch (clothing, duret) painful in these areas and peeddes, electrical lingling) in the areas of your pain paint distance in these areas of your painpdq_4d1_0Psychometrics-painDETECT (PDO) questionnare for neuropathic pain detection-Lis cold or heat (bath water) orcasionally painful in these areas of your painpdq_4dd1_1Psychometrics-painDETECT (PDO) questionnaire for neuropathic pain detection-Lis cold or heat (bath water) orcasionally painful in these areas?pdq_4dd2_1Occasionally painful in these areas?pdq_4dd_3Occasionally painful in these areas?pdq_4dd_3Occasionally painful in these areas?pdq_4dd_4Occasionally painful in these areas?pdq_4dd_4 <th></th> <td></td>		
mcgill 21 mpq_mcgill pain questionnaire-Psychometrics McGill pain questionnaire-pdq_bain_detect_schmerztragebogen_timestampPsychometrics-painDETECT (PDQ) questionnaire for neuropathic pain detection-Do you share a lingling or tingling assession in the areas mentioned?pdq_1pdq_2pdq_3pdq_4pdq_4Psychometrics-painDETECT (PDQ) questionnaire for neuropathic pain detection-Do you have a lingling or tingling sensation (such as pins and needles, electrical lingling) in the areas of your painpdq_3pdq_4pdq_4Psychometrics-painDETECT (PDQ) questionnaire for neuropathic pain detection-Have flash-like, electrifying pain diatas in the areas of your painpdq_4dd_0Psychometrics-painDETECT (PDQ) questionnaire for neuropathic pain detection-las cold or heat (bath water) occasionally painful in these areas?pdq_4dd_1Psychometrics-painDETECT (PDQ) questionnaire for neuropathic pain detection-ls cold or heat (bath water) occasionally painful in these areas?pdq_4dd_3Psychometrics-painDETECT (PDQ) questionnaire for neuropathic pain detection-ls cold or heat (bath water) occasionally painful in these areas?pdq_4dd_4Psychometrics-painDETECT (PDQ) questionnaire for neuropathic pain detection-ls cold or heat (bath water) occasionally painful in these areas?pdq_4dd_4Psychometrics-painDETECT (PDQ) questionnaire for neuropathic pain detection-ls cold or heat (bath water) occasionally painful in these areas?pdq_4dd_4Psychometrics-painDETECT (PDQ) questionnaire for neuropathic pain detection-ls cold or heat (bath water) occasionally painful in these areas?pdq_4dd_6Psychometrics-painDETECT (PDQ) questionnaire for neuropathic pain detection		
mpq_mcgill_pain_qiuestionnaire_complete?Psychometrics-panDETEGT (PDQ) questionnaire for neuropathic pain detection-Do you suffer from a burning sensation in the areas mentioned?pdq_1Psychometrics-panDETEGT (PDQ) questionnaire for neuropathic pain detection-Do you suffer from a burning sensation in the areas mentioned?pdq_2Psychometrics-panDETEGT (PDQ) questionnaire for neuropathic pain detection-Do you have a lingting or tingting sensation (such as pins and needed, electrical tingting) in the areas of your pain psychometrics-panDETEGT (PDQ) questionnaire for neuropathic pain detection-bis light touch (clothing, duvel) painful in these areas?pdq_4dPsychometrics-painDETEGT (PDQ) questionnaire for neuropathic pain detection-bis light touch (clothing, duvel) painful in these areas?pdq_4dd_0Psychometrics-painDETEGT (PDQ) questionnaire for neuropathic pain detection-lis cold or heat (bath water) occasionally paint in these areas?pdq_4dd_1Psychometrics-painDETEGT (PDQ) questionnaire for neuropathic pain detection-lis cold or heat (bath water) occasionally paint in these areas?pdq_4dd_3Psychometrics-painDETEGT (PDQ) questionnaire for neuropathic pain detection-lis cold or heat (bath water) occasionally paint in these areas?pdq_4dd_4Psychometrics-painDETEGT (PDQ) questionnaire for neuropathic pain detection-lis cold or heat (bath water) occasionally paint in these areas?pdq_4dd_6Occasionally paint in these areas?pdq_4dd_6Occasionally paint in these areas?pdq_fadPsychometrics-painDETEGT (PDQ) questionnaire for neuropathic pain detection-lis cold or heat (bath water) occasionally paint in these areas?pdq_fadOccasionally paint in these areas?pdq_	mcgill_20	Psychometrics-McGill pain questionnaire-Group 20 Nagging, Nauseating, Agonizing, Dreadful, Torturing
mpq_mcgill_pain_qiuestionnaire_complete?Psychometrics-panDETEGT (PDQ) questionnaire for neuropathic pain detection-Do you suffer from a burning sensation in the areas mentioned?pdq_1Psychometrics-panDETEGT (PDQ) questionnaire for neuropathic pain detection-Do you suffer from a burning sensation in the areas mentioned?pdq_2Psychometrics-panDETEGT (PDQ) questionnaire for neuropathic pain detection-Do you have a lingting or tingting sensation (such as pins and needed, electrical tingting) in the areas of your pain psychometrics-panDETEGT (PDQ) questionnaire for neuropathic pain detection-bis light touch (clothing, duvel) painful in these areas?pdq_4dPsychometrics-painDETEGT (PDQ) questionnaire for neuropathic pain detection-bis light touch (clothing, duvel) painful in these areas?pdq_4dd_0Psychometrics-painDETEGT (PDQ) questionnaire for neuropathic pain detection-lis cold or heat (bath water) occasionally paint in these areas?pdq_4dd_1Psychometrics-painDETEGT (PDQ) questionnaire for neuropathic pain detection-lis cold or heat (bath water) occasionally paint in these areas?pdq_4dd_3Psychometrics-painDETEGT (PDQ) questionnaire for neuropathic pain detection-lis cold or heat (bath water) occasionally paint in these areas?pdq_4dd_4Psychometrics-painDETEGT (PDQ) questionnaire for neuropathic pain detection-lis cold or heat (bath water) occasionally paint in these areas?pdq_4dd_6Occasionally paint in these areas?pdq_4dd_6Occasionally paint in these areas?pdq_fadPsychometrics-painDETEGT (PDQ) questionnaire for neuropathic pain detection-lis cold or heat (bath water) occasionally paint in these areas?pdq_fadOccasionally paint in these areas?pdq_	mcgill 21	Psychometrics-McGill pain guestionnaire-
pdq_pain_detect_schmerzfragebogen_timestampPsychometrics-painDETECT (PDQ) guestionnaire for neuropathic pain detection-Survey timestamppdq_1psychometrics-painDETECT (PDQ) guestionnaire for neuropathic pain detection-Do you start from a burningpdq_2ingling sensation (such as prins and needles, etectrical tingling) in the areas of your painpdq_3pdq_4pdq_4opdq_4pdq_4pdq_4pdq_4pdq_4pdq_4pdq_4pdq_4pdq_4pdq_4pdq_4pdq_4pdq_4pdq_4dd_0peychometrics-painDETECT (PDQ) questionnaire for neuropathic pain detection-Is light touch (clothing, duvet)paintul in these areas?Peychometrics-painDETECT (PDQ) questionnaire for neuropathic pain detection-Is cold or heat (bath water)occasionally paintul in these areas?peychometrics-painDETECT (PDQ) questionnaire for neuropathic pain detection-Is cold or heat (bath water)occasionally paintul in these areas?peychometrics-painDETECT (PDQ) questionnaire for neuropathic pain detection-Is cold or heat (bath water)occasionally paintul in these areas?peychometrics-painDETECT (PDQ) questionnaire for neuropathic pain detection-Is cold or heat (bath water)occasionally paintul in these areas?peychometrics-painDETECT (PDQ) questionnaire for neuropathic pain detection-Is cold or heat (bath water)occasionally paintul in these areas?peychometrics-painDETECT (PDQ) questionnaire for neuropathic pain detection-Is cold or heat (bath water)occasionally paintul in these areas?peychometrics-painDETECT (PDQ) questionnaire for neuropathic pain detection-Is cold or heat (bath water)oc		
pdq_1Psychometrics-painDETECT (PDQ) questionnaire for neuropathic pain detection-Do you suffer from a burningpdq_2pdq_3pdq_3Psychometrics-painDETECT (PDQ) questionnaire for neuropathic pain detection-Do you have a tingling or tingling sensation (such as pins and needes, electrical lingling)) in the areas of your painpdq_4Psychometrics-painDETECT (PDQ) questionnaire for neuropathic pain detection-Is light louch (clothing, duvel) painful in these areas?pdq_4dd0Psychometrics-painDETECT (PDQ) questionnaire for neuropathic pain detection-Is cold or heat (bath water) occasionally painful in these areas?pdq_4dd_1Psychometrics-painDETECT (PDQ) questionnaire for neuropathic pain detection-Is cold or heat (bath water) occasionally painful in these areas?pdq_4dd_2Psychometrics-painDETECT (PDQ) questionnaire for neuropathic pain detection-Is cold or heat (bath water) occasionally painful in these areas?pdq_4dd_3Psychometrics-painDETECT (PDQ) questionnaire for neuropathic pain detection-Is cold or heat (bath water) occasionally painful in these areas?pdq_4dd_3Psychometrics-painDETECT (PDQ) questionnaire for neuropathic pain detection-Is cold or heat (bath water) occasionally painful in these areas?pdq_4dd_6Psychometrics-painDETECT (PDQ) questionnaire for neuropathic pain detection-Is cold or heat (bath water) occasionally painful in these areas?pdq_4dd_6Psychometrics-painDETECT (PDQ) questionnaire for neuropathic pain detection-Is cold or heat (bath water) occasionally painful in these areas?pdq_4dd_6Psychometrics-painDETECT (PDQ) questionnaire for neuropathic pain detection-Is cold or heat (bath water) occasionally painful in these areas?pdq_6d <th></th> <td></td>		
pdq_1sensation in the areas mentioned?pdq_2Psychometrics-painDETEGT (PDQ) questionnaire for neuropathic pain detection-Do you have a tingling or tingling sensation (such as pins and needles, electrical tingling) in the areas of your painpdq_3Psychometrics-painDETEGT (PDQ) questionnaire for neuropathic pain detection-Is light louch (clothing, duvel) painful in these areas?pdq_4Psychometrics-painDETEGT (PDQ) questionnaire for neuropathic pain detection-Is light louch (clothing, duvel) painful in these areas?pdq_4dd0Psychometrics-painDETEGT (PDQ) questionnaire for neuropathic pain detection-Is cold or heat (bath water) occasionally painful in these areas?pdq_4dd_1Psychometrics-painDETEGT (PDQ) questionnaire for neuropathic pain detection-Is cold or heat (bath water) occasionally painful in these areas?pdq_4dd_2Psychometrics-painDETEGT (PDQ) questionnaire for neuropathic pain detection-Is cold or heat (bath water) occasionally painful in these areas?pdq_4dd_3occasionally painful in these areas?pdq_4dd_4occasionally painful in these areas?pdq_4dd_4occasionally painful in these areas?pdq_4dd_5occasionally painful in these areas?pdq_4dd_6occasionally painful in these areas?pdq_4dd_6occasionally painful in these areas?pdq_4dd_6occasionally painful in these areas?pdq_4dd_6occasionally painful in these areas?pdq_6aPsychometrics-painDETEGT (PDQ) questionnaire for neuropathic pain detection-Is cold or heat (bath water) occasionally painful in these areas?pdq_6aPsychometrics-painDETEGT (PDQ) questionnaire for neuropathic pain detection-ls cold or	pud_pum_deteet_semmerzinagebogen_umestamp	
pdq_2Benchamberpdq_2Psychometrics-painDETECT (PDQ) questionnaire for neuropathic pain detection-Is light touch (clothing, duvet)pdq_3Psychometrics-painDETECT (PDQ) questionnaire for neuropathic pain detection-Is light touch (clothing, duvet)pdq_4Psychometrics-painDETECT (PDQ) questionnaire for neuropathic pain detection-Is light touch (clothing, duvet)pdq_4dPsychometrics-painDETECT (PDQ) questionnaire for neuropathic pain detection-Is light touch (clothing, duvet)pdq_4dd0Psychometrics-painDETECT (PDQ) questionnaire for neuropathic pain detection-Is cold or heat (bath water)occasionally paintul in these areas?Psychometrics-painDETECT (PDQ) questionnaire for neuropathic pain detection-Is cold or heat (bath water)occasionally paintul in these areas?Psychometrics-painDETECT (PDQ) questionnaire for neuropathic pain detection-Is cold or heat (bath water)occasionally paintul in these areas?Psychometrics-painDETECT (PDQ) questionnaire for neuropathic pain detection-Is cold or heat (bath water)occasionally paintul in these areas?Psychometrics-painDETECT (PDQ) questionnaire for neuropathic pain detection-Is cold or heat (bath water)occasionally paintul in these areas?Psychometrics-painDETECT (PDQ) questionnaire for neuropathic pain detection-Is cold or heat (bath water)occasionally paintul in these areas?Psychometrics-painDETECT (PDQ) questionnaire for neuropathic pain detection-Is cold or heat (bath water)occasionally paintul in these areas?Psychometrics-painDETECT (PDQ) questionnaire for neuropathic pain detection-Is cold or heat (bath water)occasionally paintul in these areas?Psychometrics-painDETECT (PDQ) questionnaire for neuropathic pain detect	pdg 1	
pdq_2tingling sensation (such as pins and needles, electrical tingling) in the areas of your painpdq_3Psychometrics-painDETECT (POQ) questionnaire for neuropathic pain detection-Is light houch (clothing, duvel)pdq_4paintal in these areas?pdq_4dd0Psychometrics-painDETECT (PDQ) questionnaire for neuropathic pain detection-Is cold or heat (bath water)occasionally paintul in these areas?occasionally paintul in these areas?pdq_4dd1Psychometrics-painDETECT (PDQ) questionnaire for neuropathic pain detection-Is cold or heat (bath water)occasionally paintul in these areas?occasionally paintul in these areas?pdq_4dd2psychometrics-painDETECT (PDQ) questionnaire for neuropathic pain detection-Is cold or heat (bath water)occasionally paintul in these areas?occasionally paintul in these areas?pdq_4dd_3Psychometrics-painDETECT (PDQ) questionnaire for neuropathic pain detection-Is cold or heat (bath water)occasionally paintul in these areas?occasionally paintul in these areas?pdq_4dd_6Psychometrics-painDETECT (PDQ) questionnaire for neuropathic pain detection-Is cold or heat (bath water)occasionally paintul in these areas?occasionally paintul in these areas?pdq_4dd_6Psychometrics-painDETECT (PDQ) questionnaire for neuropathic pain detection-Is cold or heat (bath water)occasionally paintul in these areas?occasionally paintul in these areas?pdq_4dd_6Psychometrics-painDETECT (PDQ) questionnaire for neuropathic pain detection-Is cold or heat (bath water)occasionally paintul in these areas?pain detection-Is cold or heat (bath water)occasionally paintul in thes		
Imaging sensition (such spins and needs), declines, are consider, declines, and ingining in the areas of your painpdd_3Psychometrics painDETECT (PDQ) questionnaire for neuropathic pain detection-Is light buch (clothing, duvel)pdd_4dPsychometrics-painDETECT (PDQ) questionnaire for neuropathic pain detection-Is cold or heat (bath water)pdd_4dd_0Psychometrics-painDETECT (PDQ) questionnaire for neuropathic pain detection-Is cold or heat (bath water)pdd_4dd_1occasionally paintul in these areas?pdd_4dd_2occasionally paintul in these areas?pdd_4dd_3occasionally paintul in these areas?pdd_4dd_3occasionally paintul in these areas?pdd_4dd_4doccasionally paintul in these areas?pdd_4dd_6occasionally paintul in these areas?pdd_4dd_6occasionally paintul in these areas?pdd_4dd_6Psychometrics-painDETECT (PDQ) questionnaire for neuropathic pain detection-Is cold or heat (bath water)occasionally paintul in these areas?Psychometrics-painDETECT (PDQ) questionnaire for neuropathic pain detection-Is cold or heat (bath water)occasionally paintul in these areas?occasionally paintul in these areas?pdd_4dd_6occasionally paintul in these areas?pdd_4dd_6Psychometrics-painDETECT (PDQ) questionnaire for neuropathic pain detection-Is cold or heat (bath water)occasionally paintul in these areas?psychometrics-painDETECT (PDQ) questionnaire for neuropathic pain detection-Is cold or heat (bath water)occasionally paintul in these areas?psychometrics-painDETECT (PDQ) questionnaire for neuropathic pain detection-Is cold or heat (bath water)occasionally paintul in t	pda 2	Psychometrics-painDETECT (PDQ) questionnaire for neuropathic pain detection-Do you have a tingling or
pdq_3Psychometrics-painDETECT (PDQ) questionnaire for neuropathic pain detection-Is light buch (clothing, duvel) paint lin these areas?pdq_4pdq_4Psychometrics-painDETECT (PDQ) questionnaire for neuropathic pain detection-Is cold or heat (bath water) occasionally paint lin these areas?pdq_4dd_1Psychometrics-painDETECT (PDQ) questionnaire for neuropathic pain detection-Is cold or heat (bath water) occasionally paintul in these areas?pdq_4dd_2Psychometrics-painDETECT (PDQ) questionnaire for neuropathic pain detection-Is cold or heat (bath water) occasionally paintul in these areas?pdq_4dd_3occasionally paintul in these areas?pdq_4dd_4occasionally paintul in these areas?pdq_4dd_6occasionally paintul in these areas?pdq_4dd_6occasionally paintul in these areas?pdq_4dd_6occasionally paintul in these areas?pdq_4dd_6occasionally paintul in these areas?pdq_4dd_6psychometrics-painDETECT (PDQ) questionnaire for neuropathic pain detection-Is cold or heat (bath water) occasionally paintul in these areas?pdq_4dd_6occasionally paintul in these areas?pdq_6daPsychometrics-painDETECT (PDQ) questionnaire for neuropathic pain detection-Is cold or heat (bath water) occasionally paintul in these areas?pdq_6daPsychometrics-painDETECT (PDQ) questionnaire for neuropathic pain detect	puq_z	tingling sensation (such as pins and needles, electrical tingling) in the areas of your pain
pdd_3paintul in these areas?pdd_4Psychometrics-painDETECT (PDQ) questionnaire for neuropathic pain detection-Have flash-like, electrifying pain attacks in the areas of your painpdd_4dd0Occasionally paintul in these areas?pdd_4dd1Psychometrics-painDETECT (PDQ) questionnaire for neuropathic pain detection-Is cold or heat (bath water) occasionally paintul in these areas?pdd_4dd2Psychometrics-painDETECT (PDQ) questionnaire for neuropathic pain detection-Is cold or heat (bath water) occasionally paintul in these areas?pdd_4dd3Psychometrics-painDETECT (PDQ) questionnaire for neuropathic pain detection-Is cold or heat (bath water) occasionally paintul in these areas?pdd_4dd3Psychometrics-painDETECT (PDQ) questionnaire for neuropathic pain detection-Is cold or heat (bath water) occasionally paintul in these areas?pdd_4dd4Psychometrics-painDETECT (PDQ) questionnaire for neuropathic pain detection-Is cold or heat (bath water) occasionally paintul in these areas?pdd_4dd5Occasionally paintul in these areas?pdd_4dd6Occasionally paintul in these areas?pdd_4dd6Occasionally paintul in these areas?pdd_4dd6Occasionally paintul in these areas?pdd_6aPsychometrics-painDETECT (PDQ) questionnaire for neuropathic pain detection-Is cold or heat (bath water) occasionally paintul in these areas?pdd_6bPsychometrics-painDETECT (PDQ) questionnaire for neuropathic pain detection-Is cold or heat (bath water) occasionally paintul in these areas?pdd_6bPsychometrics-painDETECT (PDQ) questionnaire for neuropathic pain detection-Is cold or heat (bath water) occasionally paintul in these areas? <th></th> <td></td>		
pdq_4Psychometrics-painDETECT (PDQ) questionnaire for neuropathic pain detection-Have flash-like, electrifying pain attacks in the areas of your painpdq_4dd_0Psychometrics-painDETECT (PDQ) questionnaire for neuropathic pain detection-Is cold or heat (bath water) occasionally paintul in these areas?pdq_4dd_1Psychometrics-painDETECT (PDQ) questionnaire for neuropathic pain detection-Is cold or heat (bath water) occasionally paintul in these areas?pdq_4dd_2Psychometrics-painDETECT (PDQ) questionnaire for neuropathic pain detection-Is cold or heat (bath water) occasionally paintul in these areas?pdq_4dd_3Cocasionally paintul in these areas?pdq_4dd_4Occasionally paintul in these areas?pdq_4dd_4Occasionally paintul in these areas?pdq_4dd_6Occasionally paintul in these areas?pdq_6dPsychometrics-painDETECT (PDQ) questionnaire for neuropathic pain detection-Is cold or heat (bath water) occasionally paintul in these areas?pdq_6dPsychometrics-painDETECT (PDQ) questionnaire for neuropathic pain detection-Is cold or heat (bath water) occasionally paintul in these areas?pdq_6a	pdq_3	
pud_4pain attacks in the areas of your painpdq_4dd_0occasionally painful in these areas?pdq_4dd_1Psychometrics-painDETECT (PDQ) questionnaire for neuropathic pain detection-is cold or heat (bath water)pdq_4dd_2Psychometrics-painDETECT (PDQ) questionnaire for neuropathic pain detection-is cold or heat (bath water)pdq_4dd_3Psychometrics-painDETECT (PDQ) questionnaire for neuropathic pain detection-is cold or heat (bath water)pdq_4dd_3Psychometrics-painDETECT (PDQ) questionnaire for neuropathic pain detection-is cold or heat (bath water)pdq_4dd_4Psychometrics-painDETECT (PDQ) questionnaire for neuropathic pain detection-is cold or heat (bath water)pdq_4dd_4occasionally painful in these areas?pdq_4dd_4occasionally painful in these areas?pdq_4dd_6occasionally painful in these areas?pdq_4dd_6occasionally painful in these areas?pdq_4dd_6occasionally painful in these areas?pdq_4dd_6psychometrics-painDETECT (PDQ) questionnaire for neuropathic pain detection-is cold or heat (bath water)occasionally painful in these areas?occasionally painful in these areas?pdq_4dd_6occasionally painful in these areas?pdq_4dd_6occasionally painful in these areas?pdq_4dd_6occasionally painful in these areas?pdq_6dPsychometrics-painDETECT (PDQ) questionnaire for neuropathic pain detection-ls cold or heat (bath water)occasionally painful in these areas?occasionally painful in these areas?pdq_6dPsychometrics-painDETECT (PDQ) questionnaire for neuropathic pain detection-ls cold or heat (bath water)		
pain attacks in the abs 0 your painpdq_4dd_0Psychometrics-painDETECT (PDQ) questionnaire for neuropathic pain detection-Is cold or heat (bath water)pdq_4dd_1Psychometrics-painDETECT (PDQ) questionnaire for neuropathic pain detection-Is cold or heat (bath water)pdq_4dd_2Occasionally painful in these areas?pdq_4dd_3Psychometrics-painDETECT (PDQ) questionnaire for neuropathic pain detection-Is cold or heat (bath water)pdq_4dd_3Psychometrics-painDETECT (PDQ) questionnaire for neuropathic pain detection-Is cold or heat (bath water)pdq_4dd_4Psychometrics-painDETECT (PDQ) questionnaire for neuropathic pain detection-Is cold or heat (bath water)pdq_4dd_4Psychometrics-painDETECT (PDQ) questionnaire for neuropathic pain detection-Is cold or heat (bath water)pdq_4dd_4Psychometrics-painDETECT (PDQ) questionnaire for neuropathic pain detection-Is cold or heat (bath water)pdq_4dd_4Psychometrics-painDETECT (PDQ) questionnaire for neuropathic pain detection-Is cold or heat (bath water)occasionally paintul in these areas?Psychometrics-painDETECT (PDQ) questionnaire for neuropathic pain detection-Is cold or heat (bath water)occasionally paintul in these areas?Psychometrics-painDETECT (PDQ) questionnaire for neuropathic pain detection-Is cold or heat (bath water)occasionally paintul in these areas?pdq_4dd_6pdq_4dd_6Psychometrics-painDETECT (PDQ) questionnaire for neuropathic pain detection-Is cold or heat (bath water)occasionally paintul in these areas?pdq_6apdq_6bPsychometrics-painDETECT (PDQ) questionnaire for neuropathic pain detection-Releases light pressure e.g.pdq_6bPsychometrics-pain	pdq 4	
pdq_ddd_ooccasionally painful in these areas?pdq_ddd_1Psychometrics-painDETECT (PDQ) questionnaire for neuropathic pain detection-Is cold or heat (bath water) occasionally painful in these areas?pdq_ddd_2Psychometrics-painDETECT (PDQ) questionnaire for neuropathic pain detection-Is cold or heat (bath water) occasionally painful in these areas?pdq_ddd_3Psychometrics-painDETECT (PDQ) questionnaire for neuropathic pain detection-Is cold or heat (bath water) occasionally painful in these areas?pdq_ddd_4Psychometrics-painDETECT (PDQ) questionnaire for neuropathic pain detection-Is cold or heat (bath water) occasionally painful in these areas?pdq_ddd_4Psychometrics-painDETECT (PDQ) questionnaire for neuropathic pain detection-Is cold or heat (bath water) occasionally painful in these areas?pdq_ddd_6Psychometrics-painDETECT (PDQ) questionnaire for neuropathic pain detection-Is cold or heat (bath water) occasionally painful in these areas?pdq_ddd_6Psychometrics-painDETECT (PDQ) questionnaire for neuropathic pain detection-Is cold or heat (bath water) occasionally painful in these areas?pdq_ddd_6Psychometrics-painDETECT (PDQ) questionnaire for neuropathic pain detection-Is cold or heat (bath water) occasionally painful in these areas?pdq_6aPsychometrics-painDETECT (PDQ) questionnaire for neuropathic pain detection-Is cold or heat (bath water) occasionally painful in these areas?pdq_6aPsychometrics-painDETECT (PDQ) questionnaire for neuropathic pain detection-Releases light pressure e.g. feel pain with your fingers in this area?pdq_6bFeel pain with your fingers in this area?pdq_6cPsychometrics-painDETECT (PDQ) questionnaire for neuropathic	From Law 2	
pdq_ddd_ooccasionally painful in these areas?pdq_ddd_1Psychometrics-painDETECT (PDQ) questionnaire for neuropathic pain detection-Is cold or heat (bath water) occasionally painful in these areas?pdq_ddd_2Psychometrics-painDETECT (PDQ) questionnaire for neuropathic pain detection-Is cold or heat (bath water) occasionally painful in these areas?pdq_ddd_3Psychometrics-painDETECT (PDQ) questionnaire for neuropathic pain detection-Is cold or heat (bath water) occasionally painful in these areas?pdq_ddd_4Psychometrics-painDETECT (PDQ) questionnaire for neuropathic pain detection-Is cold or heat (bath water) occasionally painful in these areas?pdq_ddd_4Psychometrics-painDETECT (PDQ) questionnaire for neuropathic pain detection-Is cold or heat (bath water) occasionally painful in these areas?pdq_ddd_6Psychometrics-painDETECT (PDQ) questionnaire for neuropathic pain detection-Is cold or heat (bath water) occasionally painful in these areas?pdq_ddd_6Psychometrics-painDETECT (PDQ) questionnaire for neuropathic pain detection-Is cold or heat (bath water) occasionally painful in these areas?pdq_ddd_6Psychometrics-painDETECT (PDQ) questionnaire for neuropathic pain detection-Is cold or heat (bath water) occasionally painful in these areas?pdq_6aPsychometrics-painDETECT (PDQ) questionnaire for neuropathic pain detection-Is cold or heat (bath water) occasionally painful in these areas?pdq_6aPsychometrics-painDETECT (PDQ) questionnaire for neuropathic pain detection-Releases light pressure e.g. feel pain with your fingers in this area?pdq_6bFeel pain with your fingers in this area?pdq_6cPsychometrics-painDETECT (PDQ) questionnaire for neuropathic	nda Add 0	
pdq_4dd1Psychometrics-painDETECT (PDQ) questionnaire for neuropathic pain detection-Is cold or heat (bath water) occasionally painful in these areas?pdq_4dd2Psychometrics-painDETECT (PDQ) questionnaire for neuropathic pain detection-Is cold or heat (bath water) occasionally painful in these areas?pdq_4dd3Psychometrics-painDETECT (PDQ) questionnaire for neuropathic pain detection-Is cold or heat (bath water) occasionally painful in these areas?pdq_4dd4Psychometrics-painDETECT (PDQ) questionnaire for neuropathic pain detection-Is cold or heat (bath water) occasionally painful in these areas?pdq_4dd5Psychometrics-painDETECT (PDQ) questionnaire for neuropathic pain detection-Is cold or heat (bath water) occasionally painful in these areas?pdq_4dd6Psychometrics-painDETECT (PDQ) questionnaire for neuropathic pain detection-Is cold or heat (bath water) occasionally painful in these areas?pdq_4dd6Psychometrics-painDETECT (PDQ) questionnaire for neuropathic pain detection-Is cold or heat (bath water) occasionally painful in these areas?pdq_4dd6cccasionally painful in these areas?pdq_6aPsychometrics-painDETECT (PDQ) questionnaire for neuropathic pain detection-Is cold or heat (bath water) occasionally painful in these areas?pdq_6aPsychometrics-painDETECT (PDQ) questionnaire for neuropathic pain detection-Releases light pressure e.g. tel pain with your fingers in this area?pdq_6bPsychometrics-painDETECT (PDQ) questionnaire for neuropathic pain detection-Releases light pressure e.g. tel pain with your fingers in this area?pdq_6cPsychometrics-painDETECT (PDQ) questionnaire for neuropathic pain detection-Releases light pressure e.g. tel pain with you	puq_4uuu	
pdd_4duioccasionally painful in these areas?pdq_4dd2Psychometrics-painDETECT (PDQ) questionnaire for neuropathic pain detection-Is cold or heat (bath water) occasionally painful in these areas?pdq_4dd3Psychometrics-painDETECT (PDQ) questionnaire for neuropathic pain detection-Is cold or heat (bath water) occasionally painful in these areas?pdq_4dd4Psychometrics-painDETECT (PDQ) questionnaire for neuropathic pain detection-Is cold or heat (bath water) occasionally painful in these areas?pdq_4dd5Psychometrics-painDETECT (PDQ) questionnaire for neuropathic pain detection-Is cold or heat (bath water) occasionally painful in these areas?pdq_4dd6Psychometrics-painDETECT (PDQ) questionnaire for neuropathic pain detection-Is cold or heat (bath water) occasionally painful in these areas?pdq_4dd6Psychometrics-painDETECT (PDQ) questionnaire for neuropathic pain detection-Is cold or heat (bath water) occasionally painful in these areas?pdq_5aPsychometrics-painDETECT (PDQ) questionnaire for neuropathic pain detection-Do you suffer from numbness in the areas you mentioned?pdq_6bPsychometrics-painDETECT (PDQ) questionnaire for neuropathic pain detection-Releases light pressure e.g. feel pain with your fingers in this area?pdq_6cPsychometrics-painDETECT (PDQ) questionnaire for neuropathic pain detection-Releases light pressure e.g. feel pain with your fingers in this area?pdq_6dPsychometrics-painDETECT (PDQ) questionnaire for neuropathic pain detection-Releases light pressure e.g. feel pain with your fingers in this area?pdq_6dPsychometrics-painDETECT (PDQ) questionnaire for neuropathic pain detection-Releases light pressure e.g. feel pain with your fin		
pdq_4dd2Psychometrics-painDETECT (PDQ) questionnaire for neuropathic pain detection-Is cold or heat (bath water) occasionally painful in these areas?pdq_4dd3Psychometrics-painDETECT (PDQ) questionnaire for neuropathic pain detection-Is cold or heat (bath water) occasionally painful in these areas?pdq_4dd4Psychometrics-painDETECT (PDQ) questionnaire for neuropathic pain detection-Is cold or heat (bath water) occasionally painful in these areas?pdq_4dd5Psychometrics-painDETECT (PDQ) questionnaire for neuropathic pain detection-Is cold or heat (bath water) occasionally painful in these areas?pdq_4dd6Psychometrics-painDETECT (PDQ) questionnaire for neuropathic pain detection-Is cold or heat (bath water) occasionally painful in these areas?pdq_4dd6Psychometrics-painDETECT (PDQ) questionnaire for neuropathic pain detection-Is cold or heat (bath water) occasionally painful in these areas?pdq_4dd6Psychometrics-painDETECT (PDQ) questionnaire for neuropathic pain detection-Is cold or heat (bath water) occasionally painful in these areas?pdq_4dd6Psychometrics-painDETECT (PDQ) questionnaire for neuropathic pain detection-Is cold or heat (bath water) occasionally painful in these areas?pdq_6aPsychometrics-painDETECT (PDQ) questionnaire for neuropathic pain detection-Nete(bath water) occasionally painful in these areas?pdq_6bPsychometrics-painDETECT (PDQ) questionnaire for neuropathic pain detection-Releases light pressure e.g. feel pain with your fingers in this area?pdq_6bPsychometrics-painDETECT (PDQ) questionnaire for neuropathic pain detection-Releases light pressure e.g. feel pain with your fingers in this area?pdq_6cPsychometrics-painDETECT (P	paq_4aa1	
pdq_4dd2occasionally painful in these areas?pdq_4dd3pdq_4dd4pdq_4dd4Psychometrics-painDETECT (PDQ) questionnaire for neuropathic pain detection-Is cold or heat (bath water) occasionally painful in these areas?pdq_4dd5Psychometrics-painDETECT (PDQ) questionnaire for neuropathic pain detection-Is cold or heat (bath water) occasionally painful in these areas?pdq_4dd5Psychometrics-painDETECT (PDQ) questionnaire for neuropathic pain detection-Is cold or heat (bath water) occasionally painful in these areas?pdq_4dd6Psychometrics-painDETECT (PDQ) questionnaire for neuropathic pain detection-Is cold or heat (bath water) occasionally painful in these areas?pdq_4dd6Psychometrics-painDETECT (PDQ) questionnaire for neuropathic pain detection-Is cold or heat (bath water) occasionally painful in these areas?pdq_5aPsychometrics-painDETECT (PDQ) questionnaire for neuropathic pain detection-Do you suffer from numbness in the areas you mentioned?pdq_6bPsychometrics-painDETECT (PDQ) questionnaire for neuropathic pain detection-Releases light pressure e.g. feel pain with your fingers in this area?pdq_6cPsychometrics-painDETECT (PDQ) questionnaire for neuropathic pain detection-Releases light pressure e.g. feel pain with your fingers in this area?pdq_6cPsychometrics-painDETECT (PDQ) questionnaire for neuropathic pain detection-Releases light pressure e.g. feel pain with your fingers in this area?pdq_6ePsychometrics-painDETECT (PDQ) questionnaire for neuropathic pain detection-Releases light pressure e.g. feel pain with your fingers in this area?pdq_6ePsychometrics-painDETECT (PDQ) questionnaire for neuropathic pain detection-Releases		
occasionally painful in these areas?pdq_4dd3pdq_4dd4pdq_4dd4pdq_4dd5pdq_4dd5pdq_4dd6pdq_4dd6pdq_4dd_6pdq_6apdq_6apdq_6apdq_6apdq_6apdq_6apdq_6apdq_6apdq_6apdq_6apdq_6apdq_6apdq_6apdq_6bpdq_6cpdq_6cpdq_6apdq_6apdq_6apdq_6apdq_6bpdq_6bpdq_6cpdq_6cpdq_6apdq_6apdq_6bpdq_6bpdq_6cp	pda 4dd 2	
pdd_4dd3occasionally painful in these areas?pdd_4dd4Psychometrics-painDETECT (PDQ) questionnaire for neuropathic pain detection-is cold or heat (bath water)pdd_4dd5Psychometrics-painDETECT (PDQ) questionnaire for neuropathic pain detection-is cold or heat (bath water)pdd_4dd6Psychometrics-painDETECT (PDQ) questionnaire for neuropathic pain detection-is cold or heat (bath water)occasionally painful in these areas?Psychometrics-painDETECT (PDQ) questionnaire for neuropathic pain detection-is cold or heat (bath water)occasionally painful in these areas?Psychometrics-painDETECT (PDQ) questionnaire for neuropathic pain detection-is cold or heat (bath water)occasionally painful in these areas?Psychometrics-painDETECT (PDQ) questionnaire for neuropathic pain detection-is cold or heat (bath water)occasionally painful in these areas?Psychometrics-painDETECT (PDQ) questionnaire for neuropathic pain detection-Releases light pressure e.g.pdd_6aPsychometrics-painDETECT (PDQ) questionnaire for neuropathic pain detection-Releases light pressure e.g.pdd_6bfeel pain with your fingers in this area?pdd_6cPsychometrics-painDETECT (PDQ) questionnaire for neuropathic pain detection-Releases light pressure e.g.pdd_6drele pain with your fingers in this area?pdd_6dPsychometrics-painDETECT (PDQ) questionnaire for neuropathic pain detection-Releases light pressure e.g.feel pain with your fingers in this area?Psychometrics-painDETECT (PDQ) questionnaire for neuropathic pain detection-Releases light pressure e.g.feel pain with your fingers in this area?Psychometrics-painDETECT (PDQ) questionnaire for neuropathic pain detection-Releases		
pdd_4dd3occasionally painful in these areas?pdd_4dd4Psychometrics-painDETECT (PDQ) questionnaire for neuropathic pain detection-is cold or heat (bath water)pdd_4dd5Psychometrics-painDETECT (PDQ) questionnaire for neuropathic pain detection-is cold or heat (bath water)pdd_4dd6Psychometrics-painDETECT (PDQ) questionnaire for neuropathic pain detection-is cold or heat (bath water)occasionally painful in these areas?Psychometrics-painDETECT (PDQ) questionnaire for neuropathic pain detection-is cold or heat (bath water)occasionally painful in these areas?Psychometrics-painDETECT (PDQ) questionnaire for neuropathic pain detection-is cold or heat (bath water)occasionally painful in these areas?Psychometrics-painDETECT (PDQ) questionnaire for neuropathic pain detection-is cold or heat (bath water)occasionally painful in these areas?Psychometrics-painDETECT (PDQ) questionnaire for neuropathic pain detection-Releases light pressure e.g.pdd_6aPsychometrics-painDETECT (PDQ) questionnaire for neuropathic pain detection-Releases light pressure e.g.pdd_6bfeel pain with your fingers in this area?pdd_6cPsychometrics-painDETECT (PDQ) questionnaire for neuropathic pain detection-Releases light pressure e.g.pdd_6drele pain with your fingers in this area?pdd_6dPsychometrics-painDETECT (PDQ) questionnaire for neuropathic pain detection-Releases light pressure e.g.feel pain with your fingers in this area?Psychometrics-painDETECT (PDQ) questionnaire for neuropathic pain detection-Releases light pressure e.g.feel pain with your fingers in this area?Psychometrics-painDETECT (PDQ) questionnaire for neuropathic pain detection-Releases	nda idd 0	Psychometrics-painDETECT (PDQ) questionnaire for neuropathic pain detection-Is cold or heat (bath water)
pdq_4dd4Psychometrics-painDETECT (PDQ) questionnaire for neuropathic pain detection-Is cold or heat (bath water) occasionally painful in these areas?pdq_4dd5Psychometrics-painDETECT (PDQ) questionnaire for neuropathic pain detection-Is cold or heat (bath water) occasionally painful in these areas?pdq_4dd6Psychometrics-painDETECT (PDQ) questionnaire for neuropathic pain detection-Is cold or heat (bath water) occasionally painful in these areas?pdq_4dd6Psychometrics-painDETECT (PDQ) questionnaire for neuropathic pain detection-Do you suffer from numbness in the areas you mentioned?pdq_6aPsychometrics-painDETECT (PDQ) questionnaire for neuropathic pain detection-Releases light pressure e.g. feel pain with your fingers in this area?pdq_6bPsychometrics-painDETECT (PDQ) questionnaire for neuropathic pain detection-Releases light pressure e.g. feel pain with your fingers in this area?pdq_6dPsychometrics-painDETECT (PDQ) questionnaire for neuropathic pain detection-Releases light pressure e.g. feel pain with your fingers in this area?pdq_6dPsychometrics-painDETECT (PDQ) questionnaire for neuropathic pain detection-Releases light pressure e.g. feel pain with your fingers in this area?pdq_6dPsychometrics-painDETECT (PDQ) questionnaire for neuropathic pain detection-Releases light pressure e.g. feel pain with your fingers in this area?pdq_6dPsychometrics-painDETECT (PDQ) questionnaire for neuropathic pain detection-Releases light pressure e.g. feel pain with your fingers in this area?pdq_6dPsychometrics-painDETECT (PDQ) questionnaire for neuropathic pain detection-Releases light pressure e.g. feel pain with your fingers in this area?pdq_6dPsychometrics-pa	puq_4uus	occasionally painful in these areas?
pdd_4dd4occasionally painful in these areas?pdd_4dd5Psychometrics-painDETECT (PDQ) questionnaire for neuropathic pain detection-Is cold or heat (bath water) occasionally painful in these areas?pdd_4dd6Psychometrics-painDETECT (PDQ) questionnaire for neuropathic pain detection-Is cold or heat (bath water) occasionally painful in these areas?pdd_5aPsychometrics-painDETECT (PDQ) questionnaire for neuropathic pain detection-Do you suffer from numbness in the areas you mentioned?pdd_6aPsychometrics-painDETECT (PDQ) questionnaire for neuropathic pain detection-Releases light pressure e.g. feel pain with your fingers in this area?pdd_6bPsychometrics-painDETECT (PDQ) questionnaire for neuropathic pain detection-Releases light pressure e.g. feel pain with your fingers in this area?pdd_6dPsychometrics-painDETECT (PDQ) questionnaire for neuropathic pain detection-Releases light pressure e.g. feel pain with your fingers in this area?pdd_6dPsychometrics-painDETECT (PDQ) questionnaire for neuropathic pain detection-Releases light pressure e.g. feel pain with your fingers in this area?pdd_6dPsychometrics-painDETECT (PDQ) questionnaire for neuropathic pain detection-Releases light pressure e.g. feel pain with your fingers in this area?pdd_6dPsychometrics-painDETECT (PDQ) questionnaire for neuropathic pain detection-Releases light pressure e.g. feel pain with your fingers in this area?pdd_6dPsychometrics-painDETECT (PDQ) questionnaire for neuropathic pain detection-Releases light pressure e.g. feel pain with your fingers in this area?pdd_6dPsychometrics-painDETECT (PDQ) questionnaire for neuropathic pain detection-Releases light pressure e.g. feel pain with your		
bitDoccasionally painton in unexe areas?pdq_4dd5Psychometrics-painDETECT (PDQ) questionnaire for neuropathic pain detection-Is cold or heat (bath water) occasionally paintul in these areas?pdq_4dd6Psychometrics-painDETECT (PDQ) questionnaire for neuropathic pain detection-Is cold or heat (bath water) occasionally paintul in these areas?pdq_5aPsychometrics-painDETECT (PDQ) questionnaire for neuropathic pain detection-Do you suffer from numbness in the areas you mentioned?pdq_6aPsychometrics-painDETECT (PDQ) questionnaire for neuropathic pain detection-Releases light pressure e.g. feel pain with your fingers in this area?pdq_6bPsychometrics-painDETECT (PDQ) questionnaire for neuropathic pain detection-Releases light pressure e.g. feel pain with your fingers in this area?pdq_6cPsychometrics-painDETECT (PDQ) questionnaire for neuropathic pain detection-Releases light pressure e.g. feel pain with your fingers in this area?pdq_6dPsychometrics-painDETECT (PDQ) questionnaire for neuropathic pain detection-Releases light pressure e.g. feel pain with your fingers in this area?pdq_6dPsychometrics-painDETECT (PDQ) questionnaire for neuropathic pain detection-Releases light pressure e.g. feel pain with your fingers in this area?pdq_6dPsychometrics-painDETECT (PDQ) questionnaire for neuropathic pain detection-Releases light pressure e.g. feel pain with your fingers in this area?pdq_6dPsychometrics-painDETECT (PDQ) questionnaire for neuropathic pain detection-Releases light pressure e.g. feel pain with your fingers in this area?pdq_6dPsychometrics-painDETECT (PDQ) questionnaire for neuropathic pain detection-Releases light pressure e.g. feel pain with your finger	pdq_4dd4	
pdd_adu		
pdd_adu	nda Add 5	
pdq_4dd6Psychometrics-painDETECT (PDQ) questionnaire for neuropathic pain detection-Is cold or heat (bath water) occasionally painful in these areas?pdq_5aPsychometrics-painDETECT (PDQ) questionnaire for neuropathic pain detection-Do you suffer from numbness in the areas you mentioned?pdq_6aPsychometrics-painDETECT (PDQ) questionnaire for neuropathic pain detection-Releases light pressure e.g. feel pain with your fingers in this area?pdq_6bPsychometrics-painDETECT (PDQ) questionnaire for neuropathic pain detection-Releases light pressure e.g. feel pain with your fingers in this area?pdq_6cPsychometrics-painDETECT (PDQ) questionnaire for neuropathic pain detection-Releases light pressure e.g. feel pain with your fingers in this area?pdq_6dPsychometrics-painDETECT (PDQ) questionnaire for neuropathic pain detection-Releases light pressure e.g. feel pain with your fingers in this area?pdq_6dPsychometrics-painDETECT (PDQ) questionnaire for neuropathic pain detection-Releases light pressure e.g. feel pain with your fingers in this area?pdq_6dPsychometrics-painDETECT (PDQ) questionnaire for neuropathic pain detection-Releases light pressure e.g. feel pain with your fingers in this area?pdq_6dPsychometrics-painDETECT (PDQ) questionnaire for neuropathic pain detection-Releases light pressure e.g. feel pain with your fingers in this area?pdq_6dPsychometrics-painDETECT (PDQ) questionnaire for neuropathic pain detection-Releases light pressure e.g. feel pain with your fingers in this area?pdq_6fPsychometrics-painDETECT (PDQ) questionnaire for neuropathic pain detection-Releases light pressure e.g. feel pain with your fingers in this area?pdq_6fPsychometrics-pai	puq_4uuo	
pdq_4du6occasionally painful in these areas?pdq_5aPsychometrics-painDETECT (PDQ) questionnaire for neuropathic pain detection-Do you suffer from numbness in the areas you mentioned?pdq_6aPsychometrics-painDETECT (PDQ) questionnaire for neuropathic pain detection-Releases light pressure e.g. feel pain with your fingers in this area?pdq_6bPsychometrics-painDETECT (PDQ) questionnaire for neuropathic pain detection-Releases light pressure e.g. feel pain with your fingers in this area?pdq_6cPsychometrics-painDETECT (PDQ) questionnaire for neuropathic pain detection-Releases light pressure e.g. feel pain with your fingers in this area?pdq_6dPsychometrics-painDETECT (PDQ) questionnaire for neuropathic pain detection-Releases light pressure e.g. feel pain with your fingers in this area?pdq_6dPsychometrics-painDETECT (PDQ) questionnaire for neuropathic pain detection-Releases light pressure e.g. feel pain with your fingers in this area?pdq_6ePsychometrics-painDETECT (PDQ) questionnaire for neuropathic pain detection-Releases light pressure e.g. feel pain with your fingers in this area?pdq_6ePsychometrics-painDETECT (PDQ) questionnaire for neuropathic pain detection-Releases light pressure e.g. feel pain with your fingers in this area?pdq_6fPsychometrics-painDETECT (PDQ) questionnaire for neuropathic pain detection-Releases light pressure e.g. feel pain with your fingers in this area?pdq_6fPsychometrics-painDETECT (PDQ) questionnaire for neuropathic pain detection-Releases light pressure e.g. feel pain with your fingers in this area?pdq_6fPsychometrics-painDETECT (PDQ) questionnaire for neuropathic pain detection-Releases light pressure e.g. feel pain with you		
boccasionally pantion in dese areasypdq_5aPsychometrics-painDETECT (PDQ) questionnaire for neuropathic pain detection-Do you suffer from numbness in the areas you mentioned?pdq_6aPsychometrics-painDETECT (PDQ) questionnaire for neuropathic pain detection-Releases light pressure e.g. feel pain with your fingers in this area?pdq_6bPsychometrics-painDETECT (PDQ) questionnaire for neuropathic pain detection-Releases light pressure e.g. feel pain with your fingers in this area?pdq_6cPsychometrics-painDETECT (PDQ) questionnaire for neuropathic pain detection-Releases light pressure e.g. feel pain with your fingers in this area?pdq_6dPsychometrics-painDETECT (PDQ) questionnaire for neuropathic pain detection-Releases light pressure e.g. feel pain with your fingers in this area?pdq_6dPsychometrics-painDETECT (PDQ) questionnaire for neuropathic pain detection-Releases light pressure e.g. feel pain with your fingers in this area?pdq_6dPsychometrics-painDETECT (PDQ) questionnaire for neuropathic pain detection-Releases light pressure e.g. feel pain with your fingers in this area?pdq_6aPsychometrics-painDETECT (PDQ) questionnaire for neuropathic pain detection-Releases light pressure e.g. feel pain with your fingers in this area?pdq_6aPsychometrics-painDETECT (PDQ) questionnaire for neuropathic pain detection-Releases light pressure e.g. feel pain with your fingers in this area?pdq_6aPsychometrics-painDETECT (PDQ) questionnaire for neuropathic pain detection-Releases light pressure e.g. feel pain with your fingers in this area?pdq_6bPsychometrics-painDETECT (PDQ) questionnaire for neuropathic pain detection-Releases light pressure e.g. feel pain with your fingers in this a	pdq_4dd6	
pdq_balin the areas you mentioned?pdq_6aPsychometrics-painDETECT (PDQ) questionnaire for neuropathic pain detection-Releases light pressure e.g. feel pain with your fingers in this area?pdq_6bPsychometrics-painDETECT (PDQ) questionnaire for neuropathic pain detection-Releases light pressure e.g. feel pain with your fingers in this area?pdq_6cPsychometrics-painDETECT (PDQ) questionnaire for neuropathic pain detection-Releases light pressure e.g. feel pain with your fingers in this area?pdq_6dPsychometrics-painDETECT (PDQ) questionnaire for neuropathic pain detection-Releases light pressure e.g. feel pain with your fingers in this area?pdq_6dPsychometrics-painDETECT (PDQ) questionnaire for neuropathic pain detection-Releases light pressure e.g. feel pain with your fingers in this area?pdq_6dPsychometrics-painDETECT (PDQ) questionnaire for neuropathic pain detection-Releases light pressure e.g. feel pain with your fingers in this area?pdq_6ePsychometrics-painDETECT (PDQ) questionnaire for neuropathic pain detection-Releases light pressure e.g. feel pain with your fingers in this area?pdq_6fPsychometrics-painDETECT (PDQ) questionnaire for neuropathic pain detection-Releases light pressure e.g. feel pain with your fingers in this area?pdq_6fPsychometrics-painDETECT (PDQ) questionnaire for neuropathic pain detection-Releases light pressure e.g. feel pain with your fingers in this area?		
pdq_6a       Psychometrics-painDETECT (PDQ) questionnaire for neuropathic pain detection-Releases light pressure e.g.         pdq_6b       Psychometrics-painDETECT (PDQ) questionnaire for neuropathic pain detection-Releases light pressure e.g.         pdq_6c       Psychometrics-painDETECT (PDQ) questionnaire for neuropathic pain detection-Releases light pressure e.g.         pdq_6c       Psychometrics-painDETECT (PDQ) questionnaire for neuropathic pain detection-Releases light pressure e.g.         pdq_6c       Psychometrics-painDETECT (PDQ) questionnaire for neuropathic pain detection-Releases light pressure e.g.         pdq_6d       Psychometrics-painDETECT (PDQ) questionnaire for neuropathic pain detection-Releases light pressure e.g.         pdq_6d       Psychometrics-painDETECT (PDQ) questionnaire for neuropathic pain detection-Releases light pressure e.g.         pdq_6e       Psychometrics-painDETECT (PDQ) questionnaire for neuropathic pain detection-Releases light pressure e.g.         pdq_6e       Psychometrics-painDETECT (PDQ) questionnaire for neuropathic pain detection-Releases light pressure e.g.         pdq_6e       Psychometrics-painDETECT (PDQ) questionnaire for neuropathic pain detection-Releases light pressure e.g.         pdq_6e       Psychometrics-painDETECT (PDQ) questionnaire for neuropathic pain detection-Releases light pressure e.g.         pdq_6f       Psychometrics-painDETECT (PDQ) questionnaire for neuropathic pain detection-Releases light pressure e.g.	pdg 5a	
pdd_oa       feel pain with your fingers in this area?         pdd_6b       Psychometrics-painDETECT (PDQ) questionnaire for neuropathic pain detection-Releases light pressure e.g.         pdd_6c       Psychometrics-painDETECT (PDQ) questionnaire for neuropathic pain detection-Releases light pressure e.g.         pdd_6c       Psychometrics-painDETECT (PDQ) questionnaire for neuropathic pain detection-Releases light pressure e.g.         pdd_6d       Psychometrics-painDETECT (PDQ) questionnaire for neuropathic pain detection-Releases light pressure e.g.         pdd_6d       Psychometrics-painDETECT (PDQ) questionnaire for neuropathic pain detection-Releases light pressure e.g.         pdd_6e       Psychometrics-painDETECT (PDQ) questionnaire for neuropathic pain detection-Releases light pressure e.g.         pdd_6e       Psychometrics-painDETECT (PDQ) questionnaire for neuropathic pain detection-Releases light pressure e.g.         pdd_6e       Psychometrics-painDETECT (PDQ) questionnaire for neuropathic pain detection-Releases light pressure e.g.         pdd_6f       Psychometrics-painDETECT (PDQ) questionnaire for neuropathic pain detection-Releases light pressure e.g.         pdd_6f       Psychometrics-painDETECT (PDQ) questionnaire for neuropathic pain detection-Releases light pressure e.g.	Pad_an	
pdd_oa       feel pain with your fingers in this area?         pdd_6b       Psychometrics-painDETECT (PDQ) questionnaire for neuropathic pain detection-Releases light pressure e.g.         pdd_6c       Psychometrics-painDETECT (PDQ) questionnaire for neuropathic pain detection-Releases light pressure e.g.         pdd_6c       Psychometrics-painDETECT (PDQ) questionnaire for neuropathic pain detection-Releases light pressure e.g.         pdd_6d       Psychometrics-painDETECT (PDQ) questionnaire for neuropathic pain detection-Releases light pressure e.g.         pdd_6d       Psychometrics-painDETECT (PDQ) questionnaire for neuropathic pain detection-Releases light pressure e.g.         pdd_6e       Psychometrics-painDETECT (PDQ) questionnaire for neuropathic pain detection-Releases light pressure e.g.         pdd_6e       Psychometrics-painDETECT (PDQ) questionnaire for neuropathic pain detection-Releases light pressure e.g.         pdd_6e       Psychometrics-painDETECT (PDQ) questionnaire for neuropathic pain detection-Releases light pressure e.g.         pdd_6f       Psychometrics-painDETECT (PDQ) questionnaire for neuropathic pain detection-Releases light pressure e.g.         pdd_6f       Psychometrics-painDETECT (PDQ) questionnaire for neuropathic pain detection-Releases light pressure e.g.	nda Ca	Psychometrics-painDETECT (PDQ) questionnaire for neuropathic pain detection-Releases light pressure e.g.
pdq_6bPsychometrics-painDETECT (PDQ) questionnaire for neuropathic pain detection-Releases light pressure e.g. feel pain with your fingers in this area?pdq_6cPsychometrics-painDETECT (PDQ) questionnaire for neuropathic pain detection-Releases light pressure e.g. feel pain with your fingers in this area?pdq_6dPsychometrics-painDETECT (PDQ) questionnaire for neuropathic pain detection-Releases light pressure e.g. feel pain with your fingers in this area?pdq_6dPsychometrics-painDETECT (PDQ) questionnaire for neuropathic pain detection-Releases light pressure e.g. feel pain with your fingers in this area?pdq_6ePsychometrics-painDETECT (PDQ) questionnaire for neuropathic pain detection-Releases light pressure e.g. feel pain with your fingers in this area?pdq_6fPsychometrics-painDETECT (PDQ) questionnaire for neuropathic pain detection-Releases light pressure e.g. feel pain with your fingers in this area?pdq_6fPsychometrics-painDETECT (PDQ) questionnaire for neuropathic pain detection-Releases light pressure e.g.	рад_ьа	
pdd_ob       feel pain with your fingers in this area?         pdd_6c       Psychometrics-painDETECT (PDQ) questionnaire for neuropathic pain detection-Releases light pressure e.g.         pdd_6d       Psychometrics-painDETECT (PDQ) questionnaire for neuropathic pain detection-Releases light pressure e.g.         pdd_6d       Psychometrics-painDETECT (PDQ) questionnaire for neuropathic pain detection-Releases light pressure e.g.         pdd_6e       Psychometrics-painDETECT (PDQ) questionnaire for neuropathic pain detection-Releases light pressure e.g.         pdd_6e       feel pain with your fingers in this area?         pdd_6f       Psychometrics-painDETECT (PDQ) questionnaire for neuropathic pain detection-Releases light pressure e.g.         pdd_6f       Psychometrics-painDETECT (PDQ) questionnaire for neuropathic pain detection-Releases light pressure e.g.		
pdq_6c       Psychometrics-painDETECT (PDQ) questionnaire for neuropathic pain detection-Releases light pressure e.g.         pdq_6d       Psychometrics-painDETECT (PDQ) questionnaire for neuropathic pain detection-Releases light pressure e.g.         pdq_6d       Psychometrics-painDETECT (PDQ) questionnaire for neuropathic pain detection-Releases light pressure e.g.         pdq_6e       Psychometrics-painDETECT (PDQ) questionnaire for neuropathic pain detection-Releases light pressure e.g.         pdq_6e       Psychometrics-painDETECT (PDQ) questionnaire for neuropathic pain detection-Releases light pressure e.g.         pdq_6f       Psychometrics-painDETECT (PDQ) questionnaire for neuropathic pain detection-Releases light pressure e.g.         pdq_6f       Psychometrics-painDETECT (PDQ) questionnaire for neuropathic pain detection-Releases light pressure e.g.	pdq 6b	
pdq_6c       feel pain with your fingers in this area?         pdq_6d       Psychometrics-painDETECT (PDQ) questionnaire for neuropathic pain detection-Releases light pressure e.g. feel pain with your fingers in this area?         pdq_6e       Psychometrics-painDETECT (PDQ) questionnaire for neuropathic pain detection-Releases light pressure e.g. feel pain with your fingers in this area?         pdq_6f       Psychometrics-painDETECT (PDQ) questionnaire for neuropathic pain detection-Releases light pressure e.g. feel pain with your fingers in this area?		
pdq_6c       feel pain with your fingers in this area?         pdq_6d       Psychometrics-painDETECT (PDQ) questionnaire for neuropathic pain detection-Releases light pressure e.g. feel pain with your fingers in this area?         pdq_6e       Psychometrics-painDETECT (PDQ) questionnaire for neuropathic pain detection-Releases light pressure e.g. feel pain with your fingers in this area?         pdq_6f       Psychometrics-painDETECT (PDQ) questionnaire for neuropathic pain detection-Releases light pressure e.g. feel pain with your fingers in this area?	nda Go	Psychometrics-painDETECT (PDQ) questionnaire for neuropathic pain detection-Releases light pressure e.g.
pdq_6d       Psychometrics-painDETECT (PDQ) questionnaire for neuropathic pain detection-Releases light pressure e.g.         pdq_6e       Psychometrics-painDETECT (PDQ) questionnaire for neuropathic pain detection-Releases light pressure e.g.         pdq_6e       Psychometrics-painDETECT (PDQ) questionnaire for neuropathic pain detection-Releases light pressure e.g.         pdq_6e       feel pain with your fingers in this area?         pdq_6f       Psychometrics-painDETECT (PDQ) questionnaire for neuropathic pain detection-Releases light pressure e.g.	pad_ec	
pdd_od       feel pain with your fingers in this area?         pdd_of       Psychometrics-painDETECT (PDQ) questionnaire for neuropathic pain detection-Releases light pressure e.g.         pdd_of       Feel pain with your fingers in this area?         pdd_of       Psychometrics-painDETECT (PDQ) questionnaire for neuropathic pain detection-Releases light pressure e.g.		
pdq_6e Psychometrics-painDETECT (PDQ) questionnaire for neuropathic pain detection-Releases light pressure e.g. pdq_6f Psychometrics-painDETECT (PDQ) questionnaire for neuropathic pain detection-Releases light pressure e.g.	pdq_6d	
feel pain with your fingers in this area? pdg_6fPsychometrics-painDETECT (PDQ) questionnaire for neuropathic pain detection-Releases light pressure e.g.		
feel pain with your fingers in this area? pdg_6fPsychometrics-painDETECT (PDQ) questionnaire for neuropathic pain detection-Releases light pressure e.g.	nda 6e	Psychometrics-painDETECT (PDQ) questionnaire for neuropathic pain detection-Releases light pressure e.g.
pdg_6fPsychometrics-painDETECT (PDQ) questionnaire for neuropathic pain detection-Releases light pressure e.g.	pud_oe	
	pdg 6f	- sychometrics painting record to be gues dominance for incuropautic path detection-recleases light pressure e.g.
	puq_oi	
	puq_oi	

variable code

IPA.9         Performation of the processing of the procesing of the processing of the processing of the processing of the p	variable code	Explanation Psychometrics-painDETECT (PDQ) guestionnaire for neuropathic pain detection-Releases light pressure e.g.
Biology and yorketang, "meeting,"         Projectionation is consistent of the projection is provided by p	pdq_6g	feel pain with your fingers in this area?
ip:         ip:<		
Gp: Land2, lesYes		Psychometrics-brief pain inventory (BPI)-1.) Most of us have pain from time to time (e.g. headache, toothache,
By_density         Englomatics bef pain works(Din) 1. Dhose math the number full describes your and/pains the ball of Allows           by_density         Allows           by_dens		
up_lend4variable variable variable variable 		Psychometrics-brief pain inventory (BPI)-3.) Please mark the number that describes your worst pain in the last
upuebbi         24 form           upuebbi         24 form           upuebbi         Perturbative fullishes and and the number fullishes and upue and upue and upuebbis           upuebbis         Perturbative fullishes           upuebbis         Perturbative fu		Psychometrics-brief pain inventory (BPI)-4.) Please mark the number that describes your least pain in the last
Inc. Lenkol         Re lack of source           By Lenkol         Perspective like of pain investory (1019) 2.) A lacy var sectory neckulation at other than you are in at the lack of the lack of you pain?           By Lenkol?         Perspective like of pain investory (1019) 2.) A lacy var sectory neckulation is an indication by you pain?           By Lenkol?         Perspective like of pain investory (1019) 3.) A lacy var sectory neckulation is an indication by you pain?           By Lenkol?         Perspective like of pain investory (1019) 1.0) Mood         Perspective like of pain investory (1019) 1.0) Mood           By Lenkol?         Perspective like of pain investory (1019) 1.0) Mood         Perspective like of pain investory (1019) 1.0) Mood           By Lenkol?         Perspective like of pain investory (1019) 1.0) Mood         Perspective like of pain investory (1019) 1.0) Mood           By Lenkol?         Perspective like of pain investory (1019) 1.0) Mood         Perspective like of pain investory (1019) 1.0) Mood           By Lenkol?         Perspective like of pain investory (1019) 1.0) Mood         Perspective like of pain investory (1019) 1.0) Mood           By Lenkol?         Perspective like of pain investory (1019) 1.0) Mood         Perspective like of pain investory (1019) 1.0) Mood           By Lenkol?         Perspective like of pain investory (1019) 1.0) Mood         Perspective like of pain investory (1019) 1.0) Mood           By Lenkol?         Perspectin investory (1019) 1.0 Mood         Perspective like of	opi_itemu4	24 hours:
bp://more/spin         Page-bandback before pain workey (DPS) 2. A yeak mark the market that any wark pain yeak on you are use that the text of the text part of you are use that the text of the text part of you are used to the text of you are used to the you are used to the you are used to the you are used to you are used to the you are used to you are used to the you are used to you are used to the you are used to you are used to the you are used to you are uset you are used to you are uset you are used to you a	bpi_item05	
bp:         module         module           bp:         module         Production do participation of the part of the sense p	bpi_item06	Psychometrics-brief pain inventory (BPI)-6.) Please mark the number that says what pain you are in at this
Ip_lemb         Psychonelics de plan involve (000) 2) Passe que dy each branch as one locate and by un scele frame vert operations of an involve (000) 2000 2000 2000 2000 2000 2000 200		
Balance         Pay construct         Pay construct<		Psychometrics-brief pain inventory (BPI)-7.) Please specify: Which treatments or medications do you receive
BPL_BERDB         viel expertance from francheck or metaclastory Please must the presentage but best shows the pain related by the metal in the presentation of the pain related in the pain relat		Psychometrics-brief pain inventory (BPI)-8.) Please think about the past 24 hours. How much pain relief have
bp:         Producentics berg nam workey (1991-10) Mood and work		you experienced from treatments or medication? Please mark the percentage that best shows the pain relief.
bp:_ent1         Prictometrics teef pain weetery (189)-11 3 Wates pairy           bp:_ent1         Prictometrics teef pain weetery (189)-11 3 Wates pairy           bp:_ent1         Prictometrics teef pain weetery (189)-11 3 Wates pairy           bp:_ent1         Prictometrics teef pain weetery (189)-11 3 Wates pairy           bp:_ent1         Prictometrics teef pain weetery (189)-11 3 Variation (189)-11 3 Wates pairy           bp:_ent1         Prictometrics teef pain weetery (189)-11 3 Variation (189)-11 3 Vari	bpi_item10	Psychometrics-brief pain inventory (BPI)-10.) Mood
bbj Lemi3         Psychonetics brd pain investory (IPD) 13 (section for the provide investory (IPD) 13 exc provide investory (IPD) 14 exc provide investor	bpi_item11	Psychometrics-brief pain inventory (BPI)-11.) Walking ability
bbj         Lemid 4 by Uncertain         Psychometics Stef pain invectory (IPD) 41 (Step part, Statistization of the step pain invectory (IPD) 51 (Step 150))         Statistization of the step pain invectory (IPD) 51 (Step 150))           part, Statistization of the step pain invectory (IPD) 51 (Step 150))         Turns the step pain invectory (IPD) 51 (Step 150))         Turns the step pain invectory (IPD) 51 (Step 150))           part, Statistization of the step pain invectory (IPD) 51 (Step 150))         Turns the step pain invectory (IPD) 51 (Step 150))         Turns the step pain invectory (IPD) 51 (Step 150))           part, Statistization of the step pain invectory (IPD) 51 (Step 150))         Turns the step pain invectory (IPD) 51 (Step 150))         Turns the step pain invectory (IPD) 51 (Step 150))           pain, Statistization of the step pain invectory (IPD) 51 (Step 150))         Turns the step pain invectory (IPD) 51 (Step 150))         Turns the step pain invectory (IPD) 51 (Step 150))           pain, Statistization of the step pain invectory (IPD) 51 (Step 150))         Turns the step pain invectory (IPD) 51 (Step 150))         Turns the step pain invectory (IPD) 51 (Step 150))           pain, Statistization of the step pain invectory (IPD) 51 (Step 150))         Turns the step pain invectory (IPD) 51 (Step 150))         Turns the step pain invectory (IPD) 51 (Step 150))           pain, Statistization of the step pain invectory (IPD) 51 (Step 150))         Turns the step pain invectory (IPD) 51 (Step 150))         Turns the step pain invectory (IPD) 51 (Step 150))           pain, Statististization of the step 150 (Ste	bpi_item13	Psychometrics-brief pain inventory (BPI)-13.) Relationship with other people
bit Comments         Psychonencies der pain investory (IPP) Comments           page_schulduralizatiopscoper_meetsmap         Psychonencies der pain investory (IPP) Comments         Psychonencies der pain investory (IPP) Comments           page_schulduralizatiopscoper_meetsmap         Psychonencies der pain investory (IPP) Comments         Psychonencies der pain investory (IPP) Comments           page_schulduralizatiopscoper_meetsmap         Psychonencies der pain investory (IPP) Comments         Decades on weeks, when ad you usuality der pain investory (IPP) Comments           page_schulduralizatiopscoper_meetsmap         Psychonencies der pain of der pain investory (IPP) Comments         Decades on weeks (IPP) Comments           page_schulduralizatiopscoper_meetsmap         Psychonencies der pain of der pain investory (IPP) Comments         Decades on weeks (IPP) Comments           page_schulduralinder pain of der pain	bpi_item14	Psychometrics-brief pain inventory (BPI)-14.) Sleep
Intel_pair, Swettery_compete         Psychonetics card pair a weetery (189) Competer?           pair_childpairtage of the pair o	bpi_comments	Psychometrics-brief pain inventory (BPI)-Comments:
psql_1       Psychometrics quality of sketp (PSQI) 2. During the park four weeks, how long has it usually got to bed at psql_3.         psql_3.       Psychometrics quality of sketp (PSQI) 2. During the park four weeks, how long has it usually got up in the morning?         psql_3.       Psychometrics quality of sketp (PSQI) 2. Long the park four weeks, how long has it usually got up in the morning?         psql_4.4       Psychometrics quality of sketp (PSQI) 2. Long the park four weeks, how long has it usually got up in the morning?         psql_5.6       Psychometrics quality of sketp (PSQI) 2.       Excession quality display (PSQI)         psql_5.6       Psychometrics quality of sketp (PSQI) 2.       Excession quality display (PSQI)         psql_5.6       Psychometrics quality of sketp (PSQI) 2.       Excession quality of sketp (PSQI)         psql_5.6       Psychometrics quality of sketp (PSQI) 2.       Excession quality of sketp (PSQI)         psql_5.6       Psychometrics quality of sketp (PSQI) 2.       Excession quality of sketp (PSQI)         psql_5.7       Psychometrics quality of sketp (PSQI) 2.       Excession quality of sketp (PSQI) 2.         psql_5.7       Psychometrics quality of sketp (PSQI) 2.       Excession quality of sketp (PSQI) 2.         psql_5.7       Psychometrics quality of sketp (PSQI) 2.       Excession quality of sketp (PSQI) 2.         psql_5.7       Psychometrics quality of sketp (PSQI) 2.       Excession quality of sketp (PSQI) 2.      <	brief_pain_inventory_complete	Psychometrics-brief pain inventory (BPI)-Complete?
page_1.2night?page_2.3Peytomethics sum of akep (PSOI)2. During the pact laar weeks, then when the morning?page_3.3Peytomethics call of akep (PSOI)2. The past four weeks, then the high during the pactpage_4.4Part Section (PSOI)2. During the pact laar weeks, then the high during the pactpage_4.5Peytomethics call of akep (PSOI)2. During the pact laar weeks, then the high during the pactpage_4.6Peytomethics call of akep (PSOI)2. During the pact laar weeks, then the high during the pactpage_4.7Peytomethics call of akep (PSOI)2. During the pact laar weeks, then the high during the pactpage_4.6Peytomethics call of akep (PSOI)2. Duccase ye to ake the first law of the pact law in the intervalpage_4.7Peytomethics call of akep (PSOI)2. Duccase ye to ake the first law of the pact la		Psychometrics-quality of sleep (PSQI)-1. During the past four weeks, when have you usually gone to bed at
IPPL_4         aaleep al night?           IPPL_4         Peytometrics qualy of aleeg (PSD)3. In the past fore you standy get up in the normary part part, and the past fore you stands bett can introm the past part of the past fore you stands bett can introm the past part of the past fore you stands bett can introm the past part of the past past past past past past part of the past past past past past past past past		night?
psql_4Psychometrics qually of skep (PSd1) 4. How many hours have you activity in psql skep teach ngth during the pastpsql_5aPsychometrics qually of skep (PSd1) - because you wake in the during the pastpsql_5bPsychometrics qually of skep (PSd1) - because you wake in the manker of hour wate in		asleep at night?
psql_6.4     totic scleart have to match the number of hours you's great in bod.)       psql_6.8     Peytonenics-quality of sec (PSQL)       psql_7.7     Peytonenics-quality of sec (PSQL)       psql_7.1     Peytonenics-quality of sec (PSQL)		Psychometrics-quality of sleep (PSQI)-3. In the past four weeks, when did you usually get up in the morning?
ped_s6Ped_concents- quality of seep (PSO) a)Decause you confirm that an exp within 30 manuter?ped_s6Ped_concents- quality of seep (PSO) C)Decause you wate up in the molecule the mplit of early methodped_s6Ped_concents- quality of seep (PSO) C)Decause you had get up ogs to the low?ped_s6Ped_concents- quality of seep (PSO) C)Decause you had get (PSO)ped_s6Ped_concents- quality of seep (PSO) C)Decause you coupted that get (PSO)ped_s6Ped_concents- quality of seep (PSO) C)Decause you coupted that get (PSO)ped_s6Ped_concents- quality of seep (PSO) C)Decause you test to out?ped_s6Ped_concents- quality of seep (PSO) C)Decause you test to out?ped_s6Ped_concents- quality of seep (PSO) Place decause)Decause you test to out?ped_s6Ped_concents- quality of seep (PSO) Place decause)Decause you test to new and and your seep one the pastped_s6Ped_concents- quality of seep (PSO) Place decause)Decause you test to new you test to new and and your seep one the pastped_s6Ped_concents- quality of seep (PSO) Place decause)Decause you test to new yo		four weeks? (This doesn't have to match the number of hours you spent in bed.)
page_0-50         moning?           page_61         Prychometrics-quality of skep (PSQ) -() because you had to get up to go to the looker?           page_61         Prychometrics-quality of skep (PSQ) -()           pageef_61         Prycho		
jeol_5d Performance - quality of step (PSQ)-j. Lectures you and princing breaking? part of the second state of the second sta		morning?
jest_6e (PsQ)-0-1. becare you carbo varies (PsQ)-0-1. becare you carbo varies (PsQ)-0-1. becare you with bo carbo varies (PsQ)-0-1. becare you with bo carbo varies (PsQ)-0-1. becare you with bo varies (PsQ)-0-1. becare you with varies (PsQ)-0-1. becare you varies (P		
ped_5gPsychonetics-qualty of skep (PSQ)-0)because you fait owarm?ped_6lPsychonetics-qualty of skep (PSQ)-1)because you ware a ban?ped_5l_comentsPsychonetics-qualty of skep (PSQ)-1)because you ware an pair?ped_6lPsychonetics-qualty of skep (PSQ)-1)because you ware an pair?ped_6lPsychonetics-qualty of skep (PSQ)-1)for data skepting pairs (dot-presented or over- the counter) in the pair fur week?psd_1fPsychonetics-qualty of skep (PSQ)-1. How other have you lad difficulty skaping awake in the last four recomments qualty of skep (PSQ)-2. How other have you had problems doing normal ped_1fipsd_1fPsychonetics-qualty of skep (PSQ)-2. How other have you had problems doing normal ped_1fipsd_1fiPsychonetics-qualty of skep (PSQ)-2. How other have you had problems doing normal ped_1fipsd_1fiPsychonetics-qualty of skep (PSQ)-2. How other have you had problems doing normal ped_1fipsd_1fiPsychonetics-qualty of skep (PSQ)-2. How other have you had problems doing normal ped_1fipsd_1fiPsychonetics-qualty of skep (PSQ)-2. How other have you had problems doing normal ped_1fipsd_1fiPsychonetics-qualty of skep (PSQ)-10. How other have you had problems doing normal ped_1ficpsd_1ficPsychonetics-qualty of skep (PSQ)-10. How other have you had problems doing normal ped_1ficpsd_1ficPsychonetics-qualty of skep (PSQ)-2. How other have you had problems doing normal ped_1ficpsd_1ficPsychonetics-qualty of skep (PSQ)-10. How other have you had problems doing normal ped_1ficpsd_1ficPsychonetics-qualty of skep (PSQ)-10. How other hav	psqi_5e	Psychometrics-quality of sleep (PSQI)-e) because you coughed or snored loudly?
jsid_5hPsychometrics-quality of skep (PSOL)-)Decause you were in partpsid_5Psychometrics-quality of skep (PSOL)-)Decause you were in partpsid_6Psychometrics-quality of skep (PSOL)-Decause you were in partpsid_6Psychometrics-quality of skep (PSOL)-Psoce decarblepsid_6Psychometrics-quality of skep (PSOL)-Psoce decarblepsid_6Psychometrics-quality of skep (PSOL)-Psoce decarblepsid_6Psychometrics-quality of skep (PSOL)-Psoce decarblepsid_6Psychometrics-quality of skep (PSOL)-Psoce decarblepsid_9Psychometrics-quality of skep (PSOL)-Psoce decarblepsid_9Psychometrics-quality of skep (PSOL)-Psoce decarblepsid_10Psychometrics-quality of skep (PSOL)-Psoce decarble decarblepsid_111Psychometrics-quality of skep (PSOL)-Psoce decarble decarblepsid_112Psychometrics-quality of skep (PSOL)-Psoce decarble decarblepsid_113Psychometrics-quality of skep (PSOL)-Psoce decarble decarble decarblepsid_114Psychometrics-quality of skep (PSOL)-Psoce decarble decarble decarblepsid_115Psychometrics-quality of skep (PSOL)-Psoce decarble decarble decarblepsid_116Psychometrics-quality of skep (PSOL)-Psoce decarble decarble decarblepsid_117Psychometrics-quality of skep (PSOL)-Psocepsid_118Psychometrics-quality of skep (PSOL)-Psoce decarble decarble decarblepsid_119Psychometrics-quality of skep (PSOL)-Psocepsid_1110Psychometrics-quality of skep (PSOL)-Psocepsid_1111Psychometrics-quality of skep (PSOL)-Psocepsid_1112 <t< th=""><th></th><th></th></t<>		
psid_5.jPsychometrics-quality of skep (PSO)/Pfor other reasons?psid_6.Psychometrics-quality of skep (PSO)/P.esc describe:psid_6.Psychometrics-quality of skep (PSO)/P.esc describe:psid_7.Psychometrics-quality of skep (PSO)/P. How often have you laden skeeping pills (doctor-prescribed or over- theydonenics-quality of skep (PSO)/P. How often have you laden skeeping pills (doctor-prescribed or over- theydonenics-quality of skeep (PSO)/P. During the past tour weeks, save you had problems doing normal day lo-day tasks with enough momentum?psid_1.0Psychometrics-quality of skeep (PSO)/P. During the past tour weeks, have you had problems doing normal psid_110psid_1.10Psychometrics-quality of skeep (PSO)/P. During the past tour weeks, have you had problems doing normal psid_110psid_1.11Psychometrics-quality of skeep (PSO)/P. During the past tour weeks, have you had problems doing normal psid_111psid_1.12Psychometrics-quality of skeep (PSO)/P. During investentis of the kgs while skeeping psid_114psid_1.13Psychometrics-quality of skeep (PSO)/P. During investentis of the kgs while skeeping Psid_114psid_1.14Psychometrics-quality of skeep (PSO)/P. During investentis of the kgs while skeeping Psid_114psid_1.16Psychometrics-quality of skeep (PSO)/P. During investentis of the kgs while skeeping Psid_114psid_1.16Psychometrics-quality of skeep (PSO)/P. During investentis of the kgs while skeeping Psid_114psid_1.16Psychometrics-quality of skeep (PSO)/P. During investentis of the kgs while skeeping Psid_114psid_1.16Psychometrics-quality of skeep (PSO)/P. During investentis of the kgs while skeeping Psid_114<	psqi_5h	Psychometrics-quality of sleep (PSQI)-h) because you had a bad dream?
psql_5i_comments         Psychometrics-quality of skep (PSOIA). Overal, how would your also the quality of your skep over the past four weeks?           psql_6         Psychometrics-quality of skep (PSOIA). Overal, how would your also the quality of your skep over the past psql_8.           psql_6         Psychometrics-quality of skep (PSOIA). Overal, how would your also the quality of your skep over the psql_6.           psql_6.         Psychometrics-quality of skep (PSOIA). Overal, how would your also the quality of your skep over the psql_6.           psql_6.         Psychometrics-quality of skep (PSOIA). Overal, how would you had problems doing normal dy data data skep (PSOIA). During the past four weeks, have you had problems doing normal dy data skep (PSOIA). During parks and hour norm?           psql_110         Psychometrics-quality of skep (PSOIA). During parks and hour norm?           psql_1111         Psychometrics-quality of skep (PSOIA). During parks and hour norm?           psql_1112         Psychometrics-quality of skep (PSOIA). During parks and hour norm?           psql_1113         Psychometrics-quality of skep (PSOIA). During parks and hour norm?           psql_1114         Psychometrics-quality of skep (PSOIA). During parks and hour norm?           psql_6         Psychometrics-quality of skep (PSOIA). During hours and hour norm?           psql_6         Psychometrics-quality of skep (PSOIA). During hours and hour norm?           psql_6         Psychometrics-quality of skep (PSOIA). During hours and hour norm?           psyc		
psql_7     four weeks?       psql_7     Psychometrics-quality of skeep (PSQL)7. How often have you taken skeeping pills (dodor-pressribed or over-the-counter) in the past four weeks?       psql_8     Psychometrics-quality of skeep (PSQL)8. How often have you had difficulty staying awake in the last four weeks?       psql_9     Psychometrics-quality of skeep (PSQL)9. During the past four weeks, have you had problems doing normal       psql_9     Psychometrics-quality of skeep (PSQL)9. During the past four weeks, have you had problems doing normal       psql_110     Psychometrics-quality of skeep (PSQL)9. During these in treatming during skeep       psql_111     Psychometrics-quality of skeep (PSQL)9. During bases in treatming during skeep       psql_111     Psychometrics-quality of skeep (PSQL)9. During bases in treatming during skeep       psql_111     Psychometrics-quality of skeep (PSQL)0 comments       psql_111     Psychometrics-quality of skeep (PSQL)0 comments       psql_111     Psychometrics-quality of skeep (PSQL)0 comments       psql_9     Neurophysickay vesial arcuity questionmark (NEVY O) tiem 1       vdq_03     Neurophysickay vesial arcuity questionmark (NEVY O) tiem 3       vdq_04     Neurophysickay vesial arcuity questionmark (NEVY O) tiem 4       vdq_05     Neurophysickay vesial arcuity questionmark (NEVY O) tiem 1       vdq_06     Neurophysickay vesial arcuity questionmark (NEVY O) tiem 1       vdq_05     Neurophysickay vesial arcuity questionmark (NEVY O) tiem 1		Psychometrics-quality of sleep (PSQI)-Please describe:
psql_7Psychometrics-quality of skep (PSQ)-7. How often have you taken sleeping pills (doctor prescribed or over- the-countie) in the past four weeks?psql_8Psychometrics-quality of skep (PSQ)-9. How often have you had difficulty skying awake in the tast four weeks, such as driving, earling, or at social gatherings?psql_9Psychometrics-quality of skep (PSQ)-10. Do you sleep alone in your noon?psql_110Psychometrics-quality of skep (PSQ)-10. Do you sleep meeting.psql_111Psychometrics-quality of skep (PSQ)-10. Do you sleep meeting.psql_112Psychometrics-quality of skep (PSQ)-10. Do you sleep psql_113psql_113Psychometrics-quality of skep (PSQ)-10. Do you sleep meeting-gather in your noon?psql_114Psychometrics-quality of skep (PSQ)-10. Dividing or relating movements of the legs while sleeping psql_113psql_114Psychometrics-quality of skep (PSQ)-commentspsql_115Psychometrics-quality of skep (PSQ)-commentspsql_116Psychometrics-quality of skep (PSQ)-commentspsql_117Neurophysiology visual acuty questionnate (NEVFO) film 3wid_013Neurophysiology visual acuty questionnate (NEVFO) film 3wid_014Neurophysiology visual acuty questionnate (NEVFO) film 1wid_015Neurophysiology visual acuty questionnate (NEVFO) film 1wid_016Neurophysiology visual acuty questionnate (NEVFO) film 1wid_017Neurophysiology visual acuty questionnate (NEVFO) film 1wid_018Neurophysiology visual acuty questionnate (NEVFO) film 1wid_018Neurophysiology visual acuty questionnate (NEVFO) film 1wid_019Neurophys	psqi_6	
Inter-solution         Inter-solution         Inter-solution           psid_6         Psychometrics-quality of skep (PSO)-5. During the past four weeks, have you had problems doing normal day to day tasks with record in more many inter-solution           psid_10         Psychometrics-quality of skep (PSO)-5. During the past four weeks, have you had problems doing normal day to day tasks with record in more many inter-solution           psid_11a         Psychometrics-quality of skep (PSO)-50. Doing the past four weeks, have you had problems doing normal psid_11a           psid_11a         Psychometrics-quality of skep (PSO)-50. Doing the past four weeks, have you had problems doing normal psid_11a           psid_11a         Psychometrics-quality of skep (PSO)-50. Doing the past four weeks, have you had problems doing normal psid_11a           psid_11a         Psychometrics-quality of skep (PSO)-50. Doing the past four weeks in the same psid_11ageboard the psychometrics-quality of skep (PSO)-50. Doing the psychometrics-quality of a point sector of the psychometrics-quality of skep (PSO)-50. Doing the psychometrics-quality of a point sector of the psychometrics-quality of skep (PSO)-50. Doing the psychometrics-quality of skep (P	psqi_7	Psychometrics-quality of sleep (PSQI)-7. How often have you taken sleeping pills (doctor-prescribed or over-
psql_9         weeks, such as driving, eating, or at social gathermaps?           psql_9         Representation           psql_10         Psychometrics-quality of skep (PSQL)>During the past four weeks, have you had problems doing normal day-to-day tasks with enough momentum?           psql_11a         Psychometrics-quality of skep (PSQL)>10.00 you skep alone in your room?           psql_11b         Psychometrics-quality of skep (PSQL)>10.00 you skep alone in your room?           psql_11c         Psychometrics-quality of skep (PSQL)>0 witching or printing movements of the legs while skeping           psql_11e         Psychometrics-quality of skep (PSQL)>0 witching or printing movements of the legs while skeping           psql_11e         Psychometrics-quality of skep (PSQL)>0 witching or printing movements of the legs while skeping           psql_11e         Psychometrics-quality of skep (PSQL)>0 witching in printing movements of the legs while skeping           psql_11e         Psychometrics-quality of skep (PSQL)>0 witching in printing movements of the legs while skeping           psql_11e         Psychometrics-quality of skep (PSQL)>0 witching in printing movements of the legs while skeping           psql_11e         Psychometrics-quality of skep (PSQL)>0 witching in printing movements of the legs while skeping           psql_11e         Psychometrics-quality of skep (PSQL)>0 witching in printing movements of the legs while skeping           psql_11e         Psychometrics-quality of skep (PSQL)         Psychometrics-quali		Psychometrics-quality of sleep (PSQI)-8. How often have you had difficulty staying awake in the last four
Ipsil_10     Bit       psil_11     Psychomethors quality of skep (PS01)-10 by ou sleep alone in your room?       psil_11a     Psychomethors quality of skep (PS01)-b) Long pauses in breathing during skep       psil_11b     Psychomethors quality of skep (PS01)-b) Long pauses in breathing during skep       psil_11c     Psychomethors quality of skep (PS01)-b) Long pauses in breathing during skep       psil_11c     Psychomethors quality of skep (PS01)-b) Long pauses in breathing during skep       psil_51c     Psychomethors quality of skep (PS01)-Complete?       netvid_fragebogen_zur_sehkaft_timestamp     Neurophysiology visual acuty questionnare (NEVFO) Kem 1       vfq_01     Neurophysiology visual acuty questionnare (NEVFO) kem 1       vfq_03     Neurophysiology visual acuty questionnare (NEVFO) kem 3       vfq_04     Neurophysiology visual acuty questionnare (NEVFO) kem 4       vfq_05     Neurophysiology visual acuty questionnare (NEVFO) kem 4       vfq_06     Neurophysiology visual acuty questionnare (NEVFO) kem 7       vfq_08     Neurophysiology visual acuty questionnare (NEVFO) kem 7       vfq_16     Neurophysiology visual acuty questionnare (NEVFO) kem 7       vfq_17     Neurophysiology visual acuty questionnare (NEVFO) ke	μειμο	weeks, such as driving, eating, or at social gatherings?
jss[_11a]       Psychometrics-quality of skep (PSQ)-b) Long pauses in breathing during skep         jss[_11b]       Psychometrics-quality of skep (PSQ)-b) Long pauses in breathing during skep         jss[_11c]       Psychometrics-quality of skep (PSQ)-b) Long pauses in breathing during skep         jss[_11c]       Psychometrics-quality of skep (PSQ)-b) Long pauses in breathing during skep         jss[_51c]       Psychometrics-quality of skep (PSQ)-b) Long pauses in breathing during skep         jss[_51c]       Psychometrics-quality of skep (PSQ)-b) Long pauses         net/d_fragebogen_complete       Psychometrics-quality of skep (PSQ)-b) Long pauses         net/d_fragebogen_complete       Psychometrics-quality of skep (PSQ)-b) Len 1         vfq_01       Neurophysiology visual acuty quesionnare (NEVFQ) Lien 1         vfq_02       Neurophysiology visual acuty quesionnare (NEVFQ) Lien 5         vfq_03       Neurophysiology visual acuty quesionnare (NEVFQ) Lien 6         vfq_04       Neurophysiology visual acuty quesionnare (NEVFQ) Lien 6         vfq_05       Neurophysiology visual acuty quesionnare (NEVFQ) Lien 7         vfq_06       Neurophysiology visual acuty quesionnare (NEVFQ) Lien 7         vfq_08       Neurophysiology visual acuty quesionnare (NEVFQ) Lien 7         vfq_08       Neurophysiology visual acuty quesionnare (NEVFQ) Lien 16         vfq_11       Neurophysiology visual acuty quesionnare (NEVFQ) Lien 16		day-to-day tasks with enough momentum?
psql_11bPsychometrics-quality of skep (PSQ)-b) Uniching or privates in breathing during skeppsql_11cPsychometrics-quality of skep (PSQ)-b) Wiching or privating ontering movements of the legs while skepingpsql_11ePsychometrics-quality of skep (PSQ)-b) Wiching or privating of the legs while skepingpsql_11ePsychometrics-quality of skep (PSQ)-b) Ontmentspsql_11ePsychometrics-quality of skep (PSQ)-b commentsrelvd_fragebogn_zur_sehkat1timestampNeurophysiology visual acuty questionnare (NEVFQ)-Item 1vfq_02Neurophysiology visual acuty questionnare (NEVFQ)-Item 3vfq_04Neurophysiology visual acuty questionnare (NEVFQ)-Item 5vfq_05Neurophysiology visual acuty questionnare (NEVFQ)-Item 5vfq_06Neurophysiology visual acuty questionnare (NEVFQ)-Item 5vfq_07Neurophysiology visual acuty questionnare (NEVFQ)-Item 6vfq_08Neurophysiology visual acuty questionnare (NEVFQ)-Item 7vfq_08Neurophysiology visual acuty questionnare (NEVFQ)-Item 7vfq_10Neurophysiology visual acuty questionnare (NEVFQ)-Item 10vfq_11Neurophysiology visual acuty questionnare (NEVFQ)-Item 10vfq_15aNeurophysiology visual acuty questionnare (NEVFQ)-Item 11vfq_15aNeurophysiology visual acuty questionnare (NEVFQ)-Item 12vfq_15aNeurophysiology visual acuty questionnare (NEVFQ)-Item 13vfq_15bNeurophysiology visual acuty questionnare (NEVFQ)-Item 16vfq_15bNeurophysiology visual acuty questionnare (NEVFQ)-Item 16vfq_15bNeurophysiology visual acuty questionnare (NEVFQ)-Item 12vfq_15bNeuro		
jpsql_11c       Psychometrics-quality of skep (PSQ)-0 Miching or jerking movements of the legs while skepping         jpsql_11d       Psychometrics-quality of skep (PSQ)-0 Miching or jerking movements of the legs while skepping         psql_strikulatitsragebogen_complete       Psychometrics-quality of skep (PSQ)-0 Complete?         neiving_fragebogen_cur_ur_sehkratt_limestamp       Neurophysiology visual actuly questionnaire (NEUVC) Survey timestamp         vfq_01       Neurophysiology visual actuly questionnaire (NEUVC) Hem 1         vfq_02       Neurophysiology visual actuly questionnaire (NEUVC) Hem 3         vfq_03       Neurophysiology visual actuly questionnaire (NEUVC) Hem 4         vfq_05       Neurophysiology visual actuly questionnaire (NEUVC) Hem 6         vfq_06       Neurophysiology visual actuly questionnaire (NEUVC) Hem 6         vfq_08       Neurophysiology visual actuly questionnaire (NEUVC) Hem 7         vfq_09       Neurophysiology visual actuly questionnaire (NEUVC) Hem 10         vfq_10       Neurophysiology visual actuly questionnaire (NEUVC) Hem 11         vfq_11       Neurophysiology visual actuly questionnaire (NEUVC) Hem 12         vfq_12       Neurophysiology visual actuly questionnaire (NEUVC) Hem 13         vfq_14       Neurophysiology visual actuly questionnaire (NEUVC) Hem 16         vfq_15       Neurophysiology visual actuly questionnaire (NEUVC) Hem 16         vfq_16       Neurophysiology v	psqi_11b	Psychometrics-quality of sleep (PSQI)-b) Long pauses in breathing during sleep
ipsid_intermediationalitistagebogen_completePsychometrics-quality of skep (PS01)-complete?netivdq_fragebogen_cury_eshkraft_limestampNeurophysiologr/visual acuty questionnare (NEVFQ)-Burn 1vdq_02Neurophysiologr/visual acuty questionnare (NEVFQ)-Burn 1vdq_03Neurophysiologr/visual acuty questionnare (NEVFQ)-Burn 3vdq_04Neurophysiologr/visual acuty questionnare (NEVFQ)-Burn 3vdq_05Neurophysiologr/visual acuty questionnare (NEVFQ)-Burn 4vdq_06Neurophysiologr/visual acuty questionnare (NEVFQ)-Burn 5vdq_07Neurophysiologr/visual acuty questionnare (NEVFQ)-Burn 5vdq_08Neurophysiologr/visual acuty questionnare (NEVFQ)-Burn 5vdq_09Neurophysiologr/visual acuty questionnare (NEVFQ)-Burn 7vdq_09Neurophysiologr/visual acuty questionnare (NEVFQ)-Burn 16vdq_10Neurophysiologr/visual acuty questionnare (NEVFQ)-Burn 16vdq_13Neurophysiologr/visual acuty questionnare (NEVFQ)-Burn 11vdq_14Neurophysiologr/visual acuty questionnare (NEVFQ)-Burn 11vdq_15Neurophysiologr/visual acuty questionnare (NEVFQ)-Burn 12vdq_16Neurophysiologr/visual acuty questionnare (NEVFQ)-Burn 13vdq_15Neurophysiologr/visual acuty questionnare (NEVFQ)-Burn 14vdq_16Neurophysiologr/visual acuty questionnare (NEVFQ)-Burn 16vdq_16Neurophysiologr/visual acuty questionnare (NEVFQ)-Burn 17vdq_16Neurophysiologr/visual acuty questionnare (NEVFQ)-Burn 16vdq_17Neurophysiologr/visual acuty questionnare (NEVFQ)-Burn 16vdq_18Neurophysiologr/visual acuty questionnare (NEVFQ)-Burn 16 <tr<< th=""><th>psqi_11c</th><th>Psychometrics-quality of sleep (PSQI)-c) twitching or jerking movements of the legs while sleeping</th></tr<<>	psqi_11c	Psychometrics-quality of sleep (PSQI)-c) twitching or jerking movements of the legs while sleeping
pedu_schlafqualitsfragebogen_zur_sehkarlt_imestampPsychometrics-quality of sleep (PSQ) comptete?wfq_01Nurrophysiology-Vsuid acuty questionnare (NEVFG). Nurvey timestampwfq_01Nurrophysiology-Vsuid acuty questionnare (NEVFG). Item 1wfq_03Nurrophysiology-Vsuid acuty questionnare (NEVFG). Item 3wfq_04Nurrophysiology-Vsuid acuty questionnare (NEVFG). Item 4wfq_05Nurrophysiology-Vsuid acuty questionnare (NEVFG). Item 6wfq_06Nurrophysiology-Vsuid acuty questionnare (NEVFG). Item 6wfq_07Nurrophysiology-Vsuid acuty questionnare (NEVFG). Item 6wfq_08Nurrophysiology-Vsuid acuty questionnare (NEVFG). Item 11wfq_11Nurrophysiology-Vsuid acuty questionnare (NEVFG). Item 11wfq_123Nurrophysiology-Vsuid acuty questionnare (NEVFG). Item 11wfq_13Nurrophysiology-Vsuid acuty questionnare (NEVFG). Item 11wfq_14Nurrophysiology-Vsuid acuty questionnare (NEVFG). Item 11wfq_15Nurrophysiology-Vsuid acuty questionnare (NEVFG). Item 14wfq_14Nurrophysiology-Vsuid acuty questionnare (NEVFG). Item 15wfq_15Nurrophysiology-Vsuid acuty questionnare (NEVFG). Item 15wfq_16Nurrophysiology-Vsuid acuty questionnare (NEVFG). Item 16wfq_16Nurrophysiology-Vsuid acuty questionnare (NEVFG). Item 17wfq_16Nurrophysiology-Vsuid acuty questionnare (NEVFG). Item 21wfq_17Nurrophysiology-Vsuid acuty questionnare (NEVFG). Item 21wfq_18Nurrophysiology-Vsuid acuty questionnare (NEVFG). Item 23wfq_19Nurrophysiology-Vsuid acuty questionnare (NEVFG). Item 23wfq_21 <t< th=""><th>psqi_11e</th><th>Psychometrics-quality of sleep (PSQI)-comments</th></t<>	psqi_11e	Psychometrics-quality of sleep (PSQI)-comments
vq_01       Neurophysiology-visual aculty questionnaire (NEVFQ-)-Item 1         vq_03       Neurophysiology-visual aculty questionnaire (NEVFQ-)-Item 3         vq_04       Neurophysiology-visual aculty questionnaire (NEVFQ-)-Item 4         vq_05       Neurophysiology-visual aculty questionnaire (NEVFQ-)-Item 6         vq_06       Neurophysiology-visual aculty questionnaire (NEVFQ-)-Item 6         vq_07       Neurophysiology-visual aculty questionnaire (NEVFQ-)-Item 6         vq_08       Neurophysiology-visual aculty questionnaire (NEVFQ-)-Item 6         vq_09       Neurophysiology-visual aculty questionnaire (NEVFQ-)-Item 7         vq_09       Neurophysiology-visual aculty questionnaire (NEVFQ-)-Item 6         vq_10       Neurophysiology-visual aculty questionnaire (NEVFQ-)-Item 10         vq_11       Neurophysiology-visual aculty questionnaire (NEVFQ-)-Item 10         vq_11       Neurophysiology-visual aculty questionnaire (NEVFQ-)-Item 11         vq_12       Neurophysiology-visual aculty questionnaire (NEVFQ-)-Item 13         vq_113       Neurophysiology-visual aculty questionnaire (NEVFQ-)-Item 15         vq_14       Neurophysiology-visual aculty questionnaire (NEVFQ-)-Item 16         vq_15       Neurophysiology-visual aculty questionnaire (NEVFQ-)-Item 16         vq_16       Neurophysiology-visual aculty questionnaire (NEVFQ-)-Item 16         vq_16       Neurophysiology-visual aculty		
viq_03Neurophysiology-visual acuty questionnaire (NEVFQ)-Item 3viq_04Neurophysiology-visual acuty questionnaire (NEVFQ)-Item 6viq_05Neurophysiology-visual acuty questionnaire (NEVFQ)-Item 6viq_07Neurophysiology-visual acuty questionnaire (NEVFQ)-Item 7viq_08Neurophysiology-visual acuty questionnaire (NEVFQ)-Item 7viq_09Neurophysiology-visual acuty questionnaire (NEVFQ)-Item 7viq_10Neurophysiology-visual acuty questionnaire (NEVFQ)-Item 10viq_11Neurophysiology-visual acuty questionnaire (NEVFQ)-Item 11viq_12Neurophysiology-visual acuty questionnaire (NEVFQ)-Item 12viq_13Neurophysiology-visual acuty questionnaire (NEVFQ)-Item 13viq_14Neurophysiology-visual acuty questionnaire (NEVFQ)-Item 14viq_15Neurophysiology-visual acuty questionnaire (NEVFQ)-Item 16viq_16Neurophysiology-visual acuty questionnaire (NEVFQ)-Item 16viq_17Neurophysiology-visual acuty questionnaire (NEVFQ)-Item 16viq_18Neurophysiology-visual acuty questionnaire (NEVFQ)-Item 17viq_19Neurophysiology-visual acuty questionnaire (NEVFQ)-Item 18viq_11Neurophysiology-visual acuty questionnaire (NEVFQ)-Item 16viq_12Neurophysiology-visual acuty questionnaire (NEVFQ)-Item 17viq_13Neurophysiology-visual acuty questionnaire (NEVFQ)-Item 18viq_14Neurophysiology-visual acuty questionnaire (NEVFQ)-Item 21viq_15Neurophysiology-visual acuty questionnaire (NEVFQ)-Item 23viq_14Neurophysiology-visual acuty questionnaire (NEVFQ)-Item 24viq_21Neurophysiology-vis	vfq_01	Neurophysiology-visual acuity questionnaire (NEIVFQ)-Item 1
viq_04Neurophysiology-visual acuty questionnate (NEIVFO)-Item 4viq_05Neurophysiology-visual acuty questionnate (NEIVFO)-Item 5viq_07Neurophysiology-visual acuty questionnate (NEIVFO)-Item 7viq_08Neurophysiology-visual acuty questionnate (NEIVFO)-Item 7viq_09Neurophysiology-visual acuty questionnate (NEIVFO)-Item 8viq_10Neurophysiology-visual acuty questionnate (NEIVFO)-Item 10viq_11Neurophysiology-visual acuty questionnate (NEIVFO)-Item 11viq_12Neurophysiology-visual acuty questionnate (NEIVFO)-Item 13viq_13Neurophysiology-visual acuty questionnate (NEIVFO)-Item 14viq_14Neurophysiology-visual acuty questionnate (NEIVFO)-Item 15viq_15Neurophysiology-visual acuty questionnate (NEIVFO)-Item 16viq_15aNeurophysiology-visual acuty questionnate (NEIVFO)-Item 16viq_15bNeurophysiology-visual acuty questionnate (NEIVFO)-Item 16viq_15cNeurophysiology-visual acuty questionnate (NEIVFO)-Item 16viq_16Neurophysiology-visual acuty questionnate (NEIVFO)-Item 18viq_17Neurophysiology-visual acuty questionnate (NEIVFO)-Item 21viq_20Neurophysiology-visual acuty questionnate (NEIVFO)-Item 21viq_21Neurophysiology-visual acuty questionnate (NEIVFO)-Item 23viq_22Neurophysiology-visual acuty questionnate (NEIVFO)-Item 24viq_23Neurophysiology-visual acuty questionnate (NEIVFO)-Item 25viq_24Neurophysiology-visual acuty questionnate (NEIVFO)-Item 26viq_23Neurophysiology-visual acuty questionnate (NEIVFO)-Item 26viq_24Neurophysiology		Neurophysiology-visual acuity questionnaire (NEIVFQ)-Item 3
vfq_06Neurophysiology-visual acuty questionnaire (NEIVFQ).Item 6vfq_07Neurophysiology-visual acuty questionnaire (NEIVFQ).Item 7vfq_08Neurophysiology-visual acuty questionnaire (NEIVFQ).Item 9vfq_10Neurophysiology-visual acuty questionnaire (NEIVFQ).Item 10vfq_11Neurophysiology-visual acuty questionnaire (NEIVFQ).Item 11vfq_12Neurophysiology-visual acuty questionnaire (NEIVFQ).Item 12vfq_13Neurophysiology-visual acuty questionnaire (NEIVFQ).Item 13vfq_14Neurophysiology-visual acuty questionnaire (NEIVFQ).Item 14vfq_15Neurophysiology-visual acuty questionnaire (NEIVFQ).Item 16vfq_15aNeurophysiology-visual acuty questionnaire (NEIVFQ).Item 16vfq_15aNeurophysiology-visual acuty questionnaire (NEIVFQ).Item 16vfq_15aNeurophysiology-visual acuty questionnaire (NEIVFQ).Item 17vfq_16Neurophysiology-visual acuty questionnaire (NEIVFQ).Item 19vfq_17Neurophysiology-visual acuty questionnaire (NEIVFQ).Item 20vfq_18Neurophysiology-visual acuty questionnaire (NEIVFQ).Item 21vfq_21Neurophysiology-visual acuty questionnaire (NEIVFQ).Item 22vfq_22Neurophysiology-visual acuty questionnaire (NEIVFQ).Item 23vfq_23Neurophysiology-visual acuty questionnaire (NEIVFQ).Item 24vfq_24Neurophysiology-visual acuty questionnaire (NEIVFQ).Item 26vfq_23Neurophysiology-visual acuty questionnaire (NEIVFQ).Item 26vfq_24Neurophysiology-visual acuty questionnaire (NEIVFQ).Item 26vfq_23Neurophysiology-visual acuty questionnaire (NEIVFQ).Item 26vfq_24	vfq_04	Neurophysiology-visual acuity questionnaire (NEIVFQ)-Item 4
vfq_07Neurophysiology-visual acuty questionnaire (NELYFQ)-Item 7vfq_08Neurophysiology-visual acuty questionnaire (NELYFQ)-Item 8vfq_09Neurophysiology-visual acuty questionnaire (NELYFQ)-Item 10vfq_11Neurophysiology-visual acuty questionnaire (NELYFQ)-Item 11vfq_12Neurophysiology-visual acuty questionnaire (NELYFQ)-Item 12vfq_13Neurophysiology-visual acuty questionnaire (NELYFQ)-Item 13vfq_14Neurophysiology-visual acuty questionnaire (NELYFQ)-Item 14vfq_15Neurophysiology-visual acuty questionnaire (NELYFQ)-Item 16vfq_16Neurophysiology-visual acuty questionnaire (NELYFQ)-Item 16vfq_175Neurophysiology-visual acuty questionnaire (NELYFQ)-Item 16vfq_16Neurophysiology-visual acuty questionnaire (NELYFQ)-Item 17vfq_17Neurophysiology-visual acuty questionnaire (NELYFQ)-Item 18vfq_18Neurophysiology-visual acuty questionnaire (NELYFQ)-Item 20vfq_19Neurophysiology-visual acuty questionnaire (NELYFQ)-Item 21vfq_20Neurophysiology-visual acuty questionnaire (NELYFQ)-Item 23vfq_21Neurophysiology-visual acuty questionnaire (NELYFQ)-Item 23vfq_23Neurophysiology-visual acuty questionnaire (NELYFQ)-Item 26vfq_24Neurophysiology-visual acuty questionnaire (NELYFQ)-Item 26vfq_25Neurophysiology-visual acuty questionnaire (NELYFQ)-Item 26vfq_24Neurophysiology-visual acuty questionnaire (NELYFQ)-Item 26vfq_33Neurophysiology-visual acuty questionnaire (NELYFQ)-Item 33vfq_44Neurophysiology-visual acuty questionnaire (NELYFQ)-Item 34vfq_45<		
vfq_09Neurophysiology-visual acuity questionnaire (NEIVFQ)-Item 9vfq_10Neurophysiology-visual acuity questionnaire (NEIVFQ)-Item 10vfq_11Neurophysiology-visual acuity questionnaire (NEIVFQ)-Item 11vfq_12Neurophysiology-visual acuity questionnaire (NEIVFQ)-Item 12vfq_13Neurophysiology-visual acuity questionnaire (NEIVFQ)-Item 13vfq_14Neurophysiology-visual acuity questionnaire (NEIVFQ)-Item 14vfq_15aNeurophysiology-visual acuity questionnaire (NEIVFQ)-Item 16vfq_15bNeurophysiology-visual acuity questionnaire (NEIVFQ)-Item 16vfq_16cNeurophysiology-visual acuity questionnaire (NEIVFQ)-Item 17vfq_16Neurophysiology-visual acuity questionnaire (NEIVFQ)-Item 18vfq_17Neurophysiology-visual acuity questionnaire (NEIVFQ)-Item 21vfq_18Neurophysiology-visual acuity questionnaire (NEIVFQ)-Item 21vfq_19Neurophysiology-visual acuity questionnaire (NEIVFQ)-Item 22vfq_21Neurophysiology-visual acuity questionnaire (NEIVFQ)-Item 22vfq_22Neurophysiology-visual acuity questionnaire (NEIVFQ)-Item 23vfq_23Neurophysiology-visual acuity questionnaire (NEIVFQ)-Item 24vfq_24Neurophysiology-visual acuity questionnaire (NEIVFQ)-Item 25vfq_33Neurophysiology-visual acuity questionnaire (NEIVFQ)-Item 26vfq_44Neurophysiology-visual acuity questionnaire (NEIVFQ)-Item 26vfq_45Neurophysiology-visual acuity questionnaire (NEIVFQ)-Item 36vfq_46Neurophysiology-visual acuity questionnaire (NEIVFQ)-Item 36vfq_46Neurophysiology-visual acuity questionnaire (NEIVFQ)-Item 36	vfq_07	Neurophysiology-visual acuity questionnaire (NEIVFQ)-Item 7
vfq_10Neurophysiology-visual acuty questionnaire (NEVFQ)-Item 10vfq_11Neurophysiology-visual acuty questionnaire (NEVFQ)-Item 11vfq_12Neurophysiology-visual acuty questionnaire (NEVFQ)-Item 13vfq_13Neurophysiology-visual acuty questionnaire (NEVFQ)-Item 13vfq_14Neurophysiology-visual acuty questionnaire (NEVFQ)-Item 14vfq_15Neurophysiology-visual acuty questionnaire (NEVFQ)-Item 16vfq_16Neurophysiology-visual acuty questionnaire (NEVFQ)-Item 16vfq_17Neurophysiology-visual acuty questionnaire (NEVFQ)-Item 17vfq_16Neurophysiology-visual acuty questionnaire (NEVFQ)-Item 19vfq_17Neurophysiology-visual acuty questionnaire (NEVFQ)-Item 20vfq_18Neurophysiology-visual acuty questionnaire (NEVFQ)-Item 21vfq_19Neurophysiology-visual acuty questionnaire (NEVFQ)-Item 22vfq_20Neurophysiology-visual acuty questionnaire (NEVFQ)-Item 23vfq_21Neurophysiology-visual acuty questionnaire (NEVFQ)-Item 23vfq_22Neurophysiology-visual acuty questionnaire (NEVFQ)-Item 24vfq_23Neurophysiology-visual acuty questionnaire (NEVFQ)-Item 25vfq_24Neurophysiology-visual acuty questionnaire (NEVFQ)-Item 26vfq_33Neurophysiology-visual acuty questionnaire (NEVFQ)-Item 27vfq_43Neurophysiology-visual acuty questionnaire (NEVFQ)-Item 28vfq_44Neurophysiology-visual acuty questionnaire (NEVFQ)-Item 28vfq_45Neurophysiology-visual acuty questionnaire (NEVFQ)-Item 23vfq_46Neurophysiology-visual acuty questionnaire (NEVFQ)-Item 24vfq_46Neurophysiolo	vfq_09	Neurophysiology-visual acuity questionnaire (NEIVFQ)-Item 9
vfq_12Neurophysiology-visual acuity questionnaire (NEIVFQ)-Item 12vfq_13Neurophysiology-visual acuity questionnaire (NEIVFQ)-Item 13vfq_14Neurophysiology-visual acuity questionnaire (NEIVFQ)-Item 14vfq_15aNeurophysiology-visual acuity questionnaire (NEIVFQ)-Item 15vfq_15bNeurophysiology-visual acuity questionnaire (NEIVFQ)-Item 16vfq_16cNeurophysiology-visual acuity questionnaire (NEIVFQ)-Item 17vfq_17cNeurophysiology-visual acuity questionnaire (NEIVFQ)-Item 19vfq_18Neurophysiology-visual acuity questionnaire (NEIVFQ)-Item 21vfq_19Neurophysiology-visual acuity questionnaire (NEIVFQ)-Item 22vfq_11Neurophysiology-visual acuity questionnaire (NEIVFQ)-Item 22vfq_20Neurophysiology-visual acuity questionnaire (NEIVFQ)-Item 24vfq_21Neurophysiology-visual acuity questionnaire (NEIVFQ)-Item 25vfq_22Neurophysiology-visual acuity questionnaire (NEIVFQ)-Item 25vfq_23Neurophysiology-visual acuity questionnaire (NEIVFQ)-Item 26vfq_24Neurophysiology-visual acuity questionnaire (NEIVFQ)-Item 27vfq_25Neurophysiology-visual acuity questionnaire (NEIVFQ)-Item 28vfq_24Neurophysiology-visual acuity questionnaire (NEIVFQ)-Item 31vfq_33Neurophysiology-visual acuity questionnaire (NEIVFQ)-Item 32vfq_4a1Neurophysiology-visual acuity questionnaire (NEIVFQ)-Item 32vfq_4a3Neurophysiology-visual acuity questionnaire (NEIVFQ)-Item 32vfq_4a3Neurophysiology-visual acuity questionnaire (NEIVFQ)-Item 33vfq_4a4Neurophysiology-visual acuity questionnaire (NEIVFQ)-I	vfq_10	Neurophysiology-visual acuity questionnaire (NEIVFQ)-Item 10
vfq_13Neurophysiology-visual acuity questionnaire (NEIVFQ)-Item 13vfq_14Neurophysiology-visual acuity questionnaire (NEIVFQ)-Item 14vfq_15Neurophysiology-visual acuity questionnaire (NEIVFQ)-Item 15vfq_15aNeurophysiology-visual acuity questionnaire (NEIVFQ)-Item 16vfq_15bNeurophysiology-visual acuity questionnaire (NEIVFQ)-Item 17vfq_16Neurophysiology-visual acuity questionnaire (NEIVFQ)-Item 18vfq_17Neurophysiology-visual acuity questionnaire (NEIVFQ)-Item 19vfq_18Neurophysiology-visual acuity questionnaire (NEIVFQ)-Item 21vfq_19Neurophysiology-visual acuity questionnaire (NEIVFQ)-Item 23vfq_21Neurophysiology-visual acuity questionnaire (NEIVFQ)-Item 23vfq_22Neurophysiology-visual acuity questionnaire (NEIVFQ)-Item 24vfq_23Neurophysiology-visual acuity questionnaire (NEIVFQ)-Item 26vfq_24Neurophysiology-visual acuity questionnaire (NEIVFQ)-Item 26vfq_25Neurophysiology-visual acuity questionnaire (NEIVFQ)-Item 26vfq_26Neurophysiology-visual acuity questionnaire (NEIVFQ)-Item 26vfq_27Neurophysiology-visual acuity questionnaire (NEIVFQ)-Item 26vfq_28Neurophysiology-visual acuity questionnaire (NEIVFQ)-Item 26vfq_41Neurophysiology-visual acuity questionnaire (NEIVFQ)-Item 26vfq_43Neurophysiology-visual acuity questionnaire (NEIVFQ)-Item 26vfq_43Neurophysiology-visual acuity questionnaire (NEIVFQ)-Item 26vfq_44Neurophysiology-visual acuity questionnaire (NEIVFQ)-Item 26vfq_43Neurophysiology-visual acuity questionnaire (NEIVFQ)-Item 36	vfq_12	Neurophysiology-visual acuity questionnaire (NEIVFQ)-Item 12
vfq_15Neurophysiology-visual acuity questionnaire (NEIVFQ)-Item 15vfq_15aNeurophysiology-visual acuity questionnaire (NEIVFQ)-Item 16vfq_15bNeurophysiology-visual acuity questionnaire (NEIVFQ)-Item 17vfq_15cNeurophysiology-visual acuity questionnaire (NEIVFQ)-Item 18vfq_16Neurophysiology-visual acuity questionnaire (NEIVFQ)-Item 20vfq_17Neurophysiology-visual acuity questionnaire (NEIVFQ)-Item 20vfq_18Neurophysiology-visual acuity questionnaire (NEIVFQ)-Item 21vfq_20Neurophysiology-visual acuity questionnaire (NEIVFQ)-Item 23vfq_21Neurophysiology-visual acuity questionnaire (NEIVFQ)-Item 23vfq_23Neurophysiology-visual acuity questionnaire (NEIVFQ)-Item 24vfq_24Neurophysiology-visual acuity questionnaire (NEIVFQ)-Item 25vfq_23Neurophysiology-visual acuity questionnaire (NEIVFQ)-Item 26vfq_24Neurophysiology-visual acuity questionnaire (NEIVFQ)-Item 26vfq_23Neurophysiology-visual acuity questionnaire (NEIVFQ)-Item 26vfq_24Neurophysiology-visual acuity questionnaire (NEIVFQ)-Item 27vfq_25Neurophysiology-visual acuity questionnaire (NEIVFQ)-Item 28vfq_33Neurophysiology-visual acuity questionnaire (NEIVFQ)-Item 31vfq_44Neurophysiology-visual acuity questionnaire (NEIVFQ)-Item 34vfq_35Neurophysiology-visual acuity questionnaire (NEIVFQ)-Item 34vfq_36Neurophysiology-visual acuity questionnaire (NEIVFQ)-Item 36vfq_36Neurophysiology-visual acuity questionnaire (NEIVFQ)-Item 36vfq_36Neurophysiology-visual acuity questionnaire (NEIVFQ)-Item 3	vfq_13	Neurophysiology-visual acuity questionnaire (NEIVFQ)-Item 13
vfq_15aNeurophysiology-visual acuity questionnaire (NEUFQ)-Item 16vfq_16bNeurophysiology-visual acuity questionnaire (NEUFQ)-Item 17vfq_16Neurophysiology-visual acuity questionnaire (NEUFQ)-Item 19vfq_17Neurophysiology-visual acuity questionnaire (NEUFQ)-Item 20vfq_18Neurophysiology-visual acuity questionnaire (NEUFQ)-Item 21vfq_20Neurophysiology-visual acuity questionnaire (NEUFQ)-Item 23vfq_21Neurophysiology-visual acuity questionnaire (NEUFQ)-Item 24vfq_22Neurophysiology-visual acuity questionnaire (NEUFQ)-Item 24vfq_23Neurophysiology-visual acuity questionnaire (NEUFQ)-Item 25vfq_23Neurophysiology-visual acuity questionnaire (NEUFQ)-Item 26vfq_24Neurophysiology-visual acuity questionnaire (NEUFQ)-Item 27vfq_25Neurophysiology-visual acuity questionnaire (NEUFQ)-Item 28vfq_24Neurophysiology-visual acuity questionnaire (NEUFQ)-Item 28vfq_33Neurophysiology-visual acuity questionnaire (NEUFQ)-Item 33vfq_44Neurophysiology-visual acuity questionnaire (NEUFQ)-Item 33vfq_45Neurophysiology-visual acuity questionnaire (NEUFQ)-Item 33vfq_46Neurophysiology-visual acuity questionnaire (NEUFQ)-Item 34vfq_47Neurophysiology-visual acuity questionnaire (NEUFQ)-Item 34vfq_48Neurophysiology-visual acuity questionnaire (NEUFQ)-Item 34vfq_36Neurophysiology-visual acuity questionnaire (NEUFQ)-Item 36vfq_36Neurophysiology-visual acuity questionnaire (NEUFQ)-Item 36vfq_38Neurophysiology-visual acuity questionnaire (NEUFQ)-Item 36vfq_	vfq_15	Neurophysiology-visual acuity questionnaire (NEIVFQ)-Item 15
vfq_15cNeurophysiology-visual acuity questionnaire (NEIVFQ)-Item 18vfq_16Neurophysiology-visual acuity questionnaire (NEIVFQ)-Item 19vfq_17Neurophysiology-visual acuity questionnaire (NEIVFQ)-Item 20vfq_18Neurophysiology-visual acuity questionnaire (NEIVFQ)-Item 21vfq_19Neurophysiology-visual acuity questionnaire (NEIVFQ)-Item 22vfq_21Neurophysiology-visual acuity questionnaire (NEIVFQ)-Item 23vfq_22Neurophysiology-visual acuity questionnaire (NEIVFQ)-Item 25vfq_33Neurophysiology-visual acuity questionnaire (NEIVFQ)-Item 26vfq_24Neurophysiology-visual acuity questionnaire (NEIVFQ)-Item 27vfq_25Neurophysiology-visual acuity questionnaire (NEIVFQ)-Item 28vfq_31Neurophysiology-visual acuity questionnaire (NEIVFQ)-Item 28vfq_32Neurophysiology-visual acuity questionnaire (NEIVFQ)-Item 28vfq_33Neurophysiology-visual acuity questionnaire (NEIVFQ)-Item 31vfq_34Neurophysiology-visual acuity questionnaire (NEIVFQ)-Item 33vfq_35Neurophysiology-visual acuity questionnaire (NEIVFQ)-Item 34vfq_36Neurophysiology-visual acuity questionnaire (NEIVFQ)-Item 34vfq_36Neurophysiology-visual acuity questionnaire (NEIVFQ)-Item 36vfq_38Neurophysiology-visual acuity questionnaire (NEIVFQ)-Item 36vfq_36Neurophysiology-visual acuity questionnaire (NEIVFQ)-Item 36vfq_38Neurophysiology-visual acuity questionnaire (NEIVFQ)-Item 36vfq_38Neurophysiology-visual acuity questionnaire (NEIVFQ)-Item 36	vfq_15a	Neurophysiology-visual acuity questionnaire (NEIVFQ)-Item 16
vfq_16Neurophysiology-visual acuity questionnaire (NEIVFQ)-Item 19vfq_17Neurophysiology-visual acuity questionnaire (NEIVFQ)-Item 20vfq_18Neurophysiology-visual acuity questionnaire (NEIVFQ)-Item 21vfq_19Neurophysiology-visual acuity questionnaire (NEIVFQ)-Item 22vfq_20Neurophysiology-visual acuity questionnaire (NEIVFQ)-Item 23vfq_21Neurophysiology-visual acuity questionnaire (NEIVFQ)-Item 24vfq_22Neurophysiology-visual acuity questionnaire (NEIVFQ)-Item 25vfq_23Neurophysiology-visual acuity questionnaire (NEIVFQ)-Item 26vfq_24Neurophysiology-visual acuity questionnaire (NEIVFQ)-Item 27vfq_25Neurophysiology-visual acuity questionnaire (NEIVFQ)-Item 28vfq_a1Neurophysiology-visual acuity questionnaire (NEIVFQ)-Item 28vfq_a2Neurophysiology-visual acuity questionnaire (NEIVFQ)-Item 31vfq_a3Neurophysiology-visual acuity questionnaire (NEIVFQ)-Item 33vfq_a4Neurophysiology-visual acuity questionnaire (NEIVFQ)-Item 33vfq_a5Neurophysiology-visual acuity questionnaire (NEIVFQ)-Item 34vfq_a6Neurophysiology-visual acuity questionnaire (NEIVFQ)-Item 36vfq_a6Neurophysiology-visual acuity questionnaire (NEIVFQ)-Item 36vfq_a7Neurophysiology-visual acuity questionnaire (NEIVFQ)-Item 36vfq_a8Neurophysiology-visual acuity questionnaire (NEIVFQ)-Item 36	vfq_15c	Neurophysiology-visual acuity questionnaire (NEIVFQ)-Item 18
vfq_18Neurophysiology-visual acuity questionnaire (NEIVFQ)-Item 21vfq_19Neurophysiology-visual acuity questionnaire (NEIVFQ)-Item 22vfq_20Neurophysiology-visual acuity questionnaire (NEIVFQ)-Item 23vfq_21Neurophysiology-visual acuity questionnaire (NEIVFQ)-Item 25vfq_22Neurophysiology-visual acuity questionnaire (NEIVFQ)-Item 26vfq_23Neurophysiology-visual acuity questionnaire (NEIVFQ)-Item 26vfq_24Neurophysiology-visual acuity questionnaire (NEIVFQ)-Item 27vfq_25Neurophysiology-visual acuity questionnaire (NEIVFQ)-Item 28vfq_a1Neurophysiology-visual acuity questionnaire (NEIVFQ)-Item 24vfq_a2Neurophysiology-visual acuity questionnaire (NEIVFQ)-Item 27vfq_a3Neurophysiology-visual acuity questionnaire (NEIVFQ)-Item 27vfq_a4Neurophysiology-visual acuity questionnaire (NEIVFQ)-Item 28vfq_a3Neurophysiology-visual acuity questionnaire (NEIVFQ)-Item 32vfq_a6Neurophysiology-visual acuity questionnaire (NEIVFQ)-Item 33vfq_a6Neurophysiology-visual acuity questionnaire (NEIVFQ)-Item 36vfq_a7Neurophysiology-visual acuity questionnaire (NEIVFQ)-Item 36vfq_a8Neurophysiology-visual acuity questionnaire (NEIVFQ)-Item 37	vfq_16	Neurophysiology-visual acuity questionnaire (NEIVFQ)-Item 19
vfq_19Neurophysiology-visual acuity questionnaire (NEIVFQ)-Item 22vfq_20Neurophysiology-visual acuity questionnaire (NEIVFQ)-Item 23vfq_21Neurophysiology-visual acuity questionnaire (NEIVFQ)-Item 24vfq_22Neurophysiology-visual acuity questionnaire (NEIVFQ)-Item 25vfq_23Neurophysiology-visual acuity questionnaire (NEIVFQ)-Item 26vfq_24Neurophysiology-visual acuity questionnaire (NEIVFQ)-Item 27vfq_25Neurophysiology-visual acuity questionnaire (NEIVFQ)-Item 28vfq_a1Neurophysiology-visual acuity questionnaire (NEIVFQ)-Item 32vfq_a2Neurophysiology-visual acuity questionnaire (NEIVFQ)-Item 33vfq_a3Neurophysiology-visual acuity questionnaire (NEIVFQ)-Item 33vfq_a4Neurophysiology-visual acuity questionnaire (NEIVFQ)-Item 34vfq_a5Neurophysiology-visual acuity questionnaire (NEIVFQ)-Item 35vfq_a6Neurophysiology-visual acuity questionnaire (NEIVFQ)-Item 36vfq_a7Neurophysiology-visual acuity questionnaire (NEIVFQ)-Item 36vfq_a8Neurophysiology-visual acuity questionnaire (NEIVFQ)-Item 37	vfq_18	Neurophysiology-visual acuity questionnaire (NEIVFQ)-Item 21
vfq_21Neurophysiology-visual acuity questionnaire (NEIVFQ)-Item 24vfq_22Neurophysiology-visual acuity questionnaire (NEIVFQ)-Item 25vfq_23Neurophysiology-visual acuity questionnaire (NEIVFQ)-Item 26vfq_24Neurophysiology-visual acuity questionnaire (NEIVFQ)-Item 27vfq_25Neurophysiology-visual acuity questionnaire (NEIVFQ)-Item 28vfq_a1Neurophysiology-visual acuity questionnaire (NEIVFQ)-Item a1vfq_a2Neurophysiology-visual acuity questionnaire (NEIVFQ)-Item a2vfq_a3Neurophysiology-visual acuity questionnaire (NEIVFQ)-Item a3vfq_a4Neurophysiology-visual acuity questionnaire (NEIVFQ)-Item a4vfq_a5Neurophysiology-visual acuity questionnaire (NEIVFQ)-Item a6vfq_a6Neurophysiology-visual acuity questionnaire (NEIVFQ)-Item a6vfq_a7Neurophysiology-visual acuity questionnaire (NEIVFQ)-Item a6vfq_a8Neurophysiology-visual acuity questionnaire (NEIVFQ)-Item a7	vfq_19	
vfq_23Neurophysiology-visual acuity questionnaire (NEIVFQ)-Item 26vfq_24Neurophysiology-visual acuity questionnaire (NEIVFQ)-Item 27vfq_25Neurophysiology-visual acuity questionnaire (NEIVFQ)-Item 28vfq_a1Neurophysiology-visual acuity questionnaire (NEIVFQ)-Item a1vfq_a2Neurophysiology-visual acuity questionnaire (NEIVFQ)-Item a2vfq_a3Neurophysiology-visual acuity questionnaire (NEIVFQ)-Item a3vfq_a4Neurophysiology-visual acuity questionnaire (NEIVFQ)-Item a4vfq_a5Neurophysiology-visual acuity questionnaire (NEIVFQ)-Item a5vfq_a6Neurophysiology-visual acuity questionnaire (NEIVFQ)-Item a6vfq_a7Neurophysiology-visual acuity questionnaire (NEIVFQ)-Item a7vfq_a8Neurophysiology-visual acuity questionnaire (NEIVFQ)-Item a8	vfq_21	Neurophysiology-visual acuity questionnaire (NEIVFQ)-Item 24
vfq_24Neurophysiology-visual acuity questionnaire (NEIVFQ)-Item 27vfq_25Neurophysiology-visual acuity questionnaire (NEIVFQ)-Item 28vfq_a1Neurophysiology-visual acuity questionnaire (NEIVFQ)-Item a1vfq_a2Neurophysiology-visual acuity questionnaire (NEIVFQ)-Item a2vfq_a3Neurophysiology-visual acuity questionnaire (NEIVFQ)-Item a3vfq_a4Neurophysiology-visual acuity questionnaire (NEIVFQ)-Item a4vfq_a5Neurophysiology-visual acuity questionnaire (NEIVFQ)-Item a5vfq_a6Neurophysiology-visual acuity questionnaire (NEIVFQ)-Item a6vfq_a7Neurophysiology-visual acuity questionnaire (NEIVFQ)-Item a7vfq_a8Neurophysiology-visual acuity questionnaire (NEIVFQ)-Item a8		
vfq_25Neurophysiology-visual acuity questionnaire (NEIVFQ)-Item 28vfq_a1Neurophysiology-visual acuity questionnaire (NEIVFQ)-Item a1vfq_a2Neurophysiology-visual acuity questionnaire (NEIVFQ)-Item a2vfq_a3Neurophysiology-visual acuity questionnaire (NEIVFQ)-Item a3vfq_a4Neurophysiology-visual acuity questionnaire (NEIVFQ)-Item a4vfq_a5Neurophysiology-visual acuity questionnaire (NEIVFQ)-Item a5vfq_a6Neurophysiology-visual acuity questionnaire (NEIVFQ)-Item a6vfq_a7Neurophysiology-visual acuity questionnaire (NEIVFQ)-Item a7vfq_a8Neurophysiology-visual acuity questionnaire (NEIVFQ)-Item a8	vfq_24	Neurophysiology-visual acuity questionnaire (NEIVFQ)-Item 27
vfq_a2     Neurophysiology-visual acuity questionnaire (NEIVFQ)-Item a2       vfq_a3     Neurophysiology-visual acuity questionnaire (NEIVFQ)-Item a3       vfq_a4     Neurophysiology-visual acuity questionnaire (NEIVFQ)-Item a4       vfq_a5     Neurophysiology-visual acuity questionnaire (NEIVFQ)-Item a5       vfq_a6     Neurophysiology-visual acuity questionnaire (NEIVFQ)-Item a6       vfq_a7     Neurophysiology-visual acuity questionnaire (NEIVFQ)-Item a6       vfq_a8     Neurophysiology-visual acuity questionnaire (NEIVFQ)-Item a7	vfq_25	
vfq_a4Neurophysiology-visual acuity questionnaire (NEIVFQ)-Item a4vfq_a5Neurophysiology-visual acuity questionnaire (NEIVFQ)-Item a5vfq_a6Neurophysiology-visual acuity questionnaire (NEIVFQ)-Item a6vfq_a7Neurophysiology-visual acuity questionnaire (NEIVFQ)-Item a7vfq_a8Neurophysiology-visual acuity questionnaire (NEIVFQ)-Item a8	vfq_a2	Neurophysiology-visual acuity questionnaire (NEIVFQ)-Item a2
vfq_a5     Neurophysiology-visual acuity questionnaire (NEIVFQ)-Item a5       vfq_a6     Neurophysiology-visual acuity questionnaire (NEIVFQ)-Item a6       vfq_a7     Neurophysiology-visual acuity questionnaire (NEIVFQ)-Item a7       vfq_a8     Neurophysiology-visual acuity questionnaire (NEIVFQ)-Item a8	vfq_a3	
vfq_a6Neurophysiology-visual acuity questionnaire (NEIVFQ)-Item a6vfq_a7Neurophysiology-visual acuity questionnaire (NEIVFQ)-Item a7vfq_a8Neurophysiology-visual acuity questionnaire (NEIVFQ)-Item a8	vfq_a5	Neurophysiology-visual acuity questionnaire (NEIVFQ)-Item a5
vfq_a8 Neurophysiology-visual acuity questionnaire (NEIVFQ)-Item a8		
vrq_a9 Neurophysiology-visual acuity questionnaire (NEIVFQ)-item a9	vfq_a8	Neurophysiology-visual acuity questionnaire (NEIVFQ)-Item a8
	viq_a9	Neurophysiology-visual acuity questionnaire (NEIVFQ)-Item a9

Explanation

variable code
vfg a10
vfg a11a
vfg a11b
vfq_a12
vfq_a13
neivfq_fragebogen_zur_sehkraft_complete
vfqnos_neuroophthalmologische_ergnzung_timestamp
nos_01
nos_02
nos_03
nos_04
nos_05
nos_06
nos_07
nos_08
nos_09
nos_10
nos_a1
nos_a2
nos_a3
vfqnos_neuroophthalmologische_ergnzung_complete
dropout_reason
dropout_comments
drop_out_complete

Explanation
Neurophysiology-visual acuity questionnaire (NEIVFQ)-Item a10
Neurophysiology-visual acuity questionnaire (NEIVFQ)-Item a11a
Neurophysiology-visual acuity questionnaire (NEIVFQ)-Item a11b
Neurophysiology-visual acuity questionnaire (NEIVFQ)-Item a12
Neurophysiology-visual acuity questionnaire (NEIVFQ)-Item a13
Neurophysiology-visual acuity questionnaire (NEIVFQ)-Complete?
Neurophysiology-neuro-ophthalmologic addition (VFQNOS)-Survey timestamp
Neurophysiology-neuro-ophthalmologic addition (VFQNOS)-Item 1
Neurophysiology-neuro-ophthalmologic addition (VFQNOS)-Item 2
Neurophysiology-neuro-ophthalmologic addition (VFQNOS)-Item 3
Neurophysiology-neuro-ophthalmologic addition (VFQNOS)-Item 4
Neurophysiology-neuro-ophthalmologic addition (VFQNOS)-Item 5
Neurophysiology-neuro-ophthalmologic addition (VFQNOS)-Item 6
Neurophysiology-neuro-ophthalmologic addition (VFQNOS)-Item 7
Neurophysiology-neuro-ophthalmologic addition (VFQNOS)-Item 8
Neurophysiology-neuro-ophthalmologic addition (VFQNOS)-Item 9
Neurophysiology-neuro-ophthalmologic addition (VFQNOS)-Item 10
Neurophysiology-neuro-ophthalmologic addition (VFQNOS)-Item a1
Neurophysiology-neuro-ophthalmologic addition (VFQNOS)-Item a2
Neurophysiology-neuro-ophthalmologic addition (VFQNOS)-Item a3
Neurophysiology-neuro-ophthalmologic addition (VFQNOS)-Complete?
general patient characteristic-dropout-reason for dropout
general patient characteristic-dropout-comments
general patient characteristic-dropout-Complete?

#### Table S2. Demographic data, disease characteristics and autoantibody status

	general characteristics			educatio	n. job situation and d	substance use and abuse					
	number of patients (N)	mean sex; percentage female (%)	mean body height (cm)	mean body weight (kg)	handedness; percentage left-handed	ethnicity; non- caucasian (%)	mean maximal acquired education level (AU)	job situation; percentage employed (%)	official approved disability (%)	percentage smoking (%)	percentage of alcohol consumption (%)
anti-AQP4-IgG+ and anti-MOG-IgG+: double AQP4+MOG-IgG positive anti-AQP4-IgG+ and anti-MOG-IgG-: single AQP4-IgG positive anti-AQP4-IgG- and anti-MOG-IgG+: single MOG-IgG positive anti-AQP4-IgG- and anti-MOG-IgG-: no autoantibody	1 14 17 10	100 93 59 78	162 167 174 169	65 74 76 76	(%) 0 21 0 13	100 0 0 0	0 3 3 3	0 36 82 50	0 68 26 14	100 57 77 60	0 67 77 70
anti-AQP4-IgG+ anti-AQP4-IgG-	34 29	91 64	166 172	70 76	12 7	0 0	3 3	47 70	53 24	48 68	62 72
	percentage	percentage	autoantibodies at	first visit. baseline anti-MOG-laG	anti-MOG-loM	anti-MOG-IgA	autoantibodies anti-AQP4-IqG		autoantibodies a		
anti-AQP4-IgG+ and anti-MOG-IgG+: double AQP4+MOG-IgG positive anti-AQP4-IgG+ and anti-MOG-IgG-: single AQP4-IgG positive anti-AQP4-IgG- and anti-MOG-IgG+: single MOG-IgG positive anti-AQP4-IgG- and anti-MOG-IgG-: no autoantibody	nit-AQP4-igG positive (%) 100 100 0 0	anti-MOG-IgG positive (%) 100 0 100 0	titer (AU) 2.264 0.067 0 0	titer (AU) n.a. 0 0.111 0	titer (AU) 0 0.005 0	titer (AU) 0 0 0 0.005	titer (AU) 0 0.1 0 0	titer (AU) 0 0.096 0	titer (AU) 0.048 0 0	titer (AU) 0 0.032 0	
anti-AQP4-IgG+ anti-AQP4-IgG-	100 0	7 63	0.259 0	0 0.066	0 0.003	0 0.002	0.208 0	0 0.069	0.163 0	0 0.016	
		diagnosis systemic lupus erythematosus (SLE. N)	diagnosis myasthenia gravis (N)	s diagnosis Sjögren syndrome (N)	diagnosis of other immune disorder (N)	metabolio diagnosis diabetes (N)	diaagnosis	can diagnosis of a malignome (N)	probable paraneoplastic	other pre-exist diagnosis traumatic injury (N)	ing conditions diagnosis of any other disorder (N)
anti-AQP4-IgG+ and anti-MOG-IgG+: double AQP4+MOG-IgG positive anti-AQP4-IgG+ and anti-MOG-IgG-: single AQP4-IgG positive anti-AQP4-IgG- and anti-MOG-IgG+: single MOG-IgG positive anti-AQP4-IgG- and anti-MOG-IgG-: no autoantibody	0 2 1 0	0 2 0 0	0 2 0 0	0 1 0 0	0 1 0 1	0 1 0 1	0 4 4 3	0 0 0 2	0 0 0 0	0 1 2 2	1 6 8 6
anti-AQP4-IgG+ anti-AQP4-IgG-	4 1	5 0	2 0	2 0	3 1	1 1	7 8	0 3	0 0	1 4	16 14
anti-AQP4-IgG+ and anti-MOG-IgG+: double AQP4+MOG-IgG positive anti-AQP4-IgG+ and anti-MOG-IgG-: single AQP4-IgG positive anti-AQP4-IgG- and anti-MOG-IgG-: no autoantibody anti-AQP4-IgG- and anti-MOG-IgG-: no autoantibody			first visit date	start of current	mean age at therapy mean age at start of first therapy (years) 39 46 42 53 44	mean age at stop of current					
anti-AQP4-IgG-	42	47	49	44	44	45	rolance treatme	ant and suscess			
anti-AQP4-IgG+ and anti-MOG-IgG+: double AQP4+MOG-IgG positive anti-AQP4-IgG+ and anti-MOG-IgG-: single AQP4-IgG positive anti-AQP4-IgG- and anti-MOG-IgG+: single MOG-IgG positive anti-AQP4-IgG- and anti-MOG-IgG-: no autoantibody	mean relapse count (N) 3 2.57 2.88 2.70	information mean age at relapse 1 (years) 34 46 40 51	mean age at relapse 2 (years) 36 52 39 46	mean age at relapse 3 (years) 40 53 35 38	percentage treated with rituximab (%) 0 50 47 30	percentage treated with Azathioprin (%) 0 7 6 20	relapse treatme percentage treated with Mycophenolat- mofetil (%) 0 7 6 10	percentage of therapy	therapy	therapy	
anti-AQP4-IgG+ anti-AQP4-IgG-	2.71 2.76	42 43	44 42	43 37	56 38	15 14	3 7	53 69	38 48	38 24	
anti-AQP4-IgG+ and anti-MOG-IgG+: double AQP4+MOG-IgG positive anti-AQP4-IgG+ and anti-MOG-IgG-: single AQP4-IgG positive	Multiple Sclerosis Functional Composite (MSFC) 9 9	functiona The Short Form (36) Health Survey (SF-36) 97 98	I scores visual analog scale (VAS). general 3 41	visual analog scale (VAS) cognition 69 32		fatigue severity scale (FSS) 15 35	Cognitive	Beck Depression Inventory (BDI)	visual analog scale (VAS) fatigue 50 41		
anti-AQP4-IgG- and anti-MOG-IgG+: single MOG-IgG positive anti-AQP4-IgG- and anti-MOG-IgG-: no autoantibody	8 8	99 101	43 46	25 38		32 35	34 39	10 14	41 50		
anti-AQP4-lgG+ anti-AQP4-lgG-	8 8	98 99	39 46	32 32		35 35	37 37	9 12	37 47		
	McGill Pain Questionnaire (MPQ)	painDETECT questionnaire (PDQ)		visual analog scale (VAS) pain	National Eye Institute Visual	(NEI-VFQ) and					
anti-AQP4-IgG+ and anti-MOG-IgG+: double AQP4+MOG-IgG positive anti-AQP4-IgG+ and anti-MOG-IgG-: single AQP4-IgG positive anti-AQP4-IgG- and anti-MOG-IgG+: single MOG-IgG positive anti-AQP4-IgG- and anti-MOG-IgG-: no autoantibody	44 28 22 38	42 28 21 30	54 32 30 39	51 33 25 35	111 112 113 115	51 46 44 47	I				
anti-AQP4-IgG+ anti-AQP4-IgG-	31 29	28 26	35 36	35 32	108 114	47 45					